



#### OFFICE BEARERS

Patron: Dudley Dick
President: Michael Taylor
Treasurer: David Orr
Secretary: Liza Hammond

Committee Member: Darren Dowse, Jason Raft (to June 21), Paul Stone, Ben Whitten

Chief Executive Officer: Anthony Herbert
Director of Rugby: Steve Meehan
Junior Rugby Manager: Matthew Muller
Office Manager Colleen Murphy
Playing Staff: Open Grades

<u>First Grade</u>: Shane Arnold, Elia Tuquiri, Paul Brown, David Paice, John Richards (M), Brogan

Melit (M)

Second(Reserve) Grade: John Gabbett, Nigel Hogan, Scott Grinstead (M) Gerry Streek (M).

<u>Third Grade</u>: Corey Trudgen, Oliver McCall, Zac Guthrie (M). <u>Fourth Grade</u>: Chris Jenkins, Nick Scott, Michael Warman (M).

Fifth Grade: Zac Russell-Sharman, Brendan Hood, Marshall Tighe (M).

Sixth Grade: Dan Boddice, Nathan Shaw, Km Jones (M).

Women

Steven Meehan, Brent Mitchel, Kieran Johnston, Tasha Forsyth (M),

Colts

Colts 1: Sio Kite, Lewis Torkington, Mote Kite (M)

Colts 2: Vasco Goncalvas, Dave Valentine, Garry Baker (M)

Colts 3 Garry Rowe, Andrew Smith (M).

Club Doctors: Peter Stickler, Adam Tucker

Club Captain: Alex Notting

QRU Delegates: Michael Taylor, Darren Dowse.

Auditor: Holmes Stubbings Accountants

#### **Life Members**

R.J Willcocks 1933 decd 1965, J.A. Bell 1935 decd, R.S. Stephenson 1933 decd, Dr. K.B. Fraser later Sir Kenneth Fraser 1935, decd 1968, J.O. East 1937 decd, H.C. Lavery 1937 decd, A. Long 1939 decd, L.S. (Wally) Lewis 1940 decd, Dr. B. Mc. Beithdecd, J.W. McMaster DFC decd, J.L. Williams decd, Humphry Beredecd 1965, J.A. McIntyre 1947 decd, C.I.R Kaus 1950 decd 2011, R.A. Nicol decd, Dr. B.W. Biggs decd, T. Simson decd, K. Percy decd 2004, M.R. Williams decd, G.C. Jones 1961 decd 2005, G.R. Horsley 1965, W.H. Boyd 1967 decd, H.F. Edwards 1968 decd, I.R. Colquhoun 1970 decd 2012, D. Lacey-Jones 1973 decd, R.J. Park 1976 decd 2003, A.H. Flynn 1976decd, R.S. Roberts 1977 decd, D.J.A. Clark 1980, R.J. Thomson 1980, L.S. Dodwell 1981 decd, B. B. Loel 1981, N.A. Burrows 1982 decd, R. W. Bligh 1987 decd, G. W. Bickerstaff 1993 decd, C.R.(Rob) Melloy 1993, R.P.D Torkington 1994, P Reid 1994, Paul Treacy 1995 decd, P McGahan 1996, A.R. Taylor 1997, R Barden 1997, T Stanley 1998, M Arnold 1999, J Shallcross 2000, S.J. Meehan 2002, M Taylor 2002, G.D. Rylance 2003, W.H. James 2004, B Whip 2004 decd, L.J. Graham 2005, D.J.R. Park 2005, M.J. Arnold 2005, M.Thies 2006, T. Jesser 2006, E.A.Kann 2006, S Burton 2006, D.J. Boucher 2007, J Stubbings 2007, A Herbert 2008, L.G. Jones 2009, P McWhirter 2009, T.J. Donovan 2010, A Pope 2010 J Anderson 2011, C White 2011, M Crank 2012, A Herbert 2013, M Southwood 2013, M Silec 2017, B Sully 2017, A Mee 2018, P Garbett 2018.

# CLUB CHAMPIONSHIP Doughty Shield Results

Easts	374
Brothers	372
GPS	363
University of Queensland	363
Wests	358
Souths	298
Bond University	265
Sunnybank	139
Norths	105

#### PAST GRAMMAR & GPS GRAND FINAL APPEARANCES

1891	Past Grammar v Arafomas Lost 5-8	1948	GPS v University Lost 18-21
1892	Past Grammar v Athenians Won 15-5	1951	GPS v Brothers Lost 6-17
1893	Past Grammar v Boomerangs Lost 0-10	1954	GPS v University Lost 3-19
1894	Past Grammar v Boomerangs Lost 0-6	1956	GPS v University Lost 6-19
1898	Past Grammar v City Won 11-3	1961	GPS v University Won 19-11
1899	Past Grammar v City Won 26-0	1965	GPS v University Lost 15-17
1900	Past Grammar v City Lost 3-16	1967	GPS v University Lost 15-17
1905	Past Grammar v North Brisbane Lost 0-8	1970	GPS v University Lost 6-24
1913	Past Grammar v Brothers Lost 0-12	1972	GPS v University Won 23-18
1914	Past Grammar v Brothers Won 11-8	1973	GPS v Brothers Lost 10-20
1928	Past Grammar v YMCA Lost 11-18	1974	GPS v Brothers Lost 19-27
1931	GPS v University Lost 15-16	1975	GPS v Brothers Lost 6-23
1934	GPS v University Lost 18-20	1976	GPS v Teachers Lost 4-16
1940	GPS v Eagle Junction Lost 3-6	1996	GPS v Souths Won 12-6
1942	GPS v Eagle Junction Won 11-9	2013	GPS v Easts Lost 22-27
1943	GPS v University Won 10-8	2017	GPS v University Lost 14-23
1944	GPS v YMCA Lost 3-8	2018	GPS v University Won 23-16
1946	GPS v Brothers Lost 6-11	2021	GPS v University Lost 12-29

### **GPS Rugby Brief History**

GPS Rugby is the successor in name to GPS Old Boys Rugby Club and to the Past Grammar School Football Club and it is the oldest surviving Rugby Club in Queensland and one of the oldest Rugby Clubs in Australia. The Club was officially formed in 1887 and consisted of a combination of both past and present Brisbane Grammar School players although a number of them represented Queensland as Past Grammar players in 1885 and 1886.

In 1889 the Past Grammar School Football Club was established as a separate identity distinct from the old side with its mix of past and present players. The Club was formalised at a meeting held on the 5<sup>th</sup> March 1891 and Mr. R.H. Roe, the Headmaster of Brisbane Grammar School was elected as President. Sir Charles Lilley and Sir Samuel Griffith, among others, were elected as Vice Presidents. It was decided that the Club colours would be red and white. Rugby was not played in Queensland from 1916 until reintroduced in 1928 when, under a new name, the BGS Old Boys' Rugby Union Football Club again took its place in the Brisbane competition.

In 1930 the constitution of the Club was changed to allow past students from the other GPS schools to become members and although the name was retained that year it was later changed to GPS Old Boys' Rugby Club and it played in green and blue colours for the first time in the 1931 season. Later the constitution was again changed and membership of the club made unrestricted.

Fifty of the Club's members have played for Australia and over 200 have played for Queensland. Seven have captained Australian senior teams, two the Australian sevens team and one has represented and captained England and another Scotland.

Ashgrove GPS Junior Rugby Club was formed from the Ashgrove Emus Club in 1984 when it affiliated with GPS Old Boys after that club moved from Finsbury Park to Ashgrove Sports Ground. It quickly grew to be the largest Junior Club in Brisbane winning the QJRU President's trophy for the most successful club on a number of occasions.

In 2014 GPS Old Boys Rugby Club amalgamated with Ashgrove GPS Junior Rugby Club to form GPS Rugby Club making it the largest club in Australia with almost 1500 players. In 2018 the Amalgamated club won its first premiership and in 2019 won the Australian Club Championship.

**GPS Club Presidents** 

R.H.Roe 1891-1909 F.S.N. Bousfield 1910-

R.S. Stephenson 1929 B.G. Lawrence 1930 Dr K.B. Fraser 1931

R.S. Stephenson 1932 Dr Sir Kenneth B. Fraser

1933-1937 C.K. Lea 1938 - 1939

RE Nixon-Smith 1940 Unknown 1941-1942

Dr K.B. Fraser 1943

C.K.Lea 1944-1946 A. Falk 1947

W. Scott 1948

C. McCarthy 1949 R.A. Nicol 1950-55

W.H. Boyd 1956-1970

A.H. Flynn 1970-72

D. Lacy-Jones 1973-78 R.W. Bligh 1979-81

R.S. Roberts 1982-83

L.G. Jones 1984-86

A.R. Taylor 1987-89 R.J. Thomson 1990-98

P.J.McGahan 1999-2002

P.L. Reid 2003-5

P.T. Garbett 2006-7

D.J.R. Park 2008-12/15

A.G. Herbert 2013 P McWhirter 2014

J.A. Richards 2016-2017

M.A. Taylor 2018-21

#### **Australian** Representatives

A.C.Corfe 1899 C.S.Graham 1899

R.H. McCowan 1899

A.H. Henry 1899 S.B. Bolan 1899

A.M. Oxlade 1904/5/7

C.E. Parkinson 1907

F.V.R. Timbury 1910

A.W. Kent 1912 T. Lawton snr

1920/27/29/30/32

J.B.T. Donely1933/34

G.S. Sturtridge 1933

L.S. Lewis

1931/34/36/39/39

W.D. Douglas 1937

W.P.J. Ide 1938/39

B.D. Oxlade 1937/38/39

W.J.McLean 1939/46/47 J.R. McLean 1946

E.G. Broad 1947-49

K.C. Winning 1947-48/51

A. Ware 1949

D.I.McMillan 1950

P.D. Thompson 1950

C.J. Primmer 1951

R. Colbert 1952/53/55

G.G.Jones 1952-56

J.N. Greene 1953

G.R. Horsley 1953-54 I.P Colquhoun 1954

B.A.Wright 1955

A.F.M. Boyd 1958

O. F. Edwards 1961

P.D. Perrin 1962

D.J.A. Clark 1962

D.S.Rathie 1971/72

C.M. Carberry 1981/82 D.W. Hillhouse 1975-

76/83

G. G. Shambrook 1976

T Coker 1984

D. Codey 1984-86

A.G.Herbert 1987/89-93 R. Constable 1993-94

D.J.Herbert 1994-2003

B. Tune 1996-2002

M.J. Cockbain 1997-2003

D. Heenan 2003- 06

P. Hynes 2008-10

R. Samo 2011-12

A.Fainga'a 2011-12

S.Fainga'a 2011-14

N. Frisby 2016

E.Nabuli 2017

#### Australia U20

J. Tuttle 2015- 16

C.. Magnay 2015 - 16

D.Paia'aua 2015

T. Kibble 2018-9

#### Australia Women

K. Hunt 2015

L. Dyer 2015

A Hewett 2017 - 18

Queensland

F. Wood 1884

P. Real 1885/89

F. O'Rourke 1886/7/92/3

J. Blanchard 1886/7

C.S. Graham 1888/93/95/99

H.P.Abbott 1889/90

G. Hensler

1889/90/1/2/3/4

F.A.J. Isles 1890

F. Lyons 1892/3

J.J. Oshea 1891/2/3/4/5/6

W.H. Scarr 1891/6/7/8

A.D. Graham 1891/2/3

C. O'Rourke 1892/3

H.W. Luya 1892/3/4

T.L. Jones 1893

W.Woods 1893/4 S. Robertson 1893

T. Skinner 1893

1900

P.P. Fewings 1893/4/5

1896/1900

J. Higginson 1896/7

A.P. Callan 1898

L.E. Oxenham 1898

W.J. Bennett 1899-1901

A.M Oxlade 1902-

C.E. Parkinson

1905/6/7/8

E.L. Buchanan 1907

F.J. Cleeve 1907

J. Shea 1907

W.S. Dixon 1908/11

G. Page 1909/10

J. Fitzharding 1911

A. Kent 1911

R.G. Scott 1911

R.J. Willcocks 1911/12/13

F.C.G. Rigby 1912

H. Perkins 1914

L.G. Wilson 1914

P. Williams 1919

R. McCallister1928

H.J. St. John 1928/9

G.M. Ward 1929

T. Lawton 1919/29/30/32

J.O. East 1931/33/34

F.M. Nicholson

L.S. Lewis 1932-40

J.B.T.Doneley

L.J. East 1933

R.H. McCowan 1893-

H.H. Bullmore 1894

D.J. Nelson 1895/6/99

H. Nelson1896/99 W.O. Hodgkinson

S.B. Boland 1898-1903

A.C. Corfe 1898/9

H.A. Carricks 1898

E.G. Kent 1899

R. Kennedy 1899

A.R. Henry 1899-1901

1907/1912

D.M. Corrie 1907/8

L.G. Brown 1908/9

C. W. Roe 1909

F.V.R. Timbury 1909/10

D. Gunn 1910

H.L. Kent 1911/12/13

J. Newell1912/13

R. Chambers 1914

V.S. Cooper 1914

M. Culverhouse 1928

H.J.R. Powell 1928/30 R. Risson 1928/30

G.G. Steindl 1928

W.A. Thomson 1928

1931/33/35/36

J. Williams 1932

R. Gregory 1932

1932/34/35

J. Callaghan 1933

M.D. Cullen 1933

C.H. Smith 1933

M. Muller 1934 P.L. Dixon 1934/35/36

K.S.Hayes 1934

B.D. Oxlade 1936/7/8/9

W.N. Douglas 1937

R.H. Bentley 1937

C.R. Hockings 1937 W.J. Ide 1938/39

G.A.Denman 1938

S.C. Jones 1938

W.M. McLean 1939/40/41/46/47/52

D.L. Boyd 1940 J.H. Irwin 1941/47

A. Ware 1945/6/7/8/9

R. Fay 1945 T.J. Ryan 1945/6/8/9

K.C.Winning 1945-47/50-

J.L. Kirk 1946/47

J.R. McLean 1941/46/47

R.W. Proctor 1946/8 E.G. Broad DFC 1947/8/9

P.D.Thompson 1948/9/50 D.I. McMillan 1949/50/1/2

I. Nicol 1950

A. Dalzell 1950 R. Colbert 1950/51

P. Robinson 1950/51/55 G.G. Jones

1951/2/3/4/5/6

J. Raff 1951 G. Marles 1951/52

B. Menkens 1952

B.R. Mills 1952/3 G.R. Horsley 1952/3/4/5

R. Freudenberg 1953 J.N. Greene 1953

B.A. Wright 1954-56/59-

G. Newton 1955

F.M. Thompson 1955/56 K.G.T. Waller 1955/6/7

R.M. Shaw 1956/57 K.Brasch 1956/57

J. Paskins 1956/57 J. R. Harris 1957

R. Swan 1957/58 J. Gilbert 1957

R.B. Smith 1958 A.F. Mc Boyd 1958/9/60

B.W. Boyd 1959 D.D.Rylance 1960

T. Carew

1960/1/2/3/4/5/6 J. Carson 1961 O.F.Edwards 1961/2/3/67

D.J.A. Clark 1961-64/66-

69/71 G.D. Hughes 1961 P.Perrin 1961/2

B. Egan 1962

#### Queensland Reps. Continued

W.H. Gunn 1963-64 J.A. Dalgleish 1960/63/65

R.J. Duff 1963

G.G. Golding 1963-64

D.A. Latter 1964-65

G.G. Whittle 1964

D.A. Taylor 1964

W. Reilly 1964 B.J. Munro 1964

E.A. Kann 1966-68

M.L.Nutt 1967

A. White 1969

P.J. McBaron 1970

L.J. Graham 1970-74

I.D. Clark 1971-74/80

D.S. Rathie

1971-2/77

D.W. Withers 1971-73

M. Jack 1972-73

C.K. Smith 1972

P. Bissett 1973

G.G. Shambrook 1974-77

D.W. Hillhouse 1975-

78/83

G.J. Brand 1975-80

J. Johanssen 1975

D. Regeling 1975/6/7/8

R. Hayes 1977

A. Austin 1981

C. Carberry 1981

M.J. Arnold 1982 M. Phillips 1983/85

A. Dick 1984

D. Codey 1983-87

A.G. Herbert 1986-94

D.A. Phillips 1986-87

D. Reidy 1987

I. Siganiyavi 1989-90

D.J. Herbert 1993-2003

M. Murray 1993-2000

M. Ware 1994

R. Constable 1994-96

J. Reilly 1994-95

B. Tune 1995-2003,

2005-2007

C. Knapp 1995-98

M.J.Cockbain 1995-2003

M. Flanagan 1996

A. Coombe 1996

T. McVerry 2000-07

D. Heenan 2000-05

A. Mathison

2001/2/3/4/5/6

P. Warwick 2001-02

B.Wakely 2002-03

M.Tabrett 2002-03 A. Farley 2002

G. Ingram 2003

TP Atkinson 2003-06

J.Pelesasa 2004-05

A. Scott 2004

B. James 2005

W. Genia 2006-07

G. Warren 2006-07

P. Hynes 2008-11

R. Davies 2009

L Tomiki 2010-11

R. Samo 2011-13

A.Fainga'a 2011-16

S.Fainga'a 2011-16

B.Coridas 2011

N. Frisby 2012-17 S.Maloula 2012

S. Johnson 2014-15

S.Kerevi 2014-15

C.Kuridrani 2014-17

M. Kotze 2015

S. Talakai 2015 C. Magnay 2015-7

D. Paia'aua 2015

J. Tuttle 2016-18

E.Nabuli 2017

J.P. Smith 2018-19

R. Smith 2018-19

B. Hegarty 2019-21 J Straker 2020-21

J Felemi 2020

T Tualima 2020-21

### Women's Queensland

W Coe 2000

K. Hunt 2015

A Hewett 2017-19

T. Vaoga 2019

A Samoa 2021

#### 500 Club Games

R.J. Thomson (723)

#### 200 First Grade Games

D.J.A. Clark 1966

E.A. Kann 1970

I.D. Clark 1975 R.J. Thomson 1975

### R. Nerichow 1977

200 Club Games I.R. Colquhoun

D.J.R. Park

R.H. Mortimer

T. Jesser

D. Stevenson

J. Garde

L.G. Jones

R.S. Roberts

L.J. Graham

K. Bolton

P. Biddulph 2005

A. Porteous 2009

T. Bennet 2010

D. Slade 2012 T. Sheppard 2012

L. Ferguson 2013

M. Donaldson 2013

C. King 2013

M.Blinkhoff 2014

N. Dangerfield 2015

B.Roberts 2015

D Gorman 2017

S Tewson 2017

D Jordan 2017 B Frostick 2018

### 100 First Grade Games

T. Carew 1964

O.F. Edwards 1966

J.A. Dalgleish 1967

D.A. Latter 1969

P.J.McBaron 1973

L.J.Graham 1957

G.J. Brand 1979

A. Austin 1982

K. Bolton 1985 D. Phillips 1989

L. Tuqiri 1989

J. Taylor 1992

M. Jensen 1993

A.G. Herbert 1994

J. Reilly 1996

J. Moss 2001

T. Heenan 2006 T.P Atkinson 2007

C. Wright 2007 B.J. Sexton 2008 D. Slade 2009

S. Miller 2009

G. Ingram 2009

B. Roberts 2010

L Ferguson 2013

J Ellis 2014

D Gorman 2016 M Richards 2020

#### **GPS Club Captains**

R.J. Duff 1964

G.G. Whittle 1965-66

D.J.A. Clark 1967-69

E.A. Kann 1970-73

L.J. Graham 1974-75

R.J. Thomson 1976

G.G.Shambrook 1977

D. Burrows 1978

R. Nerichow 1979-80

B. Barnhill 1981

M. Oberhardt 1982 R.J. Thomson 1983

M. Phillips 1984

K. Bolton 1985-86 D. Phillips 1987

M. Frisby 1988

L. DiClemente 1989

A.G. Herbert 1990-92 G. Harris 1993-94

J. Reilly 1995-96

M. Murray 1997-98 T Forno 1999

J. Steel 2000 P. Farmer 2001

A. Smith 2002

J. Moss 2003 C. Wright 2004-05

T. Heenan 2006

S. Arnold 2007-8

B. Frostick 2008-9 L. Ferguson, M.

Donaldson, J. Jefferis

2010 J. Kite 2011

J. Thomson 2012

B. Roberts 2013-14 M. Blinkhoff 2015

A. Notting 2021

Tim Richards2016 Tom Christie 2017-18 N. Richards 2019-20

### 2021 Players selected in Provincial or National Teams

Jethro Felemi (Tonga & Reds), Maile Nguamo (Tonga).

Hilisha Samoa (Reds Women),

Tuaina Tualima (Reds),
Teti Tela (Fiji)
Emosi Tuquri (Rebels),
James Tuttle (Rebels).

### **GPS Trophies 2021**

Trophy Awarded To
John Harris Memorial John Richard

Walter H Boyd Memorial -Best Senior Club Man David Burrows Memorial Shield - Best Colt Club Man

Robert Burrows Memorial - Best & Fairest Colt

Outstanding Achievement in Coaching

**Spirit Of Club Rugby** 

Golden Gallopers - Junior Coach of the Year

Bevan Whip Memorial-Junior Club Person of the Year Nathan Lang Memorial -Spirit of Junior Rugby Humphrey Bere Memorial - Club Captains Trophy

**Top Try Scorer** 

100 Points for the Season

John Richards
Kieren Johnston
Tom Cox
Sebastian Ward
Sio Kite
Troy Simkin
David Warren

Nick Styman Mikey Austin Alex Notting Harry Barker

Cullen Cooper-Jones

# GPS Team Trophies 2021 (Player's Player)

First Grade Matt Gicquel Second Grade Doug Rayment Third Grade Sean Trudgen Jack Cuneo Fourth Grade Fifth Grade Samuel Laffer Sixth Grade Jono Ellis Women Elli Mackay Colts 1 Sebastian Ward Colts 2 Ben Bannister

Colts 3 Charlie Kittel and William Waugh

### Old Boys (Colts) Scholarships 2021

Floyd Aubrey Apprentice plumber – Beavis & Bartels
Nick Baker Apprentice builder – Churpat Construction

Harry Barker Bachelor of Architecture

Benedict Byrne Bachelor of International Business QUT

Benjamin Geraghty Bachelor of Physiotherapy

Lachlan Howse Bachelor of Construction Management (Honours)

Tevita Kaituu Bachelor of Pharmacy Campbell Mollor Apprentice Builder

#### **First XV Partners**

The GPS Rugby community acknowledges the contribution of the following companies which allows the Club to attract players of quality who will stay and grow with the Club whilst developing and maturing into representative players.



### **President's Report**

It is a pleasure to present my 2021 Year Annual Report for GPS Rugby Union Club Inc.

I'd like to thank you all for your contribution to this year's success which at times had its disruptions caused by Covid but certainly not as difficult as 2020. Notwithstanding challenges the Club pulled together and managed to undertake a season both for Juniors and Seniors. I thank all those who assisted in making this happen.

#### Rugby

We fielded 10 **senior** teams, participated in 6 semi-finals, 4 grand finals and winning Colts 1 and 4th Grade. Our Women's team were Minor Premiers and no doubt not far away from a Grand Final win. A special thanks to Stephen Meehan who came on as our Director of Rugby for 2021. We certainly saw the contribution that he made to all levels of coach across the Club and look forward to further improvement here in 2022. To our Senior Coaches and Managers – thanks for an outstanding year.

The Club can certainly build on this going into 2022. We finished equal 3rd in the Doughty Shield for overall club performance up from 5<sup>th</sup> in 2020. We last won the shield in 2008 and certainly a Club goal for us to achieve in coming years.

**Our juniors** fielded some 58 teams in 2021 with some 1010 players. We were Finalists: U13 Blue, U13 Green, U14 Blue, U14 Green, U15 Blue, and U16 Blue and Grand Finals: U16 Blue (Runners Up)

It was great to see our All Abilities and Girls Touch programs back up and running after a year off due to COVID-19 in 2020. These programs continue to grow year on year and are important part of our Juniors. We are pleased to now have a Junior Girls 7's program, where we had two teams (U14's and U16's) while our U12 players joined the Albany Creek Brumbies. Looking forward to the GPS Girls program continuing to grow and develop. Our Friday night Pony Club program almost doubled in size to over 80 players, which will be great for our under 6's moving forward.

The club after our first year's success in Colts will be continuing with "The GPS Rugby Scholarship" for 2022. The scholarship is designed to support outstanding new and continuing players 18 to 20 who have demonstrated exceptional ability in rugby to combine a tertiary/trade education with high performance sport. There will be up to five Scholarships of \$4,000 p.a. awarded based on the yearly available funding.

I'd like to thank all coaching Staff in seniors and juniors for all the hard work to make the season an enjoyable one for all. It is important that we as a club deliver a consistent and well planned out program of skills development and enjoyment.

#### Sponsorship.

A Club our size would not operate without the generous support of our sponsors. A special thanks goes out to our Sponsors for 2021, particularly to **Ken Baker** and **Height for Hire** for being our principle sponsor for 2021.

Also, our Major Sponsors for 2021 – McDonald's Newmarket, Midas Ashgrove, Meat at Billy's, XXXX, New Balance and Witches Falls Winery. Thanks also to our First XV, junior and other sponsors mentioned in this report.

#### **Finances**

The club continues to be run in a fiscally responsible manner and from the Treasurer's report we remain in a sound financial position.

The Net Profit was certainly assisted by:

- A strong on field performance reflected in Canteen and Merchandise;
- The bequest to the club of \$100,000 from the late Bob Armstrong; and
- \$240,000 Grant from the State Government to undertake the preliminary of the Club Redevelopment. It should be noted that some \$2,160,000 will flow through the Profit and Loss from State Government in undertaking our Club Redevelopment.

#### Volunteers

A club of our size relies heavily on the volunteers which makes it the successful community club that it is. A very special thanks to those who gave up their time this year. The support from volunteers with coaching, managing, assisting with ground set up, working behind the canteen or bar, and assisting with functions and events has contributed to a successful season.

#### Staff

The Club's employees put in a tremendous amount of time and effort during the Rugby season. A very special thanks to Anthony Herbert our CEO who puts in an enormous amount of time and effort to see the club excel and continues to improve the experience at the club. Matt Muller – operations manager, and Colleen Murphy – Office Manager all of whom have put in a massive effort in 2021.

#### **Facilities**

I am pleased to confirm that Clubhouse Redevelopment will be underway in the 2022 season covering the following scope of works:

- 2 new Female Change Rooms dedicated to women players and meeting ARU standards
- Replacement Gym for strength and conditioning training
- First Aid/Medical Room
- Referees Dressing Room
- Replacement merchandise store and administration offices
- Significant refurbishment of the community hall and public space around the existing main building.

We were successful in securing the lease on the old Ashgrove Bowls Club and will reside there while building works take place at the club.

A reminder that the Club has a foundation established which now enables tax deductible donations to be made. All funds are used to fund facility improvements. Below is the link to the foundation page.

https://asf.org.au/projects/gps-rugby-club/

#### **Supporters**

To our members, you are regarded the best in the Brisbane Club Rugby scene. This is acknowledged by other clubs when we travel to play away, and our home game set up is the envy of all. The final series again saw large numbers of supporters travel to Suncorp Stadium to support our teams. Clubs enjoy travelling to Ashgrove and do comment on the standard of home game that we put on. Thank you all for your support, enjoy the off season and we hope to see you all for the commencement of 2022.

#### Community

The club has a history of contributing back to the community. In 2021 we continued through our Charity Day to raise funds for Ronald McDonald house who help families of hospitalised children.

#### **Events and Functions**

The club held numerous and well attended functions during the year. We were able to hold our pre-test lunch and Ladies day back-to-back this year on the fields and under the Marquee which was a great success. We hosted the Annual Golf Day at Keperra Country Club which was a great success and will have a Picnic Race Day on the 30<sup>th</sup> October to finish off the year.

#### Committee

In concluding I would like to thank our 2021 Committee Liza Hammond – Club Secretary, David Orr – Club Treasurer, Darren Dowse, Paul Stone, Ben Whitten, and Jason Raft. A special thanks to the ongoing support of Rob Melloy.

It is a pleasure to serve this great club and we look forward to seeing you all for 2022.

A very special thanks to my wife Kelly!

Michael Taylor President

### **Rugby Report**

GPS fielded 6 Opens teams, 1 Women's team and 3 Colts teams in 2021. We had a mixture of coaches who continued from the 2020 season and several coaches gratifyingly returned to GPS in 2021. The same could be said for team managers, some continuing and others returning having managed before or who had transitioned from playing. Before the players arrived, the coaches sat together and listened to our Premier Grade coaches, Shane Arnold and Elia Tuqiri share their playing strategy and principles with the coaches. We developed a theme, "Speed and Skill before Structure" allowing players to develop their rugby playing skills first rather than how they fit into a system-based game. This reflects the very essence of the Gallopers.

Once preseason began it was evident the coaches had taken on this approach and the amount of ball in play time at training was far higher than had been witnessed in the past and the overall alignment of the club was very strong. The players may not have always enjoyed it, but the work Kieran Maguire and his team of Strength and Conditioning Coaches did here was incredibly valuable. There was also a period of adaptation from the coaches, they had been provided with a theme, principle and style, now that had to transfer that onto the field. They did so particularly well and whilst at times it was tempting to revert to system-based training it was very pleasing to see them try and push through this new approach. The players responded well to the change, numbers consistently attending training were high and enthusiastic.

When they trials began you could see the benefits of the change in approach and all teams performed well through this period, we looked fitter and more confident and performed well. An air of confidence was developing, particularly within the Colts and this convinced our coaching team to raise the expectations and challenge all who were involved. With the trials behind us and a selection policy reintroduced we felt we had a better chance of performing well across the club and over the season this proved to be correct. Our Premier Grade, 3<sup>rd</sup> Grade, 4<sup>th</sup> Grade, Women's Premier Grade and Colts 1 teams all made the finals (arguably we should have had Reserve Grade in as well). To further demonstrate our improvement as a club our Premier Grade, 4<sup>th</sup> Grade, Women's Premier Grade and Colts 1 all played the Grand Final with our 4<sup>th</sup> Grade and Colts 1 winning their flags. Congratulations to coaches Chris Jenkins and Nick Scott, team manager Michael Warman and the payers of 4<sup>th</sup> Grade and to coaches Sio Kite and Lewis Torkington, team manager Mutch Kite and the Colts 1 members. The Women's team members and the club are very grateful to team manager Tasha Slade and coaches Kieran Johnson and Brent Ranger-Mitchell who came forward in the middle of the season and help them reach the Grand Final. From a club championship perspective, the improvement is even more dramatic when you consider that in 2020 club champions scored 247 points and we finished 5<sup>th</sup> with 170. In 2021 first finished on 374 points and we moved to 3<sup>rd</sup> on 363. We closed the gap significantly and we now can confidently share the goal of securing the Dougherty Shield in 2022.

2021 provided a great opportunity for junior rugby to start again after the disappointing season of 2020. We are so fortunate to have so many knowledgeable and experienced people coaching and managing our teams that we must tap into this valuable resource more frequently. We can learn so much from one another that we should be the envy of all clubs in Brisbane (at least). We do have an age-based program available, and we will be encouraging greater use of this valuable tool in the future. It was pleasing to witness junior teams follow the "Speed and Skill before Structure" model along with a play and learn approach. Whilst it does take time for the players to learn through this method, once they reach a certain point of understanding, they take off at a far greater rate than traditional coaching methods. This demonstrates why we are here, it for the players, the boys and girls and it is our responsibility to provide them the best experience we can. It IS about them.

Of course, it is not possible to have such an amazing club without the efforts of all the volunteers, coaches and managers looking after the teams and the individuals. So, whatever your role or whatever assistance you provide, it is very much appreciated by one and all. The support people show one another has always been a feature of an enjoyable and successful club and is reflected in the atmosphere of a Friday night, which is brilliant and long may it continue. The governance of GPS Rugby Club is in good hands, our President Michael Taylor quietly oversees the development of the club in many ways and supported by a committee willing to devote the hours required and assist wherever possible. The administrative staff are far more than that, General Manager Anthony Herbert, Junior Coordinator Matt Muller and Office/Finance Manager Colleen Murphy turn their attention to all matters that require attending to and do a great job of it.

Finally, it is time to mention a member of this club who works tirelessly throughout the season, Bridget Meka. People with her energy and commitment are hard to find and all the members of the club who are involved with Bridget truly appreciate her efforts. The club which we all enjoy could not be this way without their significant efforts.

Steven Meehan Director of Rugby

### **Junior Rugby Report**

In 2021, GPS had 1008 junior rugby participants spanning across 58 teams and various junior programs in 2021. The junior club is continuing its growth in our existing programs as well as implementing new programs such as our Girls 7's.

#### Junior Touch and XV's

Another fantastic year on and off the field for the Junior Touch and XV teams. All players and coaches are a credit to themselves and the club in how they represented GPS Rugby Club. Thanks to all coaches, managers and supporters for your help throughout the season volunteering your time to make the year run as smoothly as possible and yet another great season at GPS Rugby Club.

Well done to the following junior teams that made the finals!

Finalists: U13 Blue, U13 Green, U14 Blue, U14 Green, U15 Blue and U16 Blue

Grand Finals: U16 Blue (Runners Up)

Congratulations to this year's Junior representative players!

U12 BJRU: Aydin Gribble, Jeremiah Kite

**U13 BJRU:** Visiseo Kite (Brisbane Merit), Matthew Pegg (Brisbane Merit), Patrick Travers.

**U14 BJRU:** Joshua Deal (Brisbane Merit), Harvey Brand (Brisbane Merit), Xavier Tabuteau (Brisbane Merit), Joseph Cervetto, Nate Roberts

U15 School State Championship: Elliot Aldridge - Met North, Bailey Caplick - Met North, Vincent Kite - Met East

U16 Queensland Squad: Patrick Tierney, Harry Gould

#### **Pony Club Program**

Our Pony Club program (for U5's) almost doubled in participants this year. It's fantastic to see so many young boys and girls getting into the game at a young age, and we hope to see them progress further through the junior club in the coming years. Thanks to coach Emily Hall and her support staff for running fantastic sessions every Friday night!

#### **Girls Program**

We are pleased to now have a Junior Girls 7's program, where we had two teams (U14's and U16's) while our U12 players joined the Albany Creek Brumbies in a Barbarians. It was fantastic to see all the young players turn up every week keen to learn and get better. Looking forward to GPS Girls program continuing to grow and develop.

Our Girls Touch program ran during Terms 2 and 3 after having 2020 off due to COVID-19. This program had fantastic numbers and will only get bigger and better. A huge thank you to dads Zane Hilton and Ben McGahon for helping coordinate the program this year, they were a massive help.

#### All Abilities Program

After having 2020 off due to COVID, the GPS All Abilities program resumed with a bang this year. Coordinators Sarah Meka and Holly Mead continue to grow and improve this program that caters for children with a range of learning, social and sensory needs. It focuses on providing positive social interactions for these children as well as building motor strength, coordination, ball handling and language skills in a supportive team environment, whilst also providing them with a connection to GPS and the wider community. Thanks to Sarah, Holly and all the support staff and players for your commitment to this program. Looking forward to seeing this fantastic program continue to grow!

I am looking forward to seeing you all back at the club next year to build off a successful 2021 season!

#### **Matt Muller**

**Junior Rugby and Operations Coordinator** 

### First (Premier) Grade

Coaches: Shane Arnold, Elia Tuquri, Paul Brown (Backs) David Paice (Forwards) Trainers: Kieran Maguire, Tim Richards, Nick Churvan. Physiotherapy: Andrew Vetter. Managers: John Richards and Brogan Melit.

The GPS Rugby Club Premier Grade Team finished second in the minor premiership for season 2021 and runners up at the end of the finals series, losing the grand final to University of Queensland 29 points to 12. The team lost only one game in the regular season, to the eventual winners, but in winning the round 2 clash against University secured both the Welsby Cup and the Bunter Bowl (second season in a row) for the club.

The Covid-19 pandemic robbed the competition of its last two rounds, and one semi-final, but no one would argue that the best two teams for the year contested the grand final. Despite the agony of losing the grand final the team can be very happy with their 2021 performance. Former coaches Shane Arnold and Elia Tuqiri came into the club after a long time away, and the team finished ahead of seasons 2019 and 2020 where they were defeated in the semi-finals.

The season also saw the emergence of considerable talent form the Colts team, which will assist the side as season 2022 approaches. Floyd Aubrey debuted for the team against Bond University and Bas Ward and Cullin Cooper-Jones were valuable substitutes throughout the year. Cullin has the distinction of playing in 2 grand finals on Suncorp Stadium in one day and is a young player brimming with talent.

The season highlights were the second-round clash against University of Queensland and the semi-final victory over Wests after the final whistle in a home semi-final for the ages. While the team would have benefitted from a major semifinal hit out all teams battled with the conditions the health pandemic brought and ultimately, they came up short when it mattered.

Congratulations on international representative honours to Jethro Felemi (Tonga), A J Alatimu (Samoa) and Teti Tela (Fiji), and also to Teti (Fijian Drua) and Emosi Tuqiri (Melbourne Rebels) on securing full super rugby contracts in 2022 Special mention must go to the enormous amount of work undertaken by head coaches Shane Arnold and Elia Tuqiri. The team enjoyed immensely their coaching style and attention to detail, and it showed in how they performed on the field. They were greatly assisted by Paul Brown and David Paice who specialised in back and forward play respectively. Trainer Kieran Maguire from Science of Fitness again supported the team very professionally and his dedication to the team along with physiotherapist Andrew Vetter goes well beyond what is normally expected.

In a very successful and enjoyable year special thanks to Anthony Herbert and his team at the club. Anthony goes well beyond what is expected of a general manager to provide assistance to the team. Matt Muller also provided much support, and the team thanks him. To Club President Michael Taylor and his Management Committee, as well as Rob Melloy, we say a sincere thank you for the support given to the team.

The team would like to pay tribute to the fans and club members for making their 2021 season so memorable. Not only the grand final day numbers at Suncorp Stadium, but also the great home game support, and times they follow the team when playing away. The support is noticed and not taken for granted. To the players, many congratulations on a great season, your hard work and dedication are appreciated.

Finally, we congratulate Fred Burke on his milestone early in the year in being awarded his 100 A Grade games cap, a great achievement for a great asset to the team and club.

We look forward to season 2022.

#### John Richards Manager

## Allsports Physiotherapy Hospital Challenge Cup Final Result: Runners Up

Top Try Scorers: Josh Collins and Matt Gicquel (9)

Top Points Scorer: Jason Hofmeyr (95)

Captain: Michael Richards Competition Rounds

Position – Second Played 14 Won 13 Lost 1 Bonus Points 10 (2 Not Played due to Covid19 treated as draws)

Points for 442 Points against 268

**GPS Rugby Club** 



**GPS Rugby First Grade – Runners Up** 

Back Row: James Tuttle, Mitchel Treleaven, Sebastian Ward, Ratu Vio Batibasaga, Jack Straker, Jethro Felemi, Joshua Collins, Jason Hofmyer, Emori Waqavulagi

Middle Row: Elia Tuqiri (assistant coach), Nicholas Richards, Chris Kuridrani, Fred Burke, Ollie Bartlett, Sam Curran, Daniel Byrne,

Emosi Tuqiri, Tuaina Tali Tualima, Matt Mafi, Paul Brown (assistant coach)

Front Row: Maaloga Konelio, Josh Vuta, Matt Gicquel, Shane Arnold (head coach), Michael Richards (captain), Malie Ngauamo, Teti Tela, John Richards (manager)
Seated: Cullin Cooper-Jones, Kieran Maguire (Trainer), Floyd Aubrey, Patrick Nicholson

Absent: Alex Casey, Adre Namalo Kauyaca, David Paice (assistant coach)

GPS Full Results Hospital Challenge Cup			
10 Apr	GPS	29 vs 11	Souths
17 Apr	Norths	14 vs 22	GPS
24 Apr	Easts	19 vs 25	GPS
01 May	GPS	34 vs 11	Sunnybank
08 May	Bond University	22 vs 34	GPS
15 May	GPS		BYE
22 May	GPS	21 vs 42	UQ
29 May	Wests	31 vs 33	GPS
05 Jun	GPS	26 vs 17	Brothers
12 Jun	Souths	20 vs 47	GPS
19 Jun	GPS	58 vs 17	Norths
26 Jun	GPS	15 vs 5	Easts
04 Jul	Sunnybank	15 vs 36	GPS
10 Jul	GPS	34 vs 23	Bond University
17 Jul	GPS		BYE
24 Jul	UQ	21 vs 28	GPS
31 Jul	GPS	Not Played due to Covid	Wests
07 Aug	Brothers	Not Played due to Covid	GPS
29 Aug Semi Final	GPS	41 vs 39	Wests
05-Aug Grand Final	UQ	29 vs 12	GPS

### Second (Reserve) Grade

Coach: John Gabbett, Nigel Hogan Manager: Scott Grinstead, Gerry Streek

After missing the finals in 2020, the reserve grade team of 2021 did not have the start of the season go to plan. With 3 consecutive losses, it would be an uphill battle to be in finals contention with the quality of competition each week.

Despite this slow start, the team's motivation and commitment did not waver and with a string of wins, were back in the hunt. A round 7 show down with University of QLD, sitting atop the ladder, would show the rest of the competition what the GPS second side team could produce with a resounding 42-28 win at home.

Although second grade fell short of a finals birth, that was rightly deserved, it was clear that the 2021 team, on their day, could match it with any team in the competition. The team played a style of rugby that would make any old boy proud to watch, not to mention a clean sweep of Brothers.

To the reserve grade team 2021, while the end of the season didn't go to plan, congratulations on being a resilient team who never gave up in any game. You certainly proved yourself to be a top team, despite what official results will state.

Thank you to the GPS committee for your continued support in 2021. As a team, we would like to thank all members and supporters who turned up every week and filled the stands. There truly is nothing like the support at a GPS home game. Finally, and most importantly, thank you to John, Nigel, Scott, and the countless volunteers for their efforts. It certainly didn't go unnoticed by the playing group.

I have no doubt the team of 2022 will be back with a point to prove.

#### Gerry Streek Manager

#### QRU 2<sup>nd</sup> Grade

Top Try Scorers: Adre Namalo Kauyaca (5) Top Points Scorer: Tom Christie (80)

Captain: Doug Raymond

#### **Competition Rounds**

Position - 5th

Played: 14 Won: 8 Lost: 5 Draw: 1 Bonus Points 5 (2 rounds not played due to Covid, treated as draws)

Points for 285 Points against 312

## No Photo Taken in 2021

**GPS Full Results QRU Second Grade Competition** 

GI 5 Full Results QRO Second Grade Competition			
10 Apr	GPS	7 vs 12	Souths
17 Apr	Norths	44 vs 18	GPS
24 Apr	Easts	45 vs 15	GPS
01 May	GPS	17 vs 5	Sunnybank
08 May	Bond University	39 vs 34	GPS
15 May	GPS		BYE
22 May	GPS	42 vs 28	UQ
29 May	Wests	7 vs 7	GPS
05 Jun	GPS	20 vs 17	Brothers
12 Jun	Souths	12 vs 13	GPS
19 Jun	GPS	17 vs 15	Norths
26 Jun	GPS	30 vs 29	Easts
04 Jul	Sunnybank	21 vs 25	GPS
10 Jul	GPS	18 vs 19	Bond University
17 Jul	GPS		BYE
24 Jul	UQ	19 vs 22	GPS
31 Jul	GPS	Game removed due to Covid	Wests
07 Aug	Brothers	Game not played due to Covid	GPS

#### **Third Grade**

Coaches: Corey Trudgen and Ollie McCall, Managers: - Zac Guthrie



The 2021 season started in early January and the numbers that turned up during preseason gave us all confidence of a strong year ahead for the lower grades. All players brought into the culture that we instilled by having the entire playing group in a squad so that all players benefited from an experienced bunch of coaches and support staff.

We went into our first trail against UQ on a very hot March midday and the boys took their training form into this match with the continual development of combinations and structures. 3<sup>rd</sup> grade along with 4<sup>th</sup> grade then had the honour of representing GPS with a weekend trip away to Dalby. The development and comradery between the 3<sup>rd</sup> and 4<sup>th</sup> grade sides grew following both impressive wins against the Wheatmen and the after dark activities that were had. We truly hope that GPS will keep this opportunity going for many years to continue building relationships between both clubs. Our final trail was against Brothers and with another convincing display we went into the regular season with a lot of confidence.

During the season we experienced a lot of highs and lows and finished the regular season with 9 wins, 3 draws (2 due to cancelled rounds) and 4 losses which put us in 4<sup>th</sup> place on the ladder which did allow us to play finals rugby. We had some good performances against Easts in round 3 and round 12, Bond in round 5 and 14, UQ in round 7 and Wests in round 17, however the one side that had the number on us all season was Souths who in the end defeated us 33 to 14 in the semi-final.

The most pleasing part of the 2021 season was how the entire squad of 3<sup>rd</sup> and 4<sup>th</sup> grade players came together and played for each other. There was a lot of movement into and out of 3<sup>rd</sup> grade with a total of 54 players playing some game time in 3<sup>rd</sup> grade throughout the 2021 season. The average age of the 3<sup>rd</sup> grade players was 23 and the development of this young squad throughout 2021 will hold the club in good stead for many years to come.

Due to injuries and movement of players Brendan Trudgen, Joe Kosiek and Tom Spencer all captain the side throughout the season, however the player that really became the heart and leader of our side was backrower turned inside centre Conor Cowhig. We would love to name everyone, but a special mention goes to Rhys Wilson-Hodge, Tom Dangerfield, Dalton Cox, Hamish Trudgen and Hayden Ryan who played every match for 3<sup>rd</sup> grade in 2021. I would personally like to thank all the players in 3<sup>rd</sup> grade and the lower squads for buying into what we were trying to build, and we believe that the successes we had throughout 2021 was due to the culture that we established together.

I would like to thank Steve Meehan for his direction and support, Matt Muller and Alex Notting for support on game day and all the injured players who ran water on game days. It was very enjoyable to work with Chris Jenkins and Nick Scott as I believe that we worked extremely well together and collectively brought the most out of the playing group. Congratulations on your 4<sup>th</sup> grade premiership you and your team deserve it.

Finally, I would like to thank Ollie McCall and Zac Guthrie for your support, friendship and what you individually brought to 3<sup>rd</sup> grade throughout 2021. It was a real pleasure working with you and I know that your efforts were a big part of the success of our side.

Thanks to all the players that were involved in the lower grades throughout 2021. You are a remarkable group of men and what make GPS such a great club. Make sure you all come back and get around each other in 2022 and I will look forward to seeing you take the field again.

All the best

#### Corey Trudgen Coach

#### **QRU 3rd Grade**

Final Result: Semi-Finalist

Top Try Scorers: Tom Dangerfield (6) Top Points Scorer: Hayden Ryan (56)


Captain: Connor Cowhig Competition Rounds

Position -4th

Played 14 Won 9 Lost 3 Drew 1 Bonus Points 6 (2 rounds not played due to Covid, treated as draws)

Points for 325 Points against 236

**GPS Rugby Club** 



 $GPS\ Rugby\ ThirdGrade-Semi\ Finalists$  Back Row: Joe Kosiek, Harry Wright, Tom Dangerfield, Troy Simkin, Brad Winchester, Thomas Spencer, Rueben Fon-Lowe, Sean Trudgen, Rhys Wilson-Hodge, Hamish Trudgen

Middle Row: Zac Guthrie (Manager), Zac Wallace, Dalton Cox, Sean Coughlan, Jacob Heinke, Harrison Bartowski, Nathan Inglis, Corey

Trudgen (Coach)

Front Row: Joel Bygraves, David Jordan, Matthew Dangerfield, Conor Cowhig (Captain), Ollie McCall (Coach), Teki Radrodro, Isaac

Weier, Hayden Ryan

Absent: Brendan Trudgen, Matt Thomas and Ben Loff

GPS Full Results ORU 3rdGrade Competition

GPS Full Results QRU 3rdGrade Competition			
10 Apr	GPS	7 vs 36	Souths
17 Apr	Norths	7 vs 34	GPS
24 Apr	Easts	10 vs 13	GPS
01 May	GPS	10 vs 10	Sunnybank
08 May	Bond University	14 vs 36	GPS
15 May	GPS		BYE
22 May	GPS	27 vs 14	UQ
29 May	Wests	24 vs 10	GPS
05 Jun	GPS	10 vs 28	Brothers
12 Jun	Souths	38 vs 17	GPS
19 Jun	GPS	43 vs 0	Norths
26 Jun	GPS	22 vs 12	Easts
03 Jul	Sunnybank	Game not played due to Covid	GPS
10 Jul	GPS	31 vs 0	Bond University
17 Jul	GPS		BYE
24 Jul	UQ	36 vs 50	GPS
31 Jul	GPS	15 vs 7	Wests
07 Aug	Brothers	Game not played due to Covid	GPS
28 Aug Semi Final	Souths	33 vs 14	GPS

#### **Fourth Grade**

Coaches: Chris Jenkins, Nick Scott Manager: Michael Warman



Off the back of the shortened 2020 competition, 2021 was a season that was met with promise and enthusiasm. Coaches and players alike were heading into the year with great anticipation for what lay ahead, namely being a return to a full competitive season (normality) as well as the inception of a new Director of Rugby in Steve Meehan

Both were exciting prospects to new and old figures returning to the club, and the potential of a DOR in arm's length was a terrific pathway for growth in both a playing and coaching capacity.

As coaches, fourth grade brought a set of challenges from previous seasons. Building from the success of the 2020 team was one and developing a plan to challenge other clubs in what was one of the most competitive grades was the other. Therefore, the strategy for the season revolved around developing a squad that was skilful, mobile, and built on a pragmatic culture where players could think linearly together and enjoy playing alongside one another. This relied on developing the immediate players, but also providing a pathway for 5<sup>th</sup> Grade players to step up and get comfortable competing at a higher level.

Riley Bygraves, Matt Dangerfield, Jack Meehan, Vili Radrodro and Louis Retzlaff Chan-Tung really drove this sentiment within the team, and it set the foundations for what was a successful and enduring season. The team was able to play fast, attacking rugby that was smart and worked with the notion of playing eyes up, being communicative across the park and always seeking to apply pressure. This was reflected in a For and Against of 415 to 282 across the season, although our defensive woes showed at times, averaging 29.64 points a game and conceding 20.14 on return, a number we were consciously wary of. Fortunately, it never got away from us and the highest margin across our four losses was by 7 points or less.

Defensive pillars that played a significant role throughout the season included Matt Dangerfield, Jack Cuneo and Jacob Heinke. Jack was well renowned in the playing circle for his defensive capabilities, and it is fair to say that the season would not have been what it was without his contributions. Time and again he made dominant tackles, jackals and for a soft-spoken person, was a figurehead in driving the team's confidence and determination. Jacob and Matt, as recently graduated Colts, showed maturity and eagerness beyond their years with strong carries, effective chops, and a boundless work rate.

The maturity of the players over the season was what we as a coaching group were most proud of. An amalgamation of seasoned players and graduated Colts brought a balanced mix to the attitude and direction of the team, and with an age group between 20 to 28, this youthful experience will hold the club in good stead for many years to come.

Special mention goes out to Nick Scott (Coach) and Michael Warman (Team Manager), who spearheaded the direction and operations of the team throughout the season. They set a terrific standard within the forwards which was the foundations for our success. In addition, Bridget Meka was always a delight to see on Saturday's and her contributions as physio throughout the week was incredibly appreciated.

On a final note, this season has been incredibly enjoyable, and I hope the club will only build from here. The depth and volume of talent that is coming through in the lower grades is extraordinary, and I expect that this will only push more teams to higher honours, and more players are rewarded with caps at the next level. It is a joy to see that GPS is building sturdy foundations for success and I look forward to seeing this translate in the seasons to come.

#### Chris Jenkins Coach

#### **Fourth Grade**

Final Result–Premiers
Top Try Scorer: Chris Lauano (8)
Top Points Scorer: Jack Meehan (69)
Contain: Piloy Bygragos

Captain: Riley Bygrages Competition rounds

position - 4th

Played 12 won 7 lost 4 Drew 1 Bonus Points 12 (2 rounds not played due to Covid, treated as draws)

Points for 364 against 237

**GPS Rugby Club** 



**GPS Rugby Fourth Grade Premiers** 

Back Row: Chris Lauano, Jack Cuneo, Matthew Dangerfield, Declan Wellings, Jackson Mair, Luke Marnane, Shawn Towndrow, Joshua

Sharman, David Jordan, Tom Smith

Middle Row: Nick Scott (Coach), Reuben Fon-Lowe, Joshua Kilgore, Nathan Inglis, Harry Kerr, Jacob Heinke, Luke Eddy, Callum

Maloney, Richard Allen, Michael Warman (Manager)

Front Row: Patrick Gellings, Joel Bygraves, Teki Radrodro, Riley Bygraves (Captain), Chris Jenkins (Coach), Jack Meehan, Vili

Radrodro, James Ellings

Absent: Isaac Weir, Louis Chan-Tung

**GPS Full Results Fourth Grade Competition** 

GIST un results Fourth Grade Competition			
10 Apr	GPS	27 vs 27	Souths
17 Apr	Norths	12 vs 38	GPS
24 Apr	Easts	20 vs 24	GPS
01 May	GPS	54 vs 12	Sunnybank
08-May	GPS		BYE
15 May	GPS		BYE
22 May	GPS	20 vs 13	UQ
29 May	Wests	17 vs 36	GPS
05 Jun	GPS	17 vs 18	Brothers
12 Jun	Souths	24 vs 17	GPS
19 Jun	GPS	53 vs 15	Norths
26 Jun	GPS	24 vs 15	Easts
03 Jul	Sunnybank	Game not played due to Covid	GPS
10-Jul	GPS		BYE
17-Jul	GPS		BYE
24 Jul	UQ	29 vs 26	GPS
31 Jul	GPS	28 vs 35	Wests
07 Aug	Brothers	Game not played due to Covid	GPS
28 Aug Semi Final	UQ	24 vs 26	GPS
04 Sep Grand Final	Souths	21 vs 25	GPS

#### Fifth Grade

Coaches: Zachary Russell-Sharman, Brendan Hood. Manager: Marshall Tighe



.5<sup>th</sup> Grades goal this year was to have as many players be promoted to higher honours and for those involved to play more rugby. We also sought to develop the skill level of each individual to enable a more exciting brand of rugby.

With one of our best preseasons to date the season started strong with a narrow loss to Souths (eventual grand finalists) with a try on the buzzer in an exciting high scoring game. Following this we built our momentum by securing a strong win over both Easts and Sunnybank.

Due to the lack of teams in the 5<sup>th</sup> grade comp this year we were plagued by 2 byes in a row. This provided many of our team members the opportunity to play fresh for 4<sup>th</sup> grade and support our 6<sup>th</sup> grade Friday night team whom both ended up competing in the finals. During the next month's mainly due to injuries, the club saw a drop in the number of props available which meant due to the new rugby laws if a team does not contest scrums during the match they had the choice, lose 2 competition points or play with 14 men should you go uncontested scrums during the match. This allowed us to work hand in hand with the club scrum doctors to develop new props who would not have thought or considered themselves specialists before the opportunity to learn "the dark arts". GPS set piece is at the forefront of what other clubs fear, so we battled against both UQ and Wests with only 14 men during both games having started contested scrums and having to drop down in the 2<sup>nd</sup> half due to injuries. We came away with a 19-26 loss and 7-7 draw against what would end up being Wests as the minor premiers this year.

From here Sunnybank pulled out of the 5<sup>th</sup> grade comp and with even less games available in 5<sup>th</sup> grade this year our objective changed to support both 4<sup>th</sup> grade, and 6<sup>th</sup> grade so that more players could play more rugby this year. The back end of our season saw players performing with a pure form of resilience and passion for the game of rugby. No matter the results we had consistent numbers to training with many players seeking out extras before and after training. One of our training challenges was to win a free dinner if you kicked a goal from the sideline and it was pleasing to see not 1 but 2 of our props win a feed from this.

Overall, one of the best starts to a season and an exciting brand of rugby was cultivated throughout the season. Even with the more than usual bye games, we achieved our goal where many players were still able to play rugby almost every weekend benching or playing in 4<sup>th</sup> and 6<sup>th</sup> grade this year which supported their finals campaigns. With the new batch of colts coming through next year I believe this will add value and am very exciting to see the growth in the club.

Although 5<sup>th</sup> grade fell short of the finals this year it is clear the playing group are counting the days down before 2022 season commences. Thank you to the GPS Committee for your support in 2021, but most of all thank you to the supporters, members and volunteers.

## Zac Russell-Sharman Coach

#### Fifth Grade

Top Try Scorers: James Ellings, Marshall Tighe (3)

Top Points Scorer: Christopher Czernik-Wojcicki, James Ellings, Marshall Tighe (15)

Captain:Ryan Pitts
Competition Rounds

Position - Sixth

Played 10 Won 2 Lost 7 Drew 1 Bonus Points 3 (1 Game not played due to Covid

and 1 win cancelled when Sunnybank withdrew)

Points for 160 Points against 309 (36 points "for" removed from official table)

**GPS Rugby Club** 



 $GPS\ Rugby\ Fifth\ Grade$  Back Row: Joshua Sharman, James Hutton, Jackson Mair, Patrick Downey, Joel Farquharson

Middle Row: Harry Meka, Declan Wellings, Luke Marnane
Front Row: Jack Meehan, Branden Hood (Coach), Ryan Pitts (Captain), Zachary Russell-Sharam (Coach), Marshal Tighe (Manager), Daniel Smith


**GPS Full Results Fifth Grade Competition** 

40.4	GISTUNK	esuits Fitti Grade Competition	
10 Apr	GPS	36 vs 40	Souths
24 Apr	Easts	12 vs 17	GPS
01 May	GPS	36 vs 0 #	Sunnybank
08-May	GPS		BYE
15-May	GPS		BYE
22 May	GPS	19 vs 26	UQ
29 May	Wests	7 vs 7	GPS
05 Jun	GPS	14 vs 50	Brothers
12 Jun	Souths	24 vs 0	GPS
19-Jun	GPS		BYE
26 Jun	GPS	12 vs 52	Easts
10-Jul	GPS		BYE
17-Jul	GPS		BYE
24 Jul	UQ	48 vs 19	GPS
31 Jul	GPS	0 vs 50	Wests
07 Aug	Brothers	Game not played due to Covid	GPS

# result removed from table when Sunnybank withdrew

#### Sixth Grade

Coaches: Dan Boddice, Nathan Shaw. Manager: Kim Jones



Notwithstanding the interruptions to the season this year, it was another good year for 6<sup>th</sup> grade. A good mix of old heads and young talent contributed to good success on the field as well as after the game.

A tight competition at the top of the table saw us knocked out in the semifinals, narrowly going down to a last gasp effort from Wests after we led for 69 minutes.

Overall we performed very well, with our only losses being to the eventual grand finalists Wests and Souths.

The highlight of the season was undoubtedly our final home game where the backs and forwards swapped positions and ran in 10 unanswered tries for a 60-0 win over Easts.

Thanks to all the boys, Dan Boddice for coaching and Kim Jones for managing.

Nathan Shaw Captain Coach

#### Sixth Grade

Top Try Scorers: Sesole Slade, William Rafter (5) Top Points Scorer: Rory Campbell (41)

Captain:Nathan Shaw
Competition Rounds
Position - Third

Position – Third
Played 13 Won 9 Lost 3 Drew 1 Bonus Points 6 (1 Round not played due to Covid, Treated as draw)

Points for 318 Points against 163

**GPS Rugby Club** 



GPS Rugby Sixth Grade — Semi Finalists

Back Row: Brett Bennett, Rory Humphries, Josh McKinnon, Jack Treston, Harry Meka, Thomas Stocks, Will Rafter (vc)

Middle Row: Will Bailey, Sesole Slade, Keegan Harman, Josh Clutterbuck, Samuel Lee, Will Eastwood, Kyle Panther-Martin Front Row: Doug Sgarbossa, Harrison Walker, Rory Humphries, Dan Boddice (Coach), Nathan Shaw (Captain/Coach), Ryan Freney, Archie Glassock

Absent: Kim Jones (manager), Pat Trubshaw, Pat Downey, Chris Phillips, Sunia Finefeuiaki, Zac Russell-Sharam, Reid Stanbury, Callum Maloney, Paddy O'Toole, Jonathan Ellis, Victor Tualima, Matthew Proellocks

**GPS Full Results Sixth Grade Competition** 

GPS Full Results Sixth Grade Competition			
09-Apr	GPS	28 vs 0	Souths
16-Apr	GPS	39 vs 5	UQ
23-Apr	GPS	7 vs 26	Wests
07-May	Brothers	12 vs 12	GPS
14-May	GPS	22 vs 17	Easts
21-May	Easts	7 vs 21	GPS
04-Jun	GPS	33 vs 10	Wests
11-Jun	Souths	24 vs 12	GPS
18-Jun	UQ	19 vs 29	GPS
22-Jul	Wests	19 vs 12	GPS
09-Jul	GPS	22 vs 12	Brothers
16-Jul	Easts	12 vs 21	GPS
30-Jul	GPS	60 vs 0	Easts
06-Aug	Wests	Not Played due to Covid	GPS
27-Aug	Wests	31 vs 29	GPS

#### **Premier Women**

Coaches: Steven Meehan, Brent Mitchel, Kieran Johnston Manager: Tasha Forsyth Strength & Conditioning Belynda Cheyne



After a top 2 performance in 2020 it was back to the drawing board for the GPS Women's rugby team for the new year in hopes to do one better than the Premiership Grand final loss to East Rugby Union.

2021 started off with some strong performances in the first couple of rounds. With a strong 25 registered players our player retention with past and current players helped players fight for their position.

The only 2 losses were against East and Bond Uni, but through hard work and determination our women's team heavily focused on perfecting their game plans and set piece which has helped them sit at the top of the Table for the 2021 season.

Highlight of the year was not only having the Ladies claw their way to a top of the ladder position, but they were appointed 'The 2021 Minor Premiers'. Another highlight was having rugby stalwart Hilisha Samoa come back from Maternity leave to play in the 2021 Super W Grand finale against NSW.

With Covid restrictions amongst us, a familiar final's round format is now in place which means GPS will play 4th placed Bond Uni for a spot in the Grand Final in hopes to meet the winner of Sunnybank and East. GPS, 2-1 against Bond Uni since the Sharks formed their team in 2020. Bragging rights were up for grabs and the Ladies were looking to push GPS women's rugby into only their 3rd Ever Premiership Final. And they were successful in making that Premiership appearance, at Suncorp Stadium of all places.

Not many players in our team nor players in the entire competition have had the opportunity to play at Suncorp Stadium, but our Women's team pushed through to the end. It was an eye-opening and life changing experience for most.

Unfortunately for our girls they weren't successful in obtaining the trophy this year and Easts took it home again, however the club has never been more proud of their hard work and determination to finish strong. They fought through constant trials and tribulations this year, from Covid regulations to coaching staff turnarounds. Through it all, our women remained resilient and put their love for the sport first.

The 2021 season had many ups and downs, but as a team they've never looked better coming into the 2022 season. It's back to the drawing board for the GPS Premier Womens Team, with hopefully a 3rd opportunity to obtain that trophy for the GPS Rugby Union Club.

#### Tasha Forsyth Manager

#### Women

Final Result: Runers-Up Top Try Scorer: Elli MacKay (14) Top Points Scorer, Elli Mackay (70) Captain – Rita Etuale

#### **Competition Rounds**

Position –1st Played 14 Won 12 Lost 2 Bonus Points 9 (2 Rounds Not played due to Covid) Points for 382, against 99

**GPS Rugby Club** 



### GPS Rugby Women – Runners Up

Back Row: Emilya Byrne, Sian Lavea, Shelley Fox, Nora Jones, Wasie Tooils, Amber Warburton, Tylah Eve Lemanu, Elli Mackay,

Tahlia Lewis , Hilisha Samoa

Middle Row : Brent Mitchell, Ana Nasolo, Tina Campbell, Sepiuta Ngaumamo, Vuanimasei Rasolea, Alapeta Ngauamo, Isabella Coll, Gemma Schnaubelt-Walker, Kieren Johnston

Front Row: Belynda Cheyne(S & C), Siniva Ah-Ki, Rita Etuale, Stephen Meehan (coach), Adi Unaisi Biau, Sharon Tapatuetoa, Vira Kite, Tasha Forsyth (Manager)

Seated: Sarah Lewis, Emily Wickham, Tyra Slade
Absent: Kayla Tukuafu, Latisha Stowers, Marlugu Dixon, Tessa Vaoga

CPS Full Pasults WomanCompatition

GPS Full Results WomenCompetition				
10 Apr	GPS	32 vs 0	Souths	
17 Apr	Norths	5 vs 60	GPS	
24 Apr	Easts	24 vs 7	GPS	
01 May	GPS	5 vs 0	Sunnybank	
08 May	Bond University	0 vs 17	GPS	
15 May	GPS		BYE	
22 May	GPS	39 vs 5	UQ	
28 May	Wests	0 vs 24	GPS	
05 Jun	GPS	53 vs 0	Brothers	
12 Jun	Souths	7 vs 12	GPS	
19 Jun	GPS	42 vs 5	Norths	
26 Jun	GPS	29 vs 14	Easts	
04 Jul	Sunnybank	12 vs 19	GPS	
10 Jul	GPS	17 vs 20	Bond University	
17 Jul	GPS		BYE	
24 Jul	UQ	7 vs 26	GPS	
31 Jul	GPS	Not Played due to Covid	Wests	
07 Aug	Brothers	Not Played due to Covid	GPS	
28 Aug Semi Final	GPS	31 vs 10	Bond University	
05-Aug Grand Final	GPS	10 vs 28	Easts	

#### Colts 1

Coaches: Sio Kite, Lewis Torkington Manager Mote Kite



The Colts 1 class of 2021 will deservedly be remembered as Premiership winners.

This was a no-ego team built on love and passion for the community they represented; it was made up of a healthy blend of fearless school leavers and determined returnees that took no notice of the struggles of past seasons.

This fiercely determined and tight group of players finished the regular season in 2<sup>nd</sup> place. There were some highs and lows experienced throughout the year but these young men were resilient and willing to learn from the challenges thrown at them during the year. The COVID-19 interruption following the round robin season came at a good time as it allowed the team to get healthy and prepared for their semi-final assignment against the men from Crosby Road. While

the score may have told a story that made the game seem comfortable, the game was anything but as the result was only settled late in the contest. This match proved to be a valuable preparation for the challenge against Easts who had been dominant all season.

The record books will show the Gallopers got the result 34-24 at Suncorp Stadium in a highly entertainingly contest on the back of the wizardry of Bas Ward and Floyd Aubrey and the relentless physicality of Ben Geraghty, Lachlan Howse and Tevita Kaitu'u. This is a day that should live long in the memories of the players and locked in the bonds of the men forever and not just those who achieved this result not on the day but throughout the season.

Special mentions to the team captain, Ben Byrne – his leadership and play on the field was inspirational; he deservedly got the opportunity to hold the trophy aloft despite going into the game under a significant injury cloud. Thank you to our other senior colts who contributed to the cause this year – Harry Barker, Cullin Cooper-Jones, John Downes, Peter Halapio, Ben Geraghty, Tevita Kaitu'u, Bas Ward, Tom Valentine, Lachlan Jones, Ethan Clarke, Seb Leavy, Archie Marles, Josh Radford, Lachlan Tenison-Woods, Luke Fitzgerald and Hayden Jones. Best wishes to each of you on your respective rugby journeys.

Special thank you to Lewis Torkington; his work to teach and inspire the players to regularly go above themselves was amazing. His loyalty and support of the players was rewarded in a way perhaps he didn't expect at the start of the year – the program is lucky to have him involved. Gratitude also to Mote Kite for his support with the players, you did things that no one saw but they did not go unnoticed.

Thank you also to the colt's coaches and support crew, Vasco Goncalves, David Valentine, Garry Baker, Garry Rowe and Andrew Smith – your support of belief of the Colts 1 team was invaluable to this result.

Finally thank you to the GPS community for your support in 2021; these young men ran the ball like the old boys told them to and gave 'em heaps and ultimately we hope you did you proud.

#### Sio Kite Colts 1 Coach

#### Colts 1

Final Result Premiers

Top Try Scorer: Harry Baker, (16)

Top Points Scorer: Cullen Cooper-Jones (115)


Captain: Ben Byrne Competition Rounds

Position: 2nd

Played 15 Won 11 Lost 3 Drew 1, Bonus Points 6 (1 Game not played due to Covid)

Points For: 472 Against: 238

**GPS Rugby Club** 



### **GPS Rugby Colts 1 Premiers**

Back Row: Harry Barker, Bas Ward, Archie Marles, Gus Rosanowski, Ben Geraghty, Ethan Clark, Ben Bannister, Malakai Taulani,

Blayke Pearson-Adams

Middle Row: Lachlan Howse, Tom Valentine, Nick Baker, Darcy Hammond, Tyrone Chapman, Ethan Lucey, Lachlan Jones, Tom Cox

Front Row: Lewis Torkington (Coach), Peter Halapio, Floyd Aubrey, Ben Byrne (Captain), Sio Kite (Coach), Tom Toohey, Cullin Cooper-

Jones, Mote Kite (Manager)

Seated: Campbell Moller, Tevita Kaitu'u, Josh Radford, Brad Altman

Absent: John Downes

**GPS Full Results Colts 1 Competition** 

GPS Full Results Colts 1 Competition			
10 Apr	GPS	43 vs 14	Souths
17 Apr	Norths	9 vs 12	GPS
24 Apr	Easts	31 vs 7	GPS
01 May	GPS	71 vs 0	Sunnybank
08 May	Bond University	26 vs 29	GPS
15 May	GPS		BYE
22 May	GPS	37 vs 24	UQ
29 May	Wests	7 vs 33	GPS
05 Jun	GPS	19 vs 19	Brothers
12 Jun	Souths	19 vs 38	GPS
19 Jun	GPS	26 vs 5	Norths
26 Jun	GPS	17 vs 19	Easts
04 Jul	Sunnybank	7 vs 70	GPS
10 Jul	GPS	17 vs 20	Bond University
17 Jul	GPS		BYE
24 Jul	UQ	12 vs 17	GPS
31 Jul	GPS	36 vs 26	Wests
07 Aug	Brothers	Not Played due to Covid	GPS
29 Aug Semi Final	GPS	30 vs 14	Brothers
05-Aug Grand Final	Easts	24 vs 34	GPS

#### **Colts Two**

Coaches: Vasco Gonvales, David Valentine. Manager: Garry Baker.



A new year and a new era. Changes to personnel to the Colts program were made and the emphasis was to bring players back down to Jeeps and enjoy playing Footy with their mates.

The Colts 2 season this year was one that was met with excitement and hope for the upcoming year. Through preseason and trials, the emphasis

for Colts 2 was to create depth to not only support Colts 1 but to also be competitive in the Colts 2 comp through the season.

Although Colts 2 results were mixed through the season, as a coaching and management group, we could never question the effort or commitment from the players that represented Colts 2. We had some terrific highlights and results and some, let's just say, hard to take results. Nonetheless, the positive feedback from the players regarding their experiences was good to hear through and, at the seasons end.

This game belongs to the players. Whether it's making the challenging transition from school life to adulthood or returning 2<sup>nd</sup>/3<sup>rd</sup> year Colts just rolling back around to a Happy Place, it's all about the players. From the coaches and Manager this year Dave Valentine, Garry Baker and myself, we couldn't have had a more fun time. Every week was met with excitement and anticipation and its all because of the players for who they are, what they do and what they bring to the environment. A special thanks to you all, the players who contributed so much and more to the Colts 2 season. A season that was thoroughly enjoyed by us all.

A special mention to the departing players who after this year, graduate to Grades footy. Some of you I have known since you started your Colts footy journey and it has been a pleasure and privilege to watch you all grow and mature as humans. I do hope you all roll around and give grades a crack next year. By my count, there were less than 10 players from 2020 that came back to play Grades this year, Let's hope the Graduating Colts of 2021 roll down in much bigger numbers in 2022.

Thanks must also go to the various Colts 2 leaders this year, namely, Brad Altman, Ben Bannister, Archie Halliday, Max Mee & Ethan Clarke. We are all thankful of your support both on and off the field, your leadership and just being all round good blokes.

Finally, Thanks Dave Val & Garry Baker, this game and club needs servants just like you both. You have made this a terrific experience and with a little luck, lets hope we can go around again next year.

GPS in Ya Cheeks!

#### Vasco Goncalves Coach

#### **Colts Two**

Final Result -6th

Top Try Scorers: Lachlan Howse, Sebastian Leavy (4)

Top Points Scorers: Bradley Altman (47)

Leaders: Brad Altman, Ben Bannister, Archie Halliday, Max Mee & Ethan Clarke

#### **Competition Rounds**

Position 6th

Played 13 Won 4 Lost 8 Drew 1 Bonus Points 3 (1 game not played due to Covid, treated as a draw)

Points for 169 Against 316

**GPS Rugby Club** 



 $GPS\ Rugby\ Colts\ 2$  Back Row: Byron McGovern, Hunter Dreghorn, Tom Toohey, Archie Marles, Luke Fitzgerald, Josh Radford, Ben Nielsen, Seb Gullo, Ben Bannister (Vice Capt)

Middle Row: Dave Valentine (Asst Coach), Lachlan Jones, Tyrone Chapman, Will Donoghoe, Charlie Kittel, Jordan Coombes, Blayke Pearson-Adams, Archie Halliday, Garry Baker (Manager)

Front Row: Stuart Tualima, Ollie Smith, Ethan Clarke, Brad Altman (Capt), Vasco Goncalves (Coach), Hayden Jones, Tom Goncalves,

Absent: Liam O'Shea, Jake Eustace, Rory White, Noah Sterling, Marnu Deysel, Seb Leavy, Connor Brunswick, Max Mee, Brendan Thorn, Rory Barnes, Lachlan Howse, Rhonan Jensen, Ben Blaker, Matt Hogarth, Harry Whitten, Alex Waugh, Will Waugh, Lachlan Tenison-Woods

**GPS Full Results Colts 2 Competition** 

GPS Full Results Colls 2 Competition			
10 Apr	GPS	40 vs 10	Souths
17 Apr	Norths	5 vs 14	GPS
24 Apr	Easts	19 vs 14	GPS
01 May	GPS	49 vs 5 <sup>#</sup>	Sunnybank
08 May	Bond University	5 vs 13	GPS
15 May	GPS		BYE
22 May	GPS	0 vs 58	UQ
29 May	Wests	24 vs 12	GPS
05 Jun	GPS	7 vs 33	Brothers
12 Jun	Souths	14 vs 14	GPS
19 Jun	GPS	31 vs 14	Norths
26 Jun	GPS	5 vs 29	Easts
10 Jul	GPS	5 vs 33	Bond University
17 Jul	GPS		BYE
24 Jul	UQ	45 vs 0	GPS
31 Jul	GPS	14 vs 26	Wests
07 Aug	Brothers	Not played due to Covid	GPS

<sup>#</sup> Result removed from competition table when Sunnybank withdrew.

#### **Colts Three**

Coaches: Garry Rowe. Manager: Andrew Smith.



2021 has been a season that whilst the results may not have gone our way the effort and enjoyment got better and better each week for the Colts 3 team.

We had over 43 young men play for colts 3 throughout the season and in the week of the last bye round when given the option of not training the boys voted to train. At our last training session before our last game we had 33 players at training and 4 apologies. That is a great testament to the commitment by this group of men.

The team can take great satisfaction of the level of improvement as a whole team over the season. The highlight was no doubt what was in the end our final Game of the season and the magnificent win against West. To finish with 13 boys on the field and prove our doubters wrong is something these boys should never forgot. The boys finally got to experience the joy of singing the Jeeps "we are the Finsbury girls" winning song.

Thank you to our Captain Rory Barnes and our Vice Captain Oliver Smith who both lead from the front all season. We would also like to mention contributions by Harry Ling our half back who took on a leadership role and was very supportive of the younger boys. Charlie Kettel who played the most game time throughout the season and consistently gave his all. To name but a few, Kolby Bailey "does he never not smile", Matt "the hitman" Damm, Ethan "the red head" Rayn (one of our junior colts playing up) who was a winger yet was happy to play in the forwards against brothers, to Murphy Row for his encouraging of all players from the side line, to Harry "wheels" Logan (the 2<sup>nd</sup> best try all season against UQ – The best try was the push over scrum try against West, well done forwards), to Hayden "the Sheriff" Jones, who manages to get knocked out on the kick off and yet not drop the ball. Against West he also played in all 3 colts games on the day. Great effort. To the Waugh Boys, Will and Alex. We can see them playing many years together as a front row partnership. To Matt Hogarth our best defensive back. To Max "GPS in your cheeks" Chandler. Still trying to work out how he does not 1 but 2 air swings trying to kick for touch.

There are many other boys that could be mentioned but the great thing was everyone contributed and made us laugh through out the season. Thank you all. It made it easy as coaches to come to training each week and see the enthusiasm from you all and put up with us 2 old farts.

Finally, a special thank you to Jordan Coombes, who was also the Colts Captain and lead by example both on and off the field all year. A true Jeeps club man.

To the boys finishing their time in Colts we thank you for your contribution and wish you all the best for those continuing to play on in grades next year. For those boys that are still colts we hope to see you back for 2022.

We were proud to be associated with this outstanding group of young Jeeps men.

Garry and Andrew Coach

#### **Colts Three**

Final Result -6th

Top Try Scorers: Lachlan Howse, Sebastian Leavy (4)

Top Points Scorers: Bradley Altman (47)

Leaders: Brad Altman, Ben Bannister, Archie Halliday, Max Mee & Ethan Clarke

#### **Competition Rounds**

Position 6th

Played 13 Won 4 Lost 8 Drew 1 Bonus Points 3 (1 game not played due to Covid, treated as a draw)

Points for 169 Against 316

### **GPS Rugby Club**



GPS Rugby Colts 3

Back Row: Back Row: Tom Goncalves, Alex Waugh, Will Waugh, Luke Fitzgerald, Harry McGahon, Sam Butler, Matt Hogarth **Middle Row**: Max Chandler, Charlie Kettel, Jordan Coombes (Vic Capt), Will Donoghue, Alex McGahon, Marnu Deyzel, Andrew Smith (Coach)

Front Row: Seb Gullo, Murphy Rowe, Oliver Smith (capt), Garry Rowe (Coach), Sam Harte, Ethan Ryan

Absent: Rory Barnes, Hayden Jones, Liam O'Shea, Brendan Thorn, Ben Blaker, Kolby Bailey, Harry Ling, Colby Altman, Korban Howard

Van Beek, Harry Logan, Connor Brunswick, Rhonan Jensen, Alec Hodge, Jake Eustace, Ben Adams, Harrison Gold, Matt Damm, Will

Cole, Jack Edmonson, Fred Forno, Otto Kendal, Tom Kayrooz, Byron McGovern, James Fairbain, Noah Sterling, Pat Forbes, Max Mee

**GPS Full Results Colts 3 Competition** 

Of O I diffresults coits 5 competition			
GPS	40 vs 10	Souths	
Norths	5 vs 14	GPS	
Easts	19 vs 14	GPS	
GPS	49 vs 5 <sup>#</sup>	Sunnybank	
Bond University	5 vs 13	GPS	
GPS		BYE	
GPS	0 vs 58	UQ	
Wests	24 vs 12	GPS	
GPS	7 vs 33	Brothers	
Souths	14 vs 14	GPS	
GPS	31 vs 14	Norths	
GPS	5 vs 29	Easts	
GPS	5 vs 33	Bond University	
GPS		BYE	
UQ	45 vs 0	GPS	
GPS	14 vs 26	Wests	
Brothers	Not played due to Covid	GPS	
	Norths Easts GPS Bond University GPS GPS Wests GPS Souths GPS	Norths         5 vs 14           Easts         19 vs 14           GPS         49 vs 5#           Bond University         5 vs 13           GPS         0 vs 58           Wests         24 vs 12           GPS         7 vs 33           Souths         14 vs 14           GPS         31 vs 14           GPS         5 vs 29           GPS         5 vs 33           GPS         14 vs 26	


# Result removed from table when Sunnybank withdrew

## **Junior Teams**












Under 7 Gold Under 7 Green





36





Under 13 Green Under 14 Blue



Older 14 Wille

Under 15 Gold Under 16 Blue

### **Junior Partners**



GPS Player Statistics 2021

p					C	irs	Гіа	yeı	Sia	นรน	.CS Z	202	L							
Name	1st Grade	Women	2nd Grade	3rd Grade	4th Grade	5th Grade	6th Grade	Colts 1	Colts 2	Colts 3	2021 Games	Career Games	Career 1st Grade Games	2021 Tries	2021 Conversions	2021 Penalties	2021 Points	Career Points	Career Tries	Career Goals
Benjamin Adams										10	10	18								
Liam Adams					1	3	1				5	92						30	6	
AJ Alatimu	4										4	28	28	1	1	1	10	231	3	97
Richard Allen					7	1					8	144	4					95	19	
Bradley Altman								17	12		29	41			2		4	101	4	39
Colby Altman									2	11	13	13								
Shaun Anderson				2	2						4	4		2			10	10	2	
Nathan Appleby					1	4					5	10								
Floyd Aubrey	3							13			16	16	3	10			50	55	1	
Kolby Bailey										8	8	36						3		1
William Bailey						1	3				4	4								
Nicholas Baker			6					15			21	21		4			20	20	4	
Ben Bannister								8	12		20	37		1			5	15	3	
Harry Barker			8					17			25	33		16			80	105	21	
Rory Barnes									8	8	16	16		1			5	29	1	12
Harrison Bartkowski			5	7							12	31		5			25	55	11	
Oliver Bartlett	11		3								14	62	52	1			5	37	7	1
Ratu Vio Batibasaga	17										17	28	28	4			20	55	11	
Brett Bennett					1	1	10				12	12		1			5	10	2	
Cooper Benson							1				1	1								
Adi Unaisi Biau		11									11	40		2			10	35	7	
Ben Blaker									6	4	10	19								
Connor Brunswick									10	5	15	15		1	2		9	18	2	4
Fraser Brydon					2	3	1				6	33						27	3	6
Ben Bucknell						1					1	43		1	3		11	63	11	4
Frederick Burke	16		1								17	117	115					85	17	
Sam Butler										5	5	5								
Joel Bygraves				13	14	1					28	100						55	11	
Riley Bygraves				14	15						29	71		1			5	10	2	
Ben Byrne			4					13			17	48		2			10	40	8	
Daniel Byrne	11		7								18	94	29	1			5	105	21	
Emilya Byrne		11									11	11		3			15	15	3	
Rory Campbell					7	8	11				26	53		1	15	2	41	185	4	77
Tina Campbell		13									13	13		1			5	5	1	

Name	1st Grade	Women	2nd Grade	3rd Grade	4th Grade	5th Grade	6th Grade	Colts 1	Colts 2	Colts 3	2021 Games	Career Games	Career 1st Grade Games	2021 Tries	2021 Conversions	2021 Penalties	2021 Points	Career Points	Career Tries	Career Goals
Alex Casey	5		9								14	17	7	3			15	15	3	
Max Chandler									1	11	12	16			1		2	6		3
Tyrone Chapman								8	12		20	20		1			5	5	1	
Tom Christie			13								13	132	30	1	21	11	80	873	28	321
Daniel Chui-Clark				7	5	1					13	83	6	1			5	50	10	
Ethan Clarke								17	12		29	43						5	1	
Josh Clutterbuck					1	5	10				16	137		3			15	105	21	
Isabella Coll		16									16	29		4	23		66	92	6	30
Will Coll										1	1	1								
Joshua Collins	14										14	78	36	9			45	282	56	1
Jordan Coombes									6	9	15	40		2			10	30	6	
Cullin Cooper-Jones	10		1					13			24	32	18	5	36	6	115	127	7	43
Sean Coughlan			1	4	6	1	1				13	107						55	11	
Conor Cowhig			1	14							15	15		3			15	15	3	
Dalton Cox				16							16	16		3			15	15	3	
Tom Cox								17	2		19	19		3			15	15	3	
Jock Cudmore			2	2	4	2					10	17						5	1	
Jack Cuneo				6	11						17	58		1			5	55	11	
Sam Curran	11		10								21	79	14					60	12	
Christopher Czernik-Wojcicki						6					6	14		1	5		15	33	1	14
Matthew Damm									1	9	10	14						7	1	1
Matthew Dangerfield				14	11						25	74						50	10	
Tom Dangerfield			10	15							25	81		6			30	45	9	
Isaac De Flavis			9	1	1						11	51	5	1			5	218	26	42
Matthew Dearlove					3	6	3				12	54						30	6	
Marnu Deysel									10	1	11	11								
Marlugu Dixon		2									2	79						399	45	85
William Donoghoe									1	5	6	6								
Ciaran Dougherty							1				1	44						105	21	
John Downes			4					8			12	36	7					5	1	
Patrick Downey						3	7				10	12		1			5	10	2	
Hunter Dreghorn								2	5		7	7								
William Eastwood					1	5	7				13	48		3			15	30	6	
Luke Eddy				4	8	1					13	22		3			15	30	6	
Jack Edmondston										5	5	5								

Name	1st Grade	Women	2nd Grade	3rd Grade	4th Grade	5th Grade	6th Grade	Colts 1	Colts 2	Colts 3	2021 Games	Career Games	Career 1st Grade Games	2021 Tries	2021 Conversions	2021 Penalties	2021 Points	Career Points	Career Tries	Career Goals
Tahlia Ellen		4									4	30		1			5	31	5	3
James Ellings					6	7					13	13		3			15	20	4	
Jonathan Ellis							6				6	178	105	1			5	100	20	
Rita Etuale		15									15	26		2			10	15	3	
Jake Eustace								2	7	8	17	17								
Nora Faauma		4									4	19								
James Fairbairn										4	4	4								
Siniva Falaniko Ah Ki		13									13	25		2	3		16	31	5	3
Joel Farquharson						7	4				11	11								
Jethro Felemi	10										10	34	34	1			5	10	2	
Fehoko Finau	3		15	2							20	20	3					5	1	
Sunia Finefeuiaki				4			6				10	15	1					5	1	
Luke Fitzgerald								3	12		15	33		3			15	25	5	
Reuben Fon-Lowe			6	14	9						29	129		1			5	98	16	8
Fred Forno										10	10	10								
Shelley Fox		14									14	14		5			25	25	5	
Nathan Freney							1				1	26								
Ryan Freney							7				7	112	94	2	4		18	38	6	4
Hayden Gardiner							3				3	3								
Patrick Gelling				1	9	4					14	61		1			5	30	6	
Nigel Genia	2		15								17	87	46	3			15	45	9	
Ben Geraghty			2					16			18	45		2			10	25	5	
Matthew Gicquel	16										16	93	52	9			45	180	36	
Archie Glassock							10				10	53		3	1		17	48	8	4
Harrison Gold										8	8	8								
Thomas Goncalves									10	5	15	15		1			5	5	1	
Daniel Gorman	2		3				1				6	5	5							
Seb Gullo									7	6	13	13						5	1	
Archer Halliday								6	10		16	28			4		8	18	2	4
Darcy Hammond								14	1		15	15								
Keegan Harman							9				9	9		1			5	5	1	
Sam Harte										8	8	8								
Dane Haylett-Petty	1										1	1	1							
Jacob Heinke				11	10	1					22	44						30	6	
Jason Hofmeyr	16										16	44	31	1	36	6	95	196	5	78

Name	1st Grade	Women	2nd Grade	3rd Grade	4th Grade	5th Grade	6th Grade	Colts 1	Colts 2	Colts 3	2021 Games	Career Games	Career 1st Grade Games	2021 Tries	2021 Conversions	2021 Penalties	2021 Points	Career Points	Career Tries	Career Goals
Mathew Hogarth									3	10	13	13		1			5	10	2	
Charles Hopper					1	7	3				11	66		1			5	50	10	
Korban Howard-van Beek										11	11	11								
Lachlan Howse								11	8		19	19		3			15	35	7	
Jordan Huggett					2	2					4	4								
Rory Humphries							12				12	12		2			10	20	4	
James Hutton					1	7					8	8								
Nathan Inglis				9	6						15	15						5	1	
Rhonan Jensen									8	6	14	14		3			15	25	5	
Kieren Johnston	7		5								12	173	26					65	13	
Hayden Jones								1	5	10	16	37		1			5	15	3	
Lachie Jones								5	2		7	42						32	6	1
David Jordan			1	5	6	2					14	257	4					25	5	
Tevita Kaitu'u								14			14	14		7			35	35	7	
Adre Namalo Kauyaca	11		9		1						21	29	19					40	8	
Tom Kayrooz										9	9	9								
Otto Kendall										6	6	6								
Harry Kerr				1	7	1					9	9		2			10	15	3	
Josh Kilgore				7	13						20	95		2			10	30	6	
Vira Kite		13									13	85		1			5	50	10	
Charlton Kittel									2	12	14	14								
Cameron Knox				1	1						2	50	4					63	8	11
Masara Kobayashi				1	3	1					5	21		1			5	65	13	
Maaloga Konelio	15		1								16	57	56	2			10	70	14	
Joe Kosiek			1	10							11	78		2			10	75	15	
Christopher Kuridrani	15										15	15	15	2			10	10	2	
Samuel Laffer					5	8	1				14	28								
Chris Lauano				3	12						15	15		8	1		42	42	8	1
Sian Lavea		15									15	35		4			20	50	10	
Sebastian Leavy								2	8		10	10		4			20	20	4	
Samuel Lee							5				5	5		1			5	5	1	
Tylar Eve Lemanu		16									16	29		1			5	15	3	
Sarah Lewis		11									11	52		3			15	95	17	5
Harry Ling										10	10	15		3			15	39	7	2
Benjamin Loff				6	2						8	8		2			10	20	4	

Name	1st Grade	Women	2nd Grade	3rd Grade	4th Grade	5th Grade	6th Grade	Colts 1	Colts 2	Colts 3	2021 Games	Career Games	Career 1st Grade Games	2021 Tries	2021 Conversions	2021 Penalties	2021 Points	Career Points	Career Tries	Career Goals
Harry Peter Logan									1	10	11	11		1			5	10	2	
Niven Longopoa	2		5								7	12	3	2			10	30	6	
Ethan Lucey								16			16	16		4			20	20	4	
Elli Mackay		15									15	44		14			70	175	35	
Matthew Mafi	15										15	15	15	2			10	10	2	
Jackson Mair					6	7	1				14	14		1			5	5	1	
Callum Maloney				3	9	4	8				24	24		5			25	54	10	2
Archie Marles								6	4		10	36						22	4	1
Luke Marnane				3	14	5					22	70		3			15	30	6	
Alastair McGahon										4	4	4								
Harry McGahon										9	9	9								
Byron McGovern								3	6	1	10	35						15	3	
Joshua Mckinnon						1	8				9	86		1			5	55	11	
Max Mee								7	13	1	21	21		2			10	10	2	
Jack Meehan				9	13	3	2				27	128		1	23	6	69	142	7	49
Harry Meka					3	9	11				23	23								
Lachlan Messery						5					5	70		1			5	59	10	4
Willem Michelmore									2		2	2								
Brent Mitchell						1					1	1								
Haine Moala	1		11	1							13	13	1	2			10	10	2	
Campbell Moller								15			15	16		3			15	15	3	
Luanna Moors		10									10	15		4			20	20	4	
Anna Nasalo		9									9	39		1			5	35	7	
Ben Neighbour							1				1	50						40	8	
Alapeta Lianola Ngauamo		11									11	11		2			10	10	2	
Maile Ngauamo	17		2								19	44	42	7			35	95	19	
Sepiuta Ngauamo		5									5	70		1			5	80	16	
Patrick Nicholson	15										15	121	66	3			15	216	42	3
Ben Nielsen									13	1	14	14		2			10	10	2	
Alexander Notting			10	2	1						13	120		1			5	25	5	
Liam O'Shea								6	11	4	21	30								
Paddy O'Toole						2	2				4	45						23	3	4
Kyle Panther-Martin					2	6	10				18	97		2			10	105	21	
Lachlan Paterson						2	1				3	95		1			5	80	16	
Blayke Pearson-Adams`								12	11		23	23								

Name	1st Grade	Women	2nd Grade	3rd Grade	4th Grade	5th Grade	6th Grade	Colts 1	Colts 2	Colts 3	2021 Games	Career Games	Career 1st Grade Games	2021 Tries	2021 Conversions	2021 Penalties	2021 Points	Career Points	Career Tries	Career Goals
Jonah Peseta-Williams							5				5	28						12	2	1
Halapio Peter			1					16			17	24		3			15	15	3	
Benjamin Phillips				6	6						12	107						103	20	1
Christopher Phillips							4				4	4		1			5	5	1	
Ryan Pitts					3	9					12	79			5		10	161	8	59
Angus Porteous					1	2	3				6	332	18					362	72	1
Thomas Pozzi			2	8							10	10		3			15	15	3	
Matthew Proellocks							4				4	13						7	1	1
Joshua Radford								7	3		10	10						5	1	
Josateki Radrodro				8	9						17	87		5			25	155	31	
Viliame Radrodro				5	9						14	125		2			10	165	33	
William Rafter					1	5	13				19	117		5			25	201	39	3
Solomoni Rasolea	1										1	10	10					20	4	
Vuanimasei Rasolea		3									3	42		2			10	150	30	
Douglas Rayment	9		14								23	71	11	2			10	137	27	1
Adrian Restell					1	3	4				8	137						5	1	
Louis Retzlaff- Chan Tung				5	8						13	36		2	14	3	47	106	9	28
Michael Richards	16										16	184	119	3			15	264	52	2
Nicholas Richards	5		13								18	140	29	3			15	100	20	
Tobias Riley										2	2	2								
Gus Rosanowski								16			16	16		5			25	25	5	
Murphy Rowe										8	8	13						5	1	
Zachary Russell-Sharam							10				10	10		1	1		7	14	2	2
Ethan Ryan										2	2	2								
Hayden Ryan				16							16	16		1	21	3	56	56	1	24
Alex Samoa	1										1	1	1							
Hilisha Samoa		13									13	13		3			15	15	3	
Joseph Scannell						1	3				4	4		1			5	10	2	
Gemma Schnaubelt		8									8	18		1			5	20	4	
Douglas Sgarbossa					2	3	4				9	28						5	1	
Joshua Sharman				2	7	4					13	13		2			10	10	2	
Nathan Shaw						4					4	86		1			5	65	13	
Matthew Shipp							3				3	29						41	2	15
Troy Simkin			7	6	1						14	185	48					265	53	
Sesole slade						1	4				5	129	2	5			25	297	52	16

Name	1st Grade	Women	2nd Grade	3rd Grade	4th Grade	5th Grade	6th Grade	Colts 1	Colts 2	Colts 3	2021 Games	Career Games	Career 1st Grade Games	2021 Tries	2021 Conversions	2021 Penalties	2021 Points	Career Points	Career Tries	Career Goals
tyra slade		16									16	46		4			20	45	9	
Daniel Smith					1	6	4				11	45						10	2	
Oliver Smith									12	8	20	23						10	2	
Shai Smith				1	4						5	25		1			5	20	4	
Thomas Smith				6	8	3					17	44		1			5	15	3	
Thomas Spencer			2	5							7	22		1			5	15	3	
Reid Stanbury					2	4	13				19	51		2			10	45	9	
Noah Sterling								1	6	4	11	32						25	5	
Thomas Stocks						1	5				6	12			2		4	13	1	4
Jacob Stower			7								7	69	3	1			5	60	12	
Latisha Stowers		4									4	4			2		4	4		2
Jack Straker	17										17	76	31					25	5	
Tuaina Taii Tualima	14										14	34	34	5			25	35	7	
Sharon Tapatuetoa		14									14	24		2			10	15	3	
Malakai Taulani								14	13		27	27		1			5	20	4	
April Tavita-Matavale		1									1	1								
Teti Tela	7										7	15	15	1			5	11	1	3
Lachlan Tenison-Woods								1	1		2	3								
Matthew Thomas			5	5							10	52		1			5	113	21	4
Brendan Thorn								1	8	5	14	14								
Marshal Tighe							1				1	7								
Thomas Toohey								12	8	1	21	21		1			5	15	3	
Wasie Toolis		15									15	63		5	1		27	124	24	2
Shawn Towndrow					10	5	1				16	16		3			15	15	3	
Mitchell Treleaven	9		6								15	53	18	4		1	23	164	25	17
Jack Treston						2	4				6	95						71	11	8
Patrick Trubshaw						2	8				10	200						188	30	19
Brendan Trudgen			2	8	1	1	1				13	108	3			1	3	310	16	107
Hamish Trudgen				16							16	86		2			10	46	8	3
Sean Trudgen			4	12							16	97		1			5	50	10	
Stuart Tualima								1	3		4	4								
Victor Tualima							6				6	22						5	1	
Kayla Tukuafu		7									7	68						35	7	
Logan Tunbridge							1				1	1								
Emosi Tuqiri	14										14	33	31					15	3	

Name	1st Grade	Women	2nd Grade	3rd Grade	4th Grade	5th Grade	6th Grade	Colts 1	Colts 2	Colts 3	2021 Games	Career Games	Career 1st Grade Games	2021 Tries	2021 Conversions	2021 Penalties	2021 Points	Career Points	Career Tries	Career Goals
Joshua Tuqiri			7	3							10	83	6	1			5	50	10	
Noa Tuqiri			7								7	7		2			10	10	2	
James Tuttle	5										5	5	5	1	2		9	9	1	2
Thomas Valentine								17	3		20	51		2			10	55	11	
Tessa Vaoga		10									10	35		1			5	57	11	1
Joseph Vary							6				6	6								
Josh Vuta	16										16	16	16	3			15	15	3	
Harrison Walker							9				9	9			2		4	4		2
Zachary Wallace			3	8							11	21						5	1	
Emori Waqavulagi	11		5								16	16	11	2	1		12	22	4	1
Amber Warburton		6									6	6		2			10	10	2	
Sebastian Ward	4							17			21	21	4	11	16		87	90	11	17
Alex Waugh									4	6	10	10								
William Waugh									4	9	13	13		1			5	10	2	
Isaac Weier			1	6	6	2	2				17	198	48	3			15	358	71	1
Declan Wellings				4	12	4					20	59		1			5	30	6	
Maximillian Wenck			5	4	1						10	65	4	1			5	146	28	3
Rory White									2	1	3	22								
Harrison Whitten								1	4		5	5								
Emily Wickham		16									16	16		2			10	10	2	
Thomas Williams					3	5	1				9	9								
Alec Wilson Hodge										4	4	4								
Rhys Wilson Hodge			5	15	1						21	49		2			10	20	4	
Brad Winchester			12	8							20	20		2			10	10	2	
Thomas Woolcock							1				1	51						25	5	
Harry Wright			3	7							10	39		3			15	95	8	26

# **Membership Report**

Total membership continued to be impacted by Covid19 compared with previous years. The table below shows membership movements over the past six years. With the success on the field of the most senior teams, and the development of new facilities at Ashgrove, numbers should return to pre-covid levels in 2022.

Year	Supporters	Couples	Senior Players	Junior Players	<b>Total Members</b>
2021	417	175	272	1021	1885
2020	295	145	232	913	1585
2019	457	179	312	1102	2050
2018	475	203	297	1028	2003
2017	531	161	305	1080	2077
2016	462	137	263	1036	1898

In 2021 the 272 Senior Players included 155 Grade, 31 Women and 86 Colts (Under 20)

The 1027 Junior Players include 864 Regular Under Age, 100 Modified Rugby players and 63 "Get into Rugby" players. The figure for Junior players in previous years only included Under Age players

### **Financial Report**

Financially, the Club is in a good position, despite the uncertainty of COVID-19 and we were fortunate not to have any home games cancelled throughout the year.

The main revenue items for the year include:

•	player fees	\$225k
•	memberships	\$38k
•	sponsorship	\$387k
•	canteen and merchandise	\$619k
•	events and fundraising	\$200k

Sponsorship remains a significant and consistent revenue item for the Club . We believe this level of sponsorship will continue into 2022 and I would like to take this opportunity to personally thank all sponsors for their ongoing support of our Club. GPS Rugby is not just a Club, it's a community and the ongoing support and generosity of our sponsors helps us to build, shape and maintain the family and community spirit from the juniors right through to the seniors.

The canteen rebounded well this year following a disruptive 2019 season. Merchandise sales were up with some great new gear on offer.

GPS remains at the forefront of Brisbane rugby clubs when it comes to staging special events. In 2021, we arranged a Sportsman's Lunch, Ladies Day, Golf Day, Country Races and hosted the Brisbane Rugby semifinals. Each of these events contributed to income which supports us to be a premier Club on and off the field. Again, I thank the wonderful staff and volunteers who work tirelessly to bring these events to life and for all the members who get behind them.

A grant of \$240,000 was received from the Queensland Government to commence the redevelopment of the Club complex. A further \$2.16M is expected to be received during 2022 as the redevelopment proceeds.

Supporters have offered contributions from their businesses to assist in reducing the construction and fit out costs. Further contributions of fittings and materials, such as paint, electrical items, landscaping, lighting etc, will also assist us to minimise costs meaning we can use the grant proceeds to build the best complex possible to continue supporting our teams and community.

Another Queensland Government grant of \$10,000 was received to assist with COVID-19 impacts. These were used to implement COVID safe practices, and we appreciate the diligence of members to sign in and comply as required.

In 2021, GPS commenced a scholarship scheme for selected under 20 players. This will be funded by donations from benefactors and supporters. The initial bequest of \$100,000 from the estate of Bob Armstrong provided significant impetus to the fund, however further gifts and bequests will consolidate this important attraction to the Club for young players. In 2021, the Club awarded \$20,000 in scholarships as noted earlier in this report.

Special thanks to our Office Manager, Colleen Murphy, for effectively managing the day-to-day running of the Club from a financial perspective, providing monthly updates to the Board, organising events, and ensuring all our suppliers are paid promptly.

David Orr Treasurer



# **Financial Statements**

GPS Rugby Club Inc ABN 16 218 641 302 For the year ended 31 October 2021

Prepared by HSPlus Accountants & Advisory



# **Contents**

- 3 Auditor's Report
- 4 Committee's Report
- 5 Income and Expenditure Statement
- 7 Assets and Liabilities Statement
- 9 Depreciation Schedule
- 12 Notes to the Financial Statements

Financial Statements GPS Rugby Club Inc Page 2 of 13



# **Auditor's Report**

# GPS Rugby Club Inc For the year ended 31 October 2021

#### Independent Auditors Report to the members of the Association

We have audited the accompanying financial report, being a special purpose financial report, of GPS Rugby Club Inc (the association), which comprises the committee's report, the assets and liabilities statement as at 31 October 2021, the income and expenditure statement for the year then ended, cash flow statement, notes comprising a summary of significant accounting policies and other explanatory information, and the certification by members of the committee on the annual statements giving a true and fair view of the financial position and performance of the association.

#### Committee's Responsibility for the Financial Report

The committee of GPS Rugby Club Inc is responsible for the preparation and fair presentation of the financial report, and has determined that the basis of preparation described in Note 1 is appropriate to meet the requirements of the Associations Corporations Act 1981 and is appropriate to meet the needs of the members. The committee's responsibility also includes such internal control as the committee determines is necessary to enable the preparation and fair presentation of a financial report that is free from material misstatement, whether due to fraud or error.

#### **Auditor's Responsibility**

Our responsibility is to express an opinion on the financial report based on our audit. We have conducted our audit in accordance with Australian Auditing Standards. Those standards require that we comply with relevant ethical requirements relating to audit engagements and plan and perform the audit to obtain reasonable assurance whether the financial report is free from material misstatement.

An audit involves performing procedures to obtain audit evidence about the amounts and disclosures in the financial report. The procedures selected depend on the auditor's judgment, including the assessment of the risks of material misstatement of the financial report, whether due to fraud or error. In making those risk assessments, the auditor considers internal control relevant to the association's preparation and fair presentation of the financial report, in order to design audit procedures that are appropriate in the circumstances, but not for the purpose of expressing an opinion on the effectiveness of the association's internal control. An audit also includes evaluating the appropriateness of accounting policies used and the reasonableness of accounting estimates made by the committee, as well as evaluating the overall presentation of the financial report.

We believe that the audit evidence we have obtained is sufficient and appropriate to provide a basis for our audit opinion.

#### Opinion

In our opinion, the financial report presents fairly, in all material respects, the financial position of GPS Rugby Club Inc as at 31 October 2021 and (of) its financial performance for the year then ended in accordance with the accounting policies described in Note 1 to the financial statements, and the requirements of the Associations Corporations Act 1981.

#### **Basis of Accounting and Restriction on Distribution**

Without modifying our opinion, we draw attention to Note 1 to the financial statements, which describes the basis of accounting. The financial report has been prepared to assist GPS Rugby Club Inc to meet the requirements of the Associations Corporations Act 1981. As a result, the financial report may not be suitable for another purpose.

Auditor's	sign	ature: J	ohn Stu	bbings		
Auditor's	add	ress: 1/1	191 Mus	grave Ro	d, RED I	HILL
Dated:	/	/				



# **Committee's Report**

# GPS Rugby Club Inc For the year ended 31 October 2021

#### **Committee's Report**

Your committee members submit the financial report of GPS Rugby Club Inc for the financial year ended 31 October 2021.

#### **Committee Members**

The names of committee members throughout the year and at the date of this report are:

Committee Member	Role
Darren Dowse	Treasurer
Michael Taylor	President
Liza Hammond	Secretary

#### **Principal Activities**

The principal activities of the association during the financial year were: Provide the community with a non-profit Rugby Union Association.

#### **Significant Changes**

Within the 2020 Financial year, the season was severely impacted by the restrictions surrounding COVID-19. The association was able to gain access to the government subsidies available during this time.

#### **Operating Result**

The profit from ordinary activities after providing for income tax for the financial year amounted to, as per below:

Year Ended 31 October 2021	Year Ended 31 October 2020	
\$ 276,766.00	\$59,120.00	

Signed in accordance with a resolution of the Members of the Committee on:

Michael	Taylor	(Presid	ent)
Date	/	/	
Darren I	Dowse	Treasu	rer)
Date	/	/	

Financial Statements GPS Rugby Club Inc Page 4 of 13



# **Income and Expenditure Statement**

# GPS Rugby Club Inc For the year ended 31 October 2021

Merchandise Sales         197,450         139,194           Total Trading Income         619,329         323,313           Cost of Sales         Purchases           Opening Stock         76,717         87,421           Purchases         233,560         90,917           Canteen Purchases         233,560         90,917           Canteen Wages         11,038         3,793           Merchandise Purchases         470,534         222,316           Closing Stock         (66,110)         (76,717, 76,717, 76,717         75,712         75,712         75,712         75,712         75,717         75,712		2021	2020
Carteen Sales         421,880         184,118           Merchandise Sales         197,450         139,323           Total Irading Income         619,329         323,313           Cost of Sales         Cost of Sales           Opening Stock         76,717         87,421           Purchases         2           Canteen Purchases         233,560         39,911           Merchandise Purchases         11,038         3,979           Merchandise Purchases         11,038         3,979           Merchandise Purchases         225,936         127,001           Total Druchase         470,34         223,316           Closing Stock         (66,110)         (76,717, 76,717           Total Cost of Sales         481,142         233,014           Frading Profit         138,188         90,296           Other Income         225,259         209,576           Sponsorship Income         293,376         226,786           Grants & Bonuses         250,110         21,922           Functions & Fundralsing         201,12         21,922           Functions & Fundralsing         9,836         68,661           Contra Sponsorship         9,23         68,866 <tr< th=""><th>ncome</th><th></th><th></th></tr<>	ncome		
Merchandise Sales         197,450         139,194           Total Trading Income         619,329         323,313           Total Income         619,329         323,313           Cost of Sales           Upening Stock         76,717         87,421           Purchases           Canteen Purchases         233,560         90,917           Canteen Wages         11,038         3,793           Merchandise Purchases         470,534         222,196           Closing Stock         (66,110)         (76,717, 70,717, 70,712           Total Cost of Sales         481,142         233,044           Frading Profit         138,188         90,295           Other Income         293,376         226,786           Sponsorship Income         293,376         226,786           Grants & Enudraising         201,101         1,172           Contra Sponsorship         94,226         59,133           Interest received         88         245           Other income         19,13         65,656           Other income - ATO JobKeeper         9,838         66,656           Other income - ATO JobKeeper         9,838         66,656           Other income	Trading Income		
Total Irading Income         619,329         323,313           Total Income         619,329         323,313           Cost of Sales         Opening Stock         76,717         87,421           Purchases         Usages           Canteen Purchases         233,560         209,011           Canteen Wages         11,038         3,792           Merchandise Purchases         225,936         127,003           Total Purchases         470,534         222,310           Closing Stock         (66,110)         (76,717, 10,102         70,102		421,880	184,119
Cost of Sales         Cogning Stock         76,717         87,422           Purchases         233,560         90,917           Canteen Purchases         11,033         37,922           Canteen Wages         11,033         37,922           Merchandise Purchases         225,936         127,906           Total Purchases         470,534         222,316           Closing Stock         (66,110)         (76,717,76,112)           Total Cost of Sales         481,142         233,014           Trading Profit         138,188         90,285           Obstact Income         293,376         226,786           Sponsorship Income         293,376         226,786           Contral Sa Bonuses         250,110         101,313           Contral Income - ATO JobKeeper         98,111         65,656           Other Income - ATO JobKeeper         98,111         65,656           Other Income - Cashflow Booster         8,836         68,866           Total Other Income - Cashflow Booster         8,836         68,866      <	Merchandise Sales	197,450	139,194
Cost of Sales           Opening Stock         76,717         87,421           Purchases         233,500         90,917           Canteen Wages         11,038         3,797           Merchandise Purchases         225,936         127,601           Total Purchases         470,534         222,310           Closing Stock         (66,110)         (76,717,701           Total Cost of Sales         481,142         233,014           Crading Profit         138,188         90,295           Other Income         293,376         226,786           Sponsorship Income         293,376         226,786           Grants & Bonuses         250,110         21,922           Functions & Fundraising         200,122         201,131           Interest received         80         24           Other income         98,111         66,656           Other income - ATO Jobkeeper         98,111         66,656           Other income - ATO Jobkeeper         98,000         6,644           Other income - ATO Jobkeeper         98,000         6,644           Other income - ATO Jobkeeper         98,000         6,645           Other income - ATO Jobkeeper         98,000         6,645	Total Trading Income	619,329	323,313
Opening Stock         76,717         87,421           Purchases         233,560         90,917           Canteen Purchases         233,560         90,917           Canteen Runchases         233,560         90,917           Merchandise Purchases         25,936         127,601           Total Purchases         470,534         222,310           Closing Stock         (66,110)         (76,717           Total Cost of Sales         481,142         233,014           Trading Profit         138,188         90,295           Other Income         255,250         209,676           Sponsorship Income         293,376         226,786           Grants & Bonuses         250,110         21,922           Functions & Fundraising         200,142         21,922           Functions & Fundraising         200,142         21,923           Interest received         80         24           Other income         98,111         66,654           Other income - Albiflow Booster         9,818         68,865           Total Other Income - Albiflow Booster         9,838         68,865           Total Other Income - Albiflow Booster         3,009,421         92,295           Expenses         4	Total Income	619,329	323,313
Purchases         233,560         90,917           Canteen Purchases         11,038         3,797           Merchandise Purchases         225,936         127,601           Total Purchases         470,534         222,310           Closing Stock         (66,110)         (76,717,77           Total Cost of Sales         481,142         233,014           Poter Income           Registration Fees         225,250         209,676           Grants & Bonuses         250,110         21,922           Functions & Fundraising         200,12         101,315           Contra Sponsorship         94,326         59,135           Interest received         80         24           Other income         98,111         66,654           Other income - ATO JobKeeper         98,00         68,865           Total Other Income         1,309,421         322,895	Cost of Sales		
Canteen Purchases         233,560         90,917           Canteen Wages         11,038         3,797           Merchandise Purchases         225,936         127,600           Total Purchases         470,534         222,310           Closing Stock         (66,110)         (76,717           Total Cost of Sales         481,142         233,014           Trading Profit         138,188         90,295           Other Income         200,257         209,676           Registration Fees         225,250         209,676           Grants & Bonuses         250,110         21,922           Functions & Fundraising         200,142         101,315           Contra Sponsorship         94,326         59,135           Interest received         80         244           Other income         98,111         66,654           Other income - ATO JobKeeper         -         78,000           Other income - Cashflow Booster         9,838         68,865           Total Other Income         1,171,234         832,600           Fotal Income         1,271,234         832,600           Fotal Other Income         1,272,237         2,273,200           Fotal Other Income         1,272,200	Opening Stock	76,717	87,421
Canteen Wages         11,038         3,795           Merchandise Purchases         225,336         127,601           Total Purchases         470,534         222,310           Closing Stock         (66,110)         (76,717)           Total Cost of Sales         481,142         233,014           Trading Profit         138,188         90,295           Other Income         225,250         209,676           Registration Fees         225,250         209,676           Sponsorship Income         293,376         226,786           Grants & Bonuses         250,110         21,922           Functions & Fundraising         200,142         101,319           Contra Sponsorship         94,326         59,135           Interest received         80         24           Other Income         98,111         66,654           Other Income - ATO JobKeeper         98,318         68,863           Total Other Income         1,309,421         922,895           Expenses         200         4,400           Advertising and promotion         9,175         5,135           Bad Debts         6,606         11,625           Bank Fees And Charges         2,000         -      <	Purchases		
Merchandise Purchases         225,936         127,601           Total Purchases         470,534         222,316           Closing Stock         (66,110)         (76,717,70           Total Cost of Sales         481,142         233,014           Trading Profit         138,188         90,295           Other Income         225,250         209,676           Sponsorship Income         223,376         226,720           Grants & Bonuses         250,110         21,922           Functions & Fundraising         200,142         101,315           Contra Sponsorship         94,326         59,133           Interest received         80         245           Other Income         98,111         66,555           Other Income -ATO JobKeeper         9,838         68,656           Other Income -ATO JobKeeper         9,838         68,656           Total Other Income         1,171,234         832,600           Fotal Income         1,309,421         92,898           Expenses         2         2           Expenses         3         3         6,666           Expenses         3         3         6,606         11,625           Expenses         3 <th< td=""><td>Canteen Purchases</td><td>233,560</td><td>90,917</td></th<>	Canteen Purchases	233,560	90,917
Total Purchases         470,534         222,310           Closing Stock         (66,10)         (76,717,77           Total Cost of Sales         481,142         233,014           Trading Profit         138,188         90,295           Other Income         285,250         209,676           Registration Fees         225,250         209,676           Sponsorship Income         293,376         226,786           Grants & Bonuses         250,110         21,922           Functions & Fundraising         200,142         101,315           Contra Sponsorship         94,326         59,133           Interest received         80         245           Other income         98,111         66,654           Other income - ATO JobKeeper         -         78,000           Other income - Cashflow Booster         9,838         68,865           Total Other Income         1,171,234         832,600           Fotal Income         1,309,421         922,895           Expenses         2         2           Accountancy         8,000         6,644           Advertising and promotion         9,175         5,135           Bad Debts         6,606         11,622	Canteen Wages	11,038	3,792
Closing Stock         (66,110)         (76,717           Total Cost of Sales         481,142         233,014           Trading Profit         138,188         90,295           Other Income         2         209,676           Registration Fees         225,250         209,678           Sponsorship Income         293,376         226,786           Grants & Bonuses         250,110         21,922           Functions & Fundraising         200,142         101,315           Contra Sponsorship         94,326         59,135           Interest received         80         245           Other Income         98,111         66,654           Other Income - ATO JobKeeper         9,838         68,865           Total Other Income         1,171,234         832,600           Total Other Income         1,171,234         832,600           Forest         8,000         6,644           Advertising and promotion         9,175         5,135           Bad Debts         6,606         11,625           Bad Debts         6,606         11,625           Cockhing Expenses         147,233         62,993           Colts Scholarships         20,000	Merchandise Purchases	225,936	127,601
Total Cost of Sales         481,142         233,014           Trading Profit         138,188         90,925           Other Income         255,250         209,676           Registration Fees         225,250         209,676           Sponsorship Income         293,376         226,786           Grants & Bonuses         250,110         21,922           Functions & Fundraising         200,142         101,312           Contra Sponsorship         94,326         59,133           Interest received         80         24           Other Income         98,111         66,654           Other Income - ATO JobKeeper         -         78,000           Other Income         9,838         68,863           Total Other Income         1,309,421         922,895           Expenses         -         200,000           Advertising and promotion         9,175         5,132           Bad Debts         6,606         11,622           Bank Fees And Charges         6,606         11,622           Coaching Expenses         147,233         62,991           Colts Scholarships         20,000         -           Computer Expense         88         1,967	Total Purchases	470,534	222,310
Frading Profit         138,188         90,295           Other Income         225,250         209,676           Registration Fees         225,250         209,676           Sponsorship Income         293,376         226,786           Grants & Bonuses         250,110         21,922           Functions & Fundraising         200,142         101,315           Contra Sponsorship         49,326         59,135           Interest received         80         24           Other income         98,111         66,654           Other Income - ATO JobKeeper         -         78,000           Other income - Cashflow Booster         9,838         68,665           Total Other Income         1,309,421         922,895           Fotal Income         1,309,421         922,895           Expenses         80         6,644           Advertising and promotion         9,175         5,134           Bad Debts         6,606         11,625           Bank Fees And Charges         -         20           Coaching Expenses         147,233         62,991           Colts Scholarships         20,000         -           Computer Expense         884         1,967	Closing Stock	(66,110)	(76,717)
Dther Income           Registration Fees         225,250         209,676           Sponsorship Income         293,376         226,786           Grants & Bonuses         250,110         21,922           Functions & Fundraising         200,142         101,312           Contra Sponsorship         94,326         59,133           Interest received         80         245           Other income         98,111         66,654           Other Income - ATO JobKeeper         -         78,000           Other Income - Cashflow Booster         9,838         68,863           Total Other Income         1,171,234         832,600           Fotal Income         1,309,421         922,895           Expenses         -         4,604           Advertising and promotion         9,175         5,135           Bad Debts         6,606         11,625           Bank Fees And Charges         -         20           Coaching Expenses         147,233         62,991           Colts Scholarships         20,000         -           Computer Expense         884         1,967           Depreciation         108,803         116,707	Total Cost of Sales	481,142	233,014
Registration Fees         225,250         209,676           Sponsorship Income         293,376         226,786           Grants & Bonuses         250,110         21,922           Functions & Fundraising         200,142         101,319           Contra Sponsorship         94,326         59,133           Interest received         80         245           Other Income         98,111         66,654           Other Income - ATO JobKeeper         -         78,000           Other Income - Cashflow Booster         9,838         68,863           Total Other Income         1,717,234         832,600           Fotal Income         1,309,421         922,895           Expenses         2         4           Advertising and promotion         9,175         5,135           Bad Debts         6,606         11,625           Bank Fees And Charges         -         20           Coaching Expenses         147,233         62,991           Colts Scholarships         20,000         -           Computer Expense         884         1,967           Depreciation         108,803         116,707	Frading Profit	138,188	90,299
Sponsorship Income         293,376         226,786           Grants & Bonuses         250,110         21,922           Functions & Fundraising         200,142         101,319           Contra Sponsorship         94,326         59,135           Interest received         80         245           Other Income         98,111         66,654           Other Income - ATO JobKeeper         -         78,000           Other Income - Cashflow Booster         9,838         68,865           Total Other Income         1,171,234         832,600           Foxenses         -         20,000           Advertising and promotion         9,175         5,135           Bad Debts         6,606         11,625           Bank Fees And Charges         -         20           Coaching Expenses         147,233         62,991           Colts Scholarships         20,000         -           Computer Expense         884         1,967           Depreciation         108,803         116,707			
Grants & Bonuses         250,110         21,922           Functions & Fundraising         200,142         101,319           Contra Sponsorship         94,326         59,135           Interest received         80         245           Other income         98,111         66,654           Other Income - ATO JobKeeper         -         78,000           Other income - Cashflow Booster         9,838         68,865           Total Other Income         1,171,234         832,600           Fexpenses         -         20,000           Expenses         8,000         6,644           Advertising and promotion         9,175         5,135           Bad Debts         6,606         11,625           Bank Fees And Charges         -         20           Coaching Expenses         147,233         62,991           Colts Scholarships         20,000         -           Computer Expense         884         1,967           Depreciation         108,803         116,707	Registration Fees	225,250	209,676
Functions & Fundraising         200,142         101,315           Contra Sponsorship         94,326         59,135           Interest received         80         245           Other income         98,111         66,654           Other Income - ATO JobKeeper         -         78,000           Other income - Cashflow Booster         9,838         68,863           Total Other Income         1,171,234         832,600           Fotal Income         1,309,421         922,895           Expenses         -         4           Accountancy         8,000         6,644           Advertising and promotion         9,175         5,135           Bad Debts         6,606         11,625           Bank Fees And Charges         -         20           Coaching Expenses         147,233         62,991           Cotts Scholarships         20,000         -           Computer Expense         884         1,967           Depreciation         108,803         116,707	Sponsorship Income	293,376	226,786
Contra Sponsorship         94,326         59,135           Interest received         80         245           Other income         98,111         66,654           Other Income - ATO JobKeeper         -         78,000           Other income - Cashflow Booster         9,838         68,863           Total Other Income         1,171,234         832,600           Fotal Income         1,309,421         922,895           Expenses         -         20           Advertising and promotion         9,175         5,135           Bad Debts         6,606         11,625           Bank Fees And Charges         -         20           Coaching Expenses         147,233         62,991           Colts Scholarships         20,000         -           Computer Expense         884         1,967           Depreciation         108,803         116,707	Grants & Bonuses	250,110	21,922
Interest received         80         245           Other income         98,111         66,654           Other Income - ATO JobKeeper         -         78,000           Other income - Cashflow Booster         9,838         68,863           Total Other Income         1,171,234         832,600           Total Income         1,309,421         922,895           Expenses         -         20           Accountancy         8,000         6,644           Advertising and promotion         9,175         5,135           Bad Debts         6,606         11,625           Bank Fees And Charges         -         20           Coaching Expenses         147,233         62,991           Colts Scholarships         20,000         -           Computer Expense         884         1,967           Depreciation         108,803         116,707	Functions & Fundraising	200,142	101,319
Other income         98,111         66,654           Other Income - ATO JobKeeper         -         78,000           Other income - Cashflow Booster         9,838         68,863           Total Other Income         1,171,234         832,600           Expenses         -         20,000         6,644           Accountancy         8,000         6,644         6,606         11,625           Bad Debts         6,606         11,625         6,606         11,625           Bank Fees And Charges         -         20           Coaching Expenses         147,233         62,991           Colts Scholarships         20,000         -           Computer Expense         884         1,967           Depreciation         108,803         116,707	Contra Sponsorship	94,326	59,135
Other Income - ATO JobKeeper         - 78,000           Other income - Cashflow Booster         9,838         68,863           Total Other Income         1,171,234         832,600           Fotal Income         1,309,421         922,899           Expenses         - 200         6,644           Advertising and promotion         9,175         5,135           Bad Debts         6,606         11,625           Bank Fees And Charges         - 20           Coaching Expenses         147,233         62,991           Colts Scholarships         20,000         -           Computer Expense         884         1,967           Depreciation         108,803         116,707	Interest received	80	245
Other income - Cashflow Booster         9,838         68,863           Total Other Income         1,171,234         832,600           Fotal Income         1,309,421         922,895           Expenses         8,000         6,644           Accountancy         8,000         6,644           Advertising and promotion         9,175         5,135           Bad Debts         6,606         11,625           Bank Fees And Charges         -         20           Coaching Expenses         147,233         62,991           Colts Scholarships         20,000         -           Computer Expense         884         1,967           Depreciation         108,803         116,707	Other income	98,111	66,654
Total Other Income         1,171,234         832,600           Fotal Income         1,309,421         922,899           Expenses         8,000         6,644           Advertising and promotion         9,175         5,135           Bad Debts         6,606         11,625           Bank Fees And Charges         -         20           Coaching Expenses         147,233         62,991           Colts Scholarships         20,000         -           Computer Expense         884         1,967           Depreciation         108,803         116,707	Other Income - ATO JobKeeper	-	78,000
Fotal Income         1,309,421         922,899           Expenses         8,000         6,644           Accountancy         8,000         6,644           Advertising and promotion         9,175         5,135           Bad Debts         6,606         11,625           Bank Fees And Charges         -         20           Coaching Expenses         147,233         62,991           Colts Scholarships         20,000         -           Computer Expense         884         1,967           Depreciation         108,803         116,707	Other income - Cashflow Booster	9,838	68,863
Expenses       8,000       6,644         Accountancy       8,000       6,644         Advertising and promotion       9,175       5,135         Bad Debts       6,606       11,625         Bank Fees And Charges       -       20         Coaching Expenses       147,233       62,991         Colts Scholarships       20,000       -         Computer Expense       884       1,967         Depreciation       108,803       116,707	Total Other Income	1,171,234	832,600
Accountancy         8,000         6,644           Advertising and promotion         9,175         5,135           Bad Debts         6,606         11,625           Bank Fees And Charges         -         20           Coaching Expenses         147,233         62,991           Colts Scholarships         20,000         -           Computer Expense         884         1,967           Depreciation         108,803         116,707	Fotal Income	1,309,421	922,899
Advertising and promotion         9,175         5,135           Bad Debts         6,606         11,625           Bank Fees And Charges         -         20           Coaching Expenses         147,233         62,991           Colts Scholarships         20,000         -           Computer Expense         884         1,967           Depreciation         108,803         116,707	Expenses		
Bad Debts         6,606         11,625           Bank Fees And Charges         -         20           Coaching Expenses         147,233         62,991           Colts Scholarships         20,000         -           Computer Expense         884         1,967           Depreciation         108,803         116,707	Accountancy	8,000	6,644
Bank Fees And Charges         -         20           Coaching Expenses         147,233         62,991           Colts Scholarships         20,000         -           Computer Expense         884         1,967           Depreciation         108,803         116,707	Advertising and promotion	9,175	5,135
Coaching Expenses         147,233         62,991           Colts Scholarships         20,000         -           Computer Expense         884         1,967           Depreciation         108,803         116,707	Bad Debts	6,606	11,625
Colts Scholarships         20,000	Bank Fees And Charges	-	20
Computer Expense         884         1,967           Depreciation         108,803         116,707	Coaching Expenses	147,233	62,991
Depreciation 108,803 116,707	Colts Scholarships	20,000	-
	Computer Expense	884	1,967
Equipment < \$1,000 4,990 6,108	Depreciation	108,803	116,707
	Equipment <\$1,000	4,990	6,108

The accompanying notes form part of these financial statements. These statements should be read in conjunction with the attached compilation report.

Financial Statements GPS Rugby Club Inc Page 5 of 13



	2021	202
Face 0 showers	7,000	4.03
Fees & charges	7,800	4,03
Fringe Benefits Tax	1,727	(877
Functions & Events	154,045	45,434
General Expenses	1,794	5,90
Grounds Operating Costs	64,489	70,248
Jerseys & Apparel	59,536	58,463
Insurance	13,375	12,194
Laundry	4,145	2,155
Legal Expenses	10,000	
Medical Contractor Payments	48,609	25,53
Photography and Trophies	18,455	9,572
Printing & stationery	7,053	7,05
Sponsorship Service fees	31,796	22,343
Staff amenities	2,150	4,815
Subscriptions	1,639	1,382
Employment Entitlement	(8,794)	2,158
Superannuation	23,574	30,990
Telephone	3,954	5,549
Wages	280,130	343,487
Workcover Expense	1,488	2,142
Total Expenses	1,032,656	863,779
rofit From Ordinary Activities Before Income Tax	276,766	59,120
et Profit Attributable to the Association	276,766	59,120
xtraordinary Income		
Donations/ Bequests	100,000	
Total Extraordinary Income	100,000	
otal Changes in Equity of the Association	376,766	59,120

The accompanying notes form part of these financial statements. These statements should be read in conjunction with the attached compilation report.

Financial Statements | GPS Rugby Club Inc



# **Assets and Liabilities Statement**

# GPS Rugby Club Inc As at 31 October 2021

Westpac #3156         401,628         451,55           Westpac #316         1,056         2,99           Westpac #317         100,004         192,108           Westpac #627         100,0004         3,148         3,14           Total Cash and Cash Equivalents         841,737         477,04           Trade and Other Receivables         41,220         17,38           Total Trade and Other Receivables         41,220         17,38           Inventories         41,220         17,38           Stock on Hand         66,109         76,71           Stock on Hand - Team Wear         103,371         39,50           Total Inventories         170,081         170,21           Current Tax Assets         65T Paid         1,258         4,27           GST Collected         (7,841)         (5,463         65T Paid         1,258         4,77           GST Collected         (7,841)         (5,463         65T Paid         1,273         677,04           Collected         (7,841)         (5,663         65T Paid         1,273         677,04           Collected         (7,841)         (5,663         65T Paid         1,273		31 OCT 2021	31 OCT 2020
Cash and Cash Equivalents         143,794         19,34           Westpac ##162         143,794         401,628         451,59           Westpac ##189         401,628         451,59           Westpac #8116         1,056         2,99           Westpac #8109         192,108         100,004           Cash on hand         3,148         3,14           Total Cash and Cash Equivalents         341,737         477,04           Trade and Other Receivables         41,220         17,38           Inventories         41,220         17,38           Inventories         103,971         93,50           Stock on Hand         66,109         76,71           Stock on Hand - Team Wear         103,971         93,50           Total Inventories         170,081         170,21           Current Tax Assets         12,583         4,27           GST Cale Inventories         12,583         4,27           GST Cale Inventories         13,799         13,58           Total Current Tax Assets         1,071,578         677,04           Property, Plant and Equipment         1,071,578         677,04           Property, Plant and Equipm	ssets		
Westpac ##182         143,794         19,34           Westpac ##189         401,628         451,55           Westpac #3116         1,056         2,99           Westpac #021         100,004         2,29           Cash on hand         3,148         3,14           Total Cash and Cash Equivalents         841,737         477,04           Trade bebtors         41,220         17,38           Total Trade and Other Receivables         41,220         17,38           Inventories           Stock on Hand         66,109         76,71           Stock on Hand         66,109         76,71           Stock on Hand         66,109         71,73           Stock on Hand         66,109         71,72           Stock on Hand         67,081         170,21           Current Tax Assets         170,081         170,21           Current Tax Assets         170,081         170,21           Current Tax Assets         12,583         4,27           GST Clearing         13,799         13,589           Total Current Assets         18,541         12,39           Total Current Assets         1,071,578         677,04 <t< td=""><td>Current Assets</td><td></td><td></td></t<>	Current Assets		
Westpac #316         1,066         2,99           Westpac #3116         1,066         2,99           Westpac #3116         100,004         192,108           Westpac #2021         100,004         3,148         3,14           Cash on hand         3,148         3,14         747,04           Trade and Other Receivables         Trade Debtors         41,220         17,38           Total Trade and Other Receivables         41,220         17,38           Inventories         Stock on Hand         66,109         76,71           Stock on Hand - Feam Wear         103,371         33,50           Total Inventories         170,081         170,21           Current Tax Assets         65 TPaid         12,583         4,27           GST Collected         (7,841)         (5,663)         65 TCalcaring         13,799         13,58           Total Current Tax Assets         1,071,578         677,04           Non-Current Assets         1,071,578         677,04           Non-Current Assets         1,071,578         677,04           Property, Plant and Equipment         1         1,667,373         1,677,54           Buildings -	Cash and Cash Equivalents		
Westpac #199         192,108           Westpac #021         100,004           Cash on hand         3,148         3,14           Total Cash and Cash Equivalents         841,737         477,04           Trade Debtors         41,220         17,38           Total Trade and Other Receivables         41,220         17,38           Inventories           Stock on Hand         66,109         76,71           Stock on Hand         66,109         76,71           Stock on Hand         103,971         39,50           Total Inventories         103,971         39,50           Current Tax Assets         103,971         65,72           GST Collected         (7,841)         6,46           GST Collected         (7,841)         6,46           GST Collected         1,071,578         677,04           Total Current Assets         18,541         12,39           Total Current Assets         18,541         12,39           Total Current Assets         185,136         185,13           Buildings - at Cost         185,136         185,13           Buildings - at Cost         1,607,373         1,607,37           Less: Accu	Westpac ##162	143,794	19,346
Westpac #109         192,108           Westpac #021         100,004           Cash on hand         3,148         3,14           Total Cash and Cash Equivalents         841,737         477,04           Trade Debtors         41,220         17,38           Total Trade and Other Receivables         41,220         17,38           Inventories           Stock on Hand         66,109         76,71           Stock on Hand - Team Wear         103,971         33,50           Total Inventories         170,081         170,21           Current Tax Assets         2         4,27           GST Paid         12,583         4,27           GST Collected         (7,841)         (5,462)           GST Collected         (7,841)         16,546           GST Collected         (7,841)         12,39           Total Current Tax Assets         1,671,578         677,04           Non-Current Assets         1,671,578         677,04           Non-Current Assets         1,671,778         677,04           Pospity, Plant and Equipment         1         1,671,373         1,677,37           Less: Accumulated depreciation (2829)         (754,318)	Westpac ##189	401,628	451,553
Westpac #021         100,004           Cash on hand         3,148         3,147           Total Cash and Cash Equivalents         841,737         477,04           Trade and Other Receivables           Trade Debtors         41,220         17,38           Total Trade and Other Receivables         41,220         17,38           Inventories           Stock on Hand         66,109         76,71           Stock on Hand - Team Wear         103,971         33,50           Total Inventories         170,081         170,21           Current Tax Assets         4,27         4,27           GST Paid         12,583         4,27           GST Clearing         13,799         13,58           GST Clearing         13,799         13,58           Total Current Tax Assets         18,541         12,39           Total Current Assets         18,541         12,39           Total Current Assets         185,136         677,04           Property, Plant and Equipment           Pawillion - at cost         185,136         185,13         185,13         16,07,373         1,607,373         1,607,373         1,607,373 <td>Westpac #3116</td> <td>1,056</td> <td>2,996</td>	Westpac #3116	1,056	2,996
Cash on hand         3,148         3,148           Total Cash and Cash Equivalents         841,737         477,04           Trade Debtors         41,200         17,38           Total Trade and Other Receivables         41,200         17,38           Inventories           Stock on Hand         66,109         76,71           Stock on Hand - Team Wear         103,971         93,50           Total Inventories         170,081         170,21           Current Tax Assets           GST Paid         12,583         4,27           GST Collected         (7,841)         (5,463           GST Collected         (7,841)         (5,463)           Total Current Assets         1,071,518	Westpac #109	192,108	-
Total Cash and Cash Equivalents         841,737         477,04           Trade and Other Receivables         41,220         17,38           Total Trade and Other Receivables         41,220         17,38           Inventories           Stock on Hand         66,109         76,71           Stock on Hand - Team Wear         103,971         93,50           Total Inventories         170,81         170,21           Current Tax Assets           GST Paid         12,583         4,27           GST Collected         (7,841)         (5,663)           GST Clearing         13,799         13,58           Total Current Assets         18,541         12,39           Total Current Assets         18,513         185,13           Buildings of Ground Improv	Westpac #021	100,004	-
Trade and Other Receivables         41,220         17,38           Total Trade and Other Receivables         41,220         17,38           Inventories         Stock on Hand         66,109         76,71           Stock on Hand - Team Wear         103,971         93,50           Total Inventories         170,081         170,21           Current Tax Assets         8         4,27           GST Paid         12,583         4,27           GST Collected         (7,841)         5,463           GST Clearing         13,799         13,58           Total Current Assets         18,513         677,04           Non-Current Assets         1,071,578         677,04           Non-Current Assets         1,071,578         677,04           Non-Current Assets         1,071,578         677,04           Property, Plant and Equipment         1 <td>Cash on hand</td> <td>3,148</td> <td>3,148</td>	Cash on hand	3,148	3,148
Trade Debtors         41,220         17,38           Total Trade and Other Receivables         41,220         17,38           Inventories         Stock on Hand         66,109         76,71           Stock on Hand - Team Wear         103,971         93,50           Total Inventories         170,081         170,21           Current Tax Assets         8         4,27           GST Paid         12,583         4,27           GST Collected         (7,841)         5,463           GST Clearing         13,799         13,581           Total Current Assets         18,514         12,39           Total Current Assets         1,071,578         677,04           Non-Current Asse	Total Cash and Cash Equivalents	841,737	477,043
Total Trade and Other Receivables         41,220         17,38           Inventories         Stock on Hand         66,109         76,71           Stock on Hand - Team Wear         103,971         93,50           Total Inventories         170,081         170,21           Current Tax Assets         Stock on Hand - Team Wear         103,971         93,50           GST Paid         12,583         4,27           GST Collected         (7,841)         (5,463           GST Clearing         13,799         13,58           Total Current Assets         18,541         12,39           Total Current Assets         18,541         12,39           Total Current Assets         1,071,578         677,04           Non-Current Assets         8         1,071,578         677,04           Non-Current Assets         185,136         185,13 <td>Trade and Other Receivables</td> <td></td> <td></td>	Trade and Other Receivables		
Name	Trade Debtors	41,220	17,384
Stock on Hand         66,199         76,711           Stock on Hand - Team Wear         103,971         93,50           Total Inventories         170,081         170,213           Current Tax Assets         Stock on Hand         12,583         4,27           GST Paid         12,583         4,27           GST Collected         (7,841)         (5,463           GST Clearing         13,799         13,58           Total Current Assets         18,541         12,39           Total Current Assets         1,071,578         677,04           Non-Current Assets         Property, Plant and Equipment         185,136         185,136           Pavillion - at cost         185,136         185,136         185,136           Buildings - at Cost         109,710         109,710         109,710           Building & Ground Improvements - at cost         1,607,373	Total Trade and Other Receivables	41,220	17,384
Stock on Hand - Team Wear         103,971         93,50           Total Inventories         170,081         170,21           Current Tax Assets         ST Paid         12,583         4,77           GST Paid         13,799         13,58         4,77           GST Clearing         13,799         13,58         10,71         10,70 <t< td=""><td>Inventories</td><td></td><td></td></t<>	Inventories		
Total Inventories         170,21           Current Tax Assets         Corrent Tax Assets           GST Paid         12,583         4,27           GST Collected         (7,841)         (5,463           GST Clearing         13,799         13,589           Total Current Tax Assets         18,541         12,39           Total Current Assets           Property, Plant and Equipment           Pavillion - at cost         185,136         185,136           Buildings - at Cost         109,710         109,710           Building & Ground Improvements - at cost         1,607,373         1,607,373           Less: Accumulated depreciation (2829)         (754,318)         (659,816           Leasehold improvements         447,326         447,326           Furniture & Fittings         47,159         47,159           Less: Accumulated depreciation (2834)         (14,700)         (14,227           General Plant & Equipment         112,402         112,402           Less: Accumulated depreciation (2869)         (43,925)         (37,718           Computers & Software         36,705         36,70           Less: Accumulated amortisation         (24,478)         (22,694           Ground Equipment - at cost		66,109	76,717
Current Tax Assets           GST Paid         12,583         4,27           GST Collected         (7,841)         (5,463           GST Clearing         13,799         13,58           Total Current Tax Assets         1,071,578         677,04           Non-Current Assets           Property, Plant and Equipment           Pavillion - at cost         185,136         185,136           Buildings - at Cost         109,710         109,710           Building & Ground Improvements - at cost         1,607,373         1,607,373           Less: Accumulated depreciation (2829)         (754,318)         (659,816           Leasehold improvements         447,326         447,32           Furniture & Fittings         47,159         47,159           Less: Accumulated depreciation (2834)         (14,700)         (14,227           General Plant & Equipment         112,402         112,402           Less: Accumulated depreciation (2869)         (43,925)         (37,718           Computers & Software         36,705         36,705           Less: Accumulated amortisation         (24,478)         (22,694           Ground Equipment - at cost         153,635         153,635           Less: Accumulated depreciation (		<u> </u>	93,501
GST Paid         12,583         4,27           GST Collected         (7,841)         (5,463           GST Clearing         13,799         13,58           Total Current Tax Assets         18,541         12,39           Total Current Assets           Property, Plant and Equipment           Pavillion - at cost         185,136         185,136           Buildings - at Cost         109,710         109,710           Building & Ground Improvements - at cost         1,607,373         1,607,373           Less: Accumulated depreciation (2829)         (754,318)         (659,816           Leasehold improvements         447,326         447,326           Furniture & Fittings         47,159         47,159           Less: Accumulated depreciation (2834)         (14,700)         (14,227           General Plant & Equipment         112,402         112,402           Less: Accumulated depreciation (2869)         (43,925)         (37,718           Computers & Software         36,705         36,705           Less: Accumulated amortisation         (24,478)         (22,694           Ground Equipment - at cost         153,635         153,635           Less: Accumulated depreciation (2880)         (87,469)         (84,125)     <	Total Inventories	170,081	170,218
GST Collected         (7,841)         (5,463)           GST Clearing         13,799         13,58           Total Current Tax Assets         18,541         12,39           Total Current Assets         1,071,578         677,04           Non-Current Assets           Property, Plant and Equipment           Pavillion - at cost         185,136         185,13           Buildings - at Cost         109,710         109,710           Building & Ground Improvements - at cost         1,607,373         1,607,373           Less: Accumulated depreciation (2829)         (754,318)         (659,816           Leasehold improvements         447,326         447,326           Furniture & Fittings         47,159         47,15           Less: Accumulated depreciation (2834)         (14,700)         (14,227)           General Plant & Equipment         112,402         112,402           Less: Accumulated depreciation (2869)         (43,925)         (37,718           Computers & Software         36,705         36,705           Less: Accumulated amortisation         (24,478)         (22,694)           Ground Equipment - at cost         153,635         153,635           Less: Accumulated depreciation (2880)         (87,469)			
GST Clearing         13,799         13,589           Total Current Tax Assets         18,541         12,393           Total Current Assets         1,071,578         677,043           Non-Current Assets           Property, Plant and Equipment           Pavillion - at cost         185,136         185,136           Buildings - at Cost         109,710         109,712           Building & Ground Improvements - at cost         1,607,373         1,607,373           Less: Accumulated depreciation (2829)         (754,318)         (659,816)           Leasehold improvements         447,326         447,326           Furniture & Fittings         47,159         47,159           Less: Accumulated depreciation (2834)         (14,700)         (14,227)           General Plant & Equipment         112,402         112,402           Less: Accumulated depreciation (2869)         (43,925)         (37,718           Computers & Software         36,705         36,705           Less: Accumulated amortisation         (24,478)         (22,694)           Ground Equipment - at cost         153,635         153,635           Less: Accumulated depreciation (2880)         (87,469)         (84,129)			
Total Current Assets         18,541         12,39           Non-Current Assets         1,071,578         677,04           Non-Current Assets         Property, Plant and Equipment         Secondary of Property, Plant and Equipment         185,136         185,136           Buildings - at Cost         109,710         109,711           Building & Ground Improvements - at cost         1,607,373         1,607,373           Less: Accumulated depreciation (2829)         (754,318)         (659,816           Leasehold improvements         447,326         447,326           Furniture & Fittings         47,159         47,159           Less: Accumulated depreciation (2834)         (14,700)         (14,227           General Plant & Equipment         112,402         112,402           Less: Accumulated depreciation (2869)         (43,925)         (37,118           Computers & Software         36,705         36,705           Less: Accumulated amortisation         (24,478)         (22,694           Ground Equipment - at cost         153,635         153,635           Less: Accumulated depreciation (2880)         (87,469)         (84,129)			
Total Current Assets         1,071,578         677,04           Non-Current Assets           Property, Plant and Equipment           Pavillion - at cost         185,136         185,13           Buildings - at Cost         109,710         109,71           Building & Ground Improvements - at cost         1,607,373         1,607,373           Less: Accumulated depreciation (2829)         (754,318)         (659,816           Leasehold improvements         447,326         447,326           Furniture & Fittings         47,159         47,159           Less: Accumulated depreciation (2834)         (14,700)         (14,227           General Plant & Equipment         112,402         112,402           Less: Accumulated depreciation (2869)         (43,925)         (37,718           Computers & Software         36,705         36,705           Less: Accumulated amortisation         (24,478)         (22,694           Ground Equipment - at cost         153,635         153,635           Less: Accumulated depreciation (2880)         (87,469)         (84,129)			
Non-Current Assets           Property, Plant and Equipment           Pavillion - at cost         185,136         185,137           Buildings - at Cost         109,710         109,717           Building & Ground Improvements - at cost         1,607,373         1,607,377           Less: Accumulated depreciation (2829)         (754,318)         (659,816           Leasehold improvements         447,326         447,326           Furniture & Fittings         47,159         47,159           Less: Accumulated depreciation (2834)         (14,700)         (14,227           General Plant & Equipment         112,402         112,402           Less: Accumulated depreciation (2869)         (43,925)         (37,718           Computers & Software         36,705         36,705           Less: Accumulated amortisation         (24,478)         (22,694           Ground Equipment - at cost         153,635         153,635           Less: Accumulated depreciation (2880)         (87,469)         (84,129)	Total Current Tax Assets	18,541	12,397
Property, Plant and Equipment           Pavillion - at cost         185,136         185,136           Buildings - at Cost         109,710         109,712           Building & Ground Improvements - at cost         1,607,373         1,607,373           Less: Accumulated depreciation (2829)         (754,318)         (659,816           Leasehold improvements         447,326         447,326           Furniture & Fittings         47,159         47,159           Less: Accumulated depreciation (2834)         (14,700)         (14,227           General Plant & Equipment         112,402         112,402           Less: Accumulated depreciation (2869)         (43,925)         (37,718           Computers & Software         36,705         36,705           Less: Accumulated amortisation         (24,478)         (22,694           Ground Equipment - at cost         153,635         153,635           Less: Accumulated depreciation (2880)         (87,469)         (84,129)	Total Current Assets	1,071,578	677,042
Pavillion - at cost       185,136       185,136         Buildings - at Cost       109,710       109,710         Building & Ground Improvements - at cost       1,607,373       1,607,373         Less: Accumulated depreciation (2829)       (754,318)       (659,816         Leasehold improvements       447,326       447,326         Furniture & Fittings       47,159       47,159         Less: Accumulated depreciation (2834)       (14,700)       (14,227         General Plant & Equipment       112,402       112,402         Less: Accumulated depreciation (2869)       (43,925)       (37,718         Computers & Software       36,705       36,705         Less: Accumulated amortisation       (24,478)       (22,694         Ground Equipment - at cost       153,635       153,635         Less: Accumulated depreciation (2880)       (87,469)       (84,129)	Non-Current Assets		
Buildings - at Cost       109,710       109,710         Building & Ground Improvements - at cost       1,607,373       1,607,373         Less: Accumulated depreciation (2829)       (754,318)       (659,816         Leasehold improvements       447,326       447,326         Furniture & Fittings       47,159       47,159         Less: Accumulated depreciation (2834)       (14,700)       (14,227         General Plant & Equipment       112,402       112,402         Less: Accumulated depreciation (2869)       (43,925)       (37,718         Computers & Software       36,705       36,705         Less: Accumulated amortisation       (24,478)       (22,694         Ground Equipment - at cost       153,635       153,635         Less: Accumulated depreciation (2880)       (87,469)       (84,129)	· · · · · ·		
Building & Ground Improvements - at cost       1,607,373       1,607,373         Less: Accumulated depreciation (2829)       (754,318)       (659,816         Leasehold improvements       447,326       447,32         Furniture & Fittings       47,159       47,159         Less: Accumulated depreciation (2834)       (14,700)       (14,227         General Plant & Equipment       112,402       112,402         Less: Accumulated depreciation (2869)       (43,925)       (37,718         Computers & Software       36,705       36,705         Less: Accumulated amortisation       (24,478)       (22,694         Ground Equipment - at cost       153,635       153,635         Less: Accumulated depreciation (2880)       (87,469)       (84,129)	Pavillion - at cost	185,136	185,136
Less: Accumulated depreciation (2829)       (754,318)       (659,816         Leasehold improvements       447,326       447,326         Furniture & Fittings       47,159       47,159         Less: Accumulated depreciation (2834)       (14,700)       (14,227         General Plant & Equipment       112,402       112,402         Less: Accumulated depreciation (2869)       (43,925)       (37,718         Computers & Software       36,705       36,705         Less: Accumulated amortisation       (24,478)       (22,694         Ground Equipment - at cost       153,635       153,635         Less: Accumulated depreciation (2880)       (87,469)       (84,129)	Buildings - at Cost	109,710	109,710
Leasehold improvements       447,326       447,326         Furniture & Fittings       47,159       47,159         Less: Accumulated depreciation (2834)       (14,700)       (14,227)         General Plant & Equipment       112,402       112,402         Less: Accumulated depreciation (2869)       (43,925)       (37,718)         Computers & Software       36,705       36,705         Less: Accumulated amortisation       (24,478)       (22,694)         Ground Equipment - at cost       153,635       153,635         Less: Accumulated depreciation (2880)       (87,469)       (84,129)	Building & Ground Improvements - at cost	1,607,373	1,607,373
Furniture & Fittings       47,159       47,159         Less: Accumulated depreciation (2834)       (14,700)       (14,227         General Plant & Equipment       112,402       112,402         Less: Accumulated depreciation (2869)       (43,925)       (37,718         Computers & Software       36,705       36,705         Less: Accumulated amortisation       (24,478)       (22,694         Ground Equipment - at cost       153,635       153,635         Less: Accumulated depreciation (2880)       (87,469)       (84,129	Less: Accumulated depreciation (2829)	(754,318)	(659,816
Less: Accumulated depreciation (2834)       (14,700)       (14,227         General Plant & Equipment       112,402       112,402         Less: Accumulated depreciation (2869)       (43,925)       (37,718         Computers & Software       36,705       36,705         Less: Accumulated amortisation       (24,478)       (22,694         Ground Equipment - at cost       153,635       153,635         Less: Accumulated depreciation (2880)       (87,469)       (84,129)	Leasehold improvements	447,326	447,326
General Plant & Equipment       112,402       112,402         Less: Accumulated depreciation (2869)       (43,925)       (37,718         Computers & Software       36,705       36,705         Less: Accumulated amortisation       (24,478)       (22,694         Ground Equipment - at cost       153,635       153,635         Less: Accumulated depreciation (2880)       (87,469)       (84,129)	Furniture & Fittings	47,159	47,159
Less: Accumulated depreciation (2869)       (43,925)       (37,718         Computers & Software       36,705       36,705         Less: Accumulated amortisation       (24,478)       (22,694         Ground Equipment - at cost       153,635       153,635         Less: Accumulated depreciation (2880)       (87,469)       (84,129)	Less: Accumulated depreciation (2834)	(14,700)	(14,227
Computers & Software       36,705       36,705         Less: Accumulated amortisation       (24,478)       (22,694         Ground Equipment - at cost       153,635       153,635         Less: Accumulated depreciation (2880)       (87,469)       (84,129)	General Plant & Equipment	112,402	112,402
Less: Accumulated amortisation       (24,478)       (22,694)         Ground Equipment - at cost       153,635       153,635         Less: Accumulated depreciation (2880)       (87,469)       (84,129)	Less: Accumulated depreciation (2869)	(43,925)	(37,718)
Ground Equipment - at cost       153,635       153,635         Less: Accumulated depreciation (2880)       (87,469)       (84,129)	Computers & Software	36,705	36,705
Less: Accumulated depreciation (2880) (87,469) (84,129)	Less: Accumulated amortisation	(24,478)	(22,694
	Ground Equipment - at cost	153,635	153,635
	Less: Accumulated depreciation (2880)	(87,469)	(84,129)
			32,817

The accompanying notes form part of these financial statements. These statements should be read in conjunction with the attached compilation report.

Financial Statements GPS Rugby Club Inc Page 7 of 13



	31 OCT 2021	31 OCT 2020
Less: Accumulated depreciation (2885)	(20,300)	(17,804)
Total Property, Plant and Equipment	1,796,213	1,895,876
Clubhouse Development Costs	88,003	23,832
Total Non-Current Assets	1,884,216	1,919,708
Total Assets	2,955,794	2,596,750
Liabilities		
Current Liabilities		
Trade and Other Payables		
Trade Creditors	1,424	1,934
Total Trade and Other Payables	1,424	1,934
Current Tax Liabilities		
ATO ICA	(2)	(6,292)
PAYG Withholdings	7,400	10,432
Total Current Tax Liabilities	7,399	4,140
Provisions		
Superannuation Entitlements	1,718	2,082
Salary Sacrifice - Vehicle	<del>-</del>	(667)
Employment Entitlement Provision	31,980	40,774
Total Provisions	33,698	42,189
Total Current Liabilities	42,520	48,263
Other Current Liabilities		
GST - September BAS	9,307	21,286
Total Other Current Liabilities	9,307	21,286
Total Liabilities	51,827	69,549
Net Assets	2,903,967	2,527,202
Member's Funds		
Reserves		
Members Funds	671,328	671,328
Accumulated surplus (deficit)	2,232,639	1,855,873
Total Reserves	2,903,967	2,527,202
Total Member's Funds	2,903,967	2,527,202

The accompanying notes form part of these financial statements. These statements should be read in conjunction with the attached compilation report.

Financial Statements GPS Rugby Club Inc Page 8 of 13



# **Depreciation Schedule**

# GPS Rugby Club Inc For the year ended 31 October 2021

NAME	COST	OPENING VALUE	PURCHASES	DISPOSALS	DEPRECIATION	CLOSING VALUE	
Building & Ground Improvements - at cost							
Bathroom Facility	23,369	19,545	-	-	489	19,056	
Building Upgrades	48,707	14,051	-	-	1,405	12,646	
Canteen Upgrades	58,302	50,030	-	-	1,251	48,780	
Canteen/Kitchen Upgrade	39,884	34,488	-	-	997	33,491	
Clubhouse Masterplan	4,000	-	-	-	-	-	
Daikin FTXS85 Reverse Cycle Split System	7,682	2,700	-	-	540	2,160	
Field 1 Lighting Upgrade	291,700	215,821	-	-	21,582	194,239	
Field 2 Lighting Upgrade	150,000	121,067	-	-	12,107	108,961	
Flag Pole	1,020	488	-	-	98	390	
Goal Posts (Set of 4)	4,995	2,115	-	-	423	1,692	
Grandstands	6,759	1,764	-	-	706	1,058	
Ground Upgrades	112,537	82,003	-	-	2,050	79,953	
Kitchen Upgrade - Painting	2,000	1,726	-	-	50	1,676	
Kitchen Upgrade - Plumbing	5,830	5,026	-	-	146	4,880	
Kitchen Upgrade - Plumbing (2)	1,770	1,529	-	-	44	1,484	
Kitchen Upgrade - QCC	3,000	2,586	-	-	75	2,511	
Ladies Amenities Upgrade	95,741	81,381	-	-	2,035	79,347	
Landscape Project	130,004	26,570	-	-	26,001	570	
Landscape Project (2)	5,951	1,598	-	-	1,190	407	
LED Signage (GOA)	36,382	32,308	-	-	910	31,398	
Lighting Improvements	113,294	99,171	-	-	9,917	89,254	
Lighting Updgrades	245,006	72,952	-	-	7,295	65,657	
Merchandise Shed	8,409	5,233	-	-	523	4,709	
Office Refurb	15,000	13,252	-	-	375	12,877	
Office Reimbursement	6,410	5,730	-	-	160	5,569	
One Set Pila Rugby Posts	2,850	1,245	-	-	249	996	
Rugby Goal Posts	6,155	3,382	-	-	676	2,706	
Scoreboard	7,000	2,723	-	-	545	2,178	
Seating Improvements	25,515	6,795	-	-	510	6,285	
Shed Electrical	1,723	876	-	-	175	700	
Shed Works	1,180	588	-	-	118	470	
Signage	7,706	855	-	-	128	727	
Signage	2,790	-	-	-	-	-	
Subaru Pump	3,260	1,223	-	-	245	978	
Sump Pump (GPS Half)	2,800	1,299	-	-	195	1,104	
Table Sittings	6,324	-	-	-	-	-	
Titan Shed	13,415	6,342	-	-	1,268	5,073	
Weights Room Improvements - Dep	1,200	129	-	-	26	103	
Weights Room Improvements - Non Dep	107,703	28,969	-	-	-	28,969	
Total Building & Ground Improvements - at cost	1,607,373	947,557	-	-	94,502	853,055	

The accompanying notes form part of these financial statements. These statements should be read in conjunction with the attached compilation report.



NAME	COST	OPENING VALUE	PURCHASES	DISPOSALS	DEPRECIATION	CLOSING VALUE
Buildings - at Cost						
Leasehold Improvements	109,710	109,710	-	-	-	109,710
Total Buildings - at Cost	109,710	109,710	-	-	-	109,710
Computers & Software						
Computer & Software	8,022	6	-	-	3	3
Computer & Software - Non Dep	6,826	5,300	-	-	-	5,300
IT Upgrade	17,573	8,618	-	-	1,724	6,895
Sound System Upgrade	4,284	88	-	=	58	29
Total Computers & Software	36,705	14,011	-	-	1,785	12,227
Furniture & Fittings						
BBQ Fixture	5,246	1,019	-	-	255	764
Excel Locker	1,985	401	-	-	100	300
Fixture and Fittings - Pre Transfer	9,202	787	-	-	118	669
Non-Dep Fixture and Fittings	30,726	30,726	-	-	-	30,726
Total Furniture & Fittings	47,159	32,932	-	-	473	32,459
General Plant & Equipment						
Adjustable Bench	817	335	-	-	67	268
Airdyne Bikes	2,593	782	-	-	156	626
Barbells (3)	682	280	-	-	56	224
Basin BBQ Area	970	343	-	-	86	257
Dumbbell Set	3,536	2,006	-	-	201	1,805
Ex-Star Tent (1)	1,255	516	-	-	103	413
Force Commercial Rack	1,272	522	-	-	104	417
Force Power Rack (2)	1,151	472	-	-	94	377
General P&E (Jnrs)	43,106	43,106	-	-	-	43,106
General Plant & Equipment Transferred	11,843	884	-	-	177	707
Glute Ham Raise Machine	545	223	-	-	45	179
Jumbo Ex-Star Tent (9)	21,779	8,964	-	-	1,793	7,171
Marquees (3)	4,168	1,506	-	-	376	1,129
Rowers (2)	2,544	767	-	-	153	614
Rubber Dumbbell	232	-	-	-	-	-
Toro Workman Auto	15,909	13,979	-	-	2,796	11,183
Total General Plant & Equipment	112,402	74,684	-	-	6,208	68,477
Ground Equipment - at cost						
DFS 60 Bagger - Mower Parts	4,541	1,960	-	-	392	1,568
EZ VAV Blower Drive Kit	1,559	673	-	-	135	538
Gerni Pressure Cleaner	1,700	-	-	-	-	-
Ground Improvements	86,029	15,984	-	-	1,598	14,385
Ground Improvements - Non Dep	44,812	44,812	-	-	-	44,812
STIHL Backpack Blower	908	-	-	-	-	-
Z Master 3000 KAW FX801 Mower	14,086	6,078	-	-	1,216	4,862
Total Ground Equipment - at cost	153,635	69,506	-	-	3,340	66,166

The accompanying notes form part of these financial statements. These statements should be read in conjunction with the attached compilation report.

Financial Statements GPS Rugby Club Inc



NAME	COST	OPENING VALUE	PURCHASES	DISPOSALS	DEPRECIATION	CLOSING VALUE
Leasehold improvements						
Leasehold Improvements	447,326	447,326	-	-	-	447,326
Total Leasehold improvements	447,326	447,326	-	-	-	447,326
Pavillion - at cost						
Pavillion	185,136	185,136	-	-	-	185,136
Total Pavillion - at cost	185,136	185,136	-	-	-	185,136
Rugby Equipment - at cost						
Gym Equipment - Rebel Sports	2,391	-	2,391	-	309	2,081
Non-Dep Rugby Equipment	9,332	9,332	-	-	-	9,332
PlayerTek	7,500	4,766	-	-	953	3,813
Playertek - Team Package - Catapult Sports	6,750	-	6,750	-	1,050	5,700
Various Rugby Weight Equipment	15,985	915	-	-	183	732
Total Rugby Equipment - at cost	41,958	15,013	9,141	-	2,496	21,658
Total	2,741,403	1,895,876	9,141	-	108,803	1,796,213

The accompanying notes form part of these financial statements. These statements should be read in conjunction with the attached compilation report.

Financial Statements GPS Rugby Club Inc Page 11 of 13



# **Notes to the Financial Statements**

# GPS Rugby Club Inc For the year ended 31 October 2021

#### 1. Summary of Significant Accounting Policies

The financial statements are special purpose financial statements prepared in order to satisfy the financial reporting requirements of the Associations Incorporation Act of Queensland. The committee has determined that the association is not a reporting entity.

The financial statements have been prepared on an accruals basis and are based on historic costs and do not take into account changing money values or, except where stated specifically, current valuations of non-current assets.

The following significant accounting policies, which are consistent with the previous period unless stated otherwise, have been adopted in the preparation of these financial statements.

#### Property, Plant and Equipment (PPE)

Leasehold improvements and office equipment are carried at cost less, where applicable, any accumulated depreciation.

The depreciable amount of all PPE is depreciated over the useful lives of the assets to the association commencing from the time the asset is held ready for use.

Leasehold improvements are amortised over the shorter of either the unexpired period of the lease or the estimated useful lives of the improvements.

#### Impairment of Assets

At the end of each reporting period, the committee reviews the carrying amounts of its tangible and intangible assets to determine whether there is any indication that those assets have been impaired. If such an indication exists, an impairment test is carried out on the asset by comparing the recoverable amount of the asset, being the higher of the asset's fair value less costs to sell and value in use, to the asset's carrying amount. Any excess of the asset's carrying amount over its recoverable amount is recognised in the income and expenditure statement.

#### **Employee Provisions**

Provision is made for the association's liability for employee benefits arising from services renderedby employees to the end of the reporting period. Employee provisions have been measured at theamounts expected to be paid when the liability is settled.

#### **Provisions**

Provisions are recognised when the association has a legal or constructive obligation, as a result ofpast events, for which it is probable that an outflow of economic benefits will result and that outflowcan be reliably measured. Provisions are measured at the best estimate of the amounts required to et the obligation at the end of the reporting period.

#### Cash on Hand

Cash on hand includes cash on hand, deposits held at call with banks, and other short-term highly liquid investments with original maturities of three months or less.

#### **Accounts Receivable and Other Debtors**

Accounts receivable and other debtors include amounts due from members as well as amounts receivable from donors. Receivables expected to be collected within 12 months of the end of the reporting period are classified as current assets. All other receivables are classified as non-current assets.

#### **Revenue and Other Income**

These notes should be read in conjunction with the attached compilation report.

Financial Statements GPS Rugby Club Inc Page 12 of 13



Revenue is measured at the fair value of the consideration received or receivable after taking into account any trade discounts and volume rebates allowed. For this purpose, deferred consideration is not discounted to present values when recognising revenue.

Interest revenue is recognised using the effective interest method, which for floating rate financial assets is the rate inherent in the instrument. Dividend revenue is recognised when the right to receive a dividend has been established.

Grant and donation income is recognised when the entity obtains control over the funds, which is generally at the time of receipt.

If conditions are attached to the grant that must be satisfied before the association is eligible to receive the contribution, recognition of the grant as revenue will be deferred until those conditions are satisfied.

All revenue is stated net of the amount of goods and services tax.

#### Leases

Leases of PPE, where substantially all the risks and benefits incidental to the ownership of the asset (but not the legal ownership) are transferred to the association, are classified as finance leases.

Finance leases are capitalised by recording an asset and a liability at the lower of the amounts equal to the fair value of the leased property or the present value of the minimum lease payments, including any guaranteed residual values. Lease payments are allocated between the reduction of the lease liability and the lease interest expense for that period.

Leased assets are depreciated on a straight-line basis over the shorter of their estimated useful lives or the lease term. Lease payments for operating leases, where substantially all the risks and benefits remain with the lessor, are charged as expenses in the periods in which they are incurred.

#### Goods and Services Tax (GST)

Revenues, expenses and assets are recognised net of the amount of GST, except where the amount of GST incurred is not recoverable from the Australian Taxation Office (ATO). Receivables and payables are stated inclusive of the amount of GST receivable or payable. The net amount of GST recoverable from, or payable to, the ATO is included with other receivables or payables in theassets and liabilities statement.

#### **Financial Assets**

Investments in financial assets are initially recognised at cost, which includes transaction costs, and are subsequently measured at fair value, which is equivalent to their market bid price at the end of the reporting period. Movements in fair value are recognised through an equity reserve.

#### **Accounts Payable and Other Payables**

Accounts payable and other payables represent the liability outstanding at the end of the reporting period for goods and services received by the association during the reporting period that remain unpaid. The balance is recognised as a current liability with the amounts normally paid within 30 days of recognition of the liability.

These notes should be read in conjunction with the attached compilation report.

### **Partners**

The GPS Rugby community acknowledges the support and assistance of the following companies:

