## 2010

## **Annual Report**

& audited financial statements



#### **GPS Mission Statement**

The GPS Club exists to promote and foster excellence and enjoyment in the "running game" of Rugby football
And, in so doing, assist the progress of members along the broader pathway of life.

In pursuit of the mission, we will actively promote the following values: developing the whole person, respecting individual and group responsibilities, upholding the standards of a responsible community organisation and catering for the needs of players at all levels.

## CLUB CHAMPIONSHIP 2010 Doughty Shield Results

University of Queensland	461
Easts	442
GPS	434
Brothers	409
Sunnybank	408
Souths	387
Logan City	158
Wests	144
Rugby Gold Coast	102
Sunshine Coast and District Rugby Union	87
Norths-QUT	83
Redlands	39

#### PAST GRAMMAR & GPS GRAND FINAL APPEARANCES

1891	Past Grammar v Arafomas Lost 5-8	1944	GPS v YMCA Lost 3-8
1892	Past Grammar v Athenians Won 15-5	1946	GPS v Brothers Lost 6-11
1893	Past Grammar v Boomerangs Lost 0-10	1948	GPS v University Lost 18-21
1894	Past Grammar v Boomerangs Lost 0-6	1951	GPS v Brothers Lost 6-17
1896	Past Grammar v City Lost	1954	GPS v University Lost 3-19
1898	Past Grammar Won	1956	GPS v University Lost 6-19
1899	Past Grammar v Mildura Club Won 12-0	1961	GPS v University Won 19-11
1900	Past Grammar v City Lost 3-16	1965	GPS v University Lost 15-17
1905	Past Grammar v North Brisbane Lost	1967	GPS v University Lost 15-17
1913	Past Grammar v Brothers Lost 0-12	1970	GPS v University Lost 6-24
1914	Past Grammar v Brothers Won 11-8	1972	GPS v University Won 23-18
1928	Past Grammar v YMCA Lost 11-18	1973	GPS v Brothers Lost 10-20
1931	GPS v University Lost 15-16	1974	GPS v Brothers Lost 19-27
1934	GPS v University Lost 18-20	1975	GPS v Brothers Lost 9-23
1940	GPS v Eagle Junction Lost 3-6	1976	GPS v Teachers Lost 4-16
1942	GPS v Eagle Junction Won 11-9	1996	GPS v Souths Won 12-6
1943	GPS v University Won 10-8		

#### **GPS Old Boys Brief History**

GPS Old Boys Rugby Club is the successor in name to the Past Grammar School Football Club and it is the oldest surviving Rugby Club in Queensland and one of the oldest Rugby Clubs in Australia. The Club was officially formed in 1887 and consisted of a combination of both past and present Brisbane Grammar School players although a number of them represented Queensland as Past Grammar players in 1885 and 1886.

In 1889 the Past Grammar School Football Club was established as a separate identity distinct from the old side with its mix of past and present players. The formation of the Club was formalised at a meeting held at the Treasury Hotel in Brisbane on the 5<sup>th</sup> March 1891 and Mr. R.H. Roe, the Headmaster of Brisbane Grammar School was elected as President. Sir Charles Lilley and Sir Samuel Griffith, among others, were elected as Vice Presidents. It was decided that the Club colours would be red and white. Rugby was not played in Queensland from 1916 until reintroduced in 1928 at which time the BGS Old Boys' Rugby Union Football Club again took its place in the Brisbane competition.

In 1930 the constitution of the Club was changed to allow past students from the other GPS schools to become members and although the name was retained that year it was later changed to GPS Old Boys' Rugby Club and it played under that name for the first time in the 1931 season and has continued to be known and play under that name to the present day in the recognised blue and green jerseys. The constitution was again changed some years later and membership of the club is now unrestricted.

Forty-six of the Club's members have played for Australia and one hundred and ninety- two have played for Queensland. Seven have captained Australian senior teams, two the Australian sevens team and one has represented and captained England and another Scotland. In all nine former members have played international football whilst playing with other clubs.

In more recent times the overall strength of the Club has been reflected in the results of the Doughty Shield Club Championship competition: - 2006 – first, 2007 – second, 2008 – first, 2009 – second, 2010 – third, and in the number of teams fielded in Brisbane competitions: - eleven in 2008, and twelve in 2009. In 2010 Jeeps fielded eleven teams and won five premierships. Two teams were Runners Up and another two were finalists.

C.E. Parkinson

## **GPS Club** Presidents

S. Stephenson 1929 B.G. Lawrence 1930 Sir Kenneth B. Fraser 1931-1937 C.K. Lea 1938 A. Falk C. McCarthy W. Scott R.A. Nicol 1950-55 W.H. Boyd 1956-1970 A.H. Flynn 1970-72 D. Lacv-Jones 1973-R.W. Bligh 1979-81 R.S. Roberts 1982-83 L.G. Jones 1984-86 A.R. Taylor 1987-89 R.J. Thomson 1990-98 P.J. McGahan 1999-2002 P.L. Reid 2003-5 P.T. Garbett 2006-7 D.J.R. Park 2008-10

#### Australian Representatives

H.P.Abbott A.C.Corfe 1899 C.S.Graham 1899 R.H. McCowan 1899 A.H. Henry 1899 S.B. Bolan 1899 A.M. Oxlade 1904/5/7 C.E. Parkinson 1907 F.V.R. Timbury 1910 A.W. Kent 1912 T. Lawton snr 1920/27/29/30/32 J.B.T. Donely 1933/34 G.S. Sturtridge 1933 L.S. Lewis 1931/34/36/39/39 W.D. Douglas 1937 W.P.J. Ide 1938/39 B.D. Oxlade 1937/38/39 W.J.McLean 1939/46/47 J.R. McLean 1946 E.G. Broad 1947-49 K.C. Winning 1947-48/51 A. Ware 1949 D.I.McMillan 1950 P.D. Thompson 1950 C.J. Primmer 1951 R. Colbert 1952/53/55 G.G.Jones 1952-56 J.N. Greene 1953 G.R. Horsley 1953-54 I.P Colquhoun 1954 B.A.Wright 1955

P.D. Perrin 1962 D.J.A. Clark 1962 D.S.Rathie 1971/72 C.M. Carberry 1981/82 D.W. Hillhouse 1975-76/83 G. G. Shambrook 1976 D. Codey 1984-86 A.G.Herbert 1987/89-93 R. Constable 1993-94 D.J.Herbert 1994-2003 B. Tune 1996-2002 M.J. Cockbain 1997-D. Heenan 2003- 06

#### Queensland Representatives

P. Hynes 2008-10

F. Wood 1884 P. Real 1885/89 F. O'Rourke 1886/7/92/3 J. Blanchard 1886/7 C.S. Graham 1888/93/95/99 H.P.Abbott 1889/90 G. Hensler 1889/90/1/2/3/4 F.A.J. Isles 1890 F. Lyons 1892/3 J.J. Oshea 1891/2/3/4/5/6 W.H. Scarr 1891/6/7/8 A.D. Graham 1891/2/3 C. O'Rourke 1892/3 H.W. Luya 1892/3/4 T.L. Jones 1893 W.Woods 1893/4 S. Robertson 1893 T. Skinner 1893 R.H. McCowan 1893-1900 H.H. Bullmore 1894 D.J. Nelson 1895/6/99 P.P. Fewings 1893/4/5 H. Nelson1896/99 W.O. Hodgkinson 1896/1900 J. Higginson 1896/7 S.B. Boland 1898-1903 A.C. Corfe 1898/9 A.P. Callan 1898 H.A. Carricks 1898 L.E. Oxenham 1898 E.G. Kent 1899 R. Kennedy 1899 W.J. Bennett 1899-1901

A.R. Henry 1899-

A.M Oxlade 1902-

1907/1912

1905/6/7/8 E.L. Buchanan 1907 F.J. Cleeve 1907 J. Shea 1907 D.M. Corrie 1907/8 L.G. Brown 1908/9 W.S. Dixon 1908/11 C. W. Roe 1909 G. Page 1909/10 F.V.R. Timbury 1909/10 D. Gunn 1910 J. Fitzharding 1911 A. Kent 1911 H.L. Kent 1911/12/13 R.G. Scott 1911 R.J. Willcocks 1911/12/13 F.C.G. Rigby 1912 J. Newell 1912/13 R. Chambers 1914 V.S. Cooper 1914 H. Perkins 1914 L.G. Wilson 1914 P. Williams 1919 M. Culverhouse 1928 R. McCallister 1928 H.J.R. Powell 1928/30 R. Risson 1928/30 G.G. Steindl 1928 H.J. St. John 1928/9 W.A. Thomson 1928 G.M. Ward 1929 T. Lawton 1919/29/30/32 J.O. East 1931/33/34 F.M. Nicholson 1931/33/35/36 L.S. Lewis 1932-40 J. Williams 1932 R. Gregory 1932 J.B.T. Doneley 1932/34/35 L.J. East 1933 J. Callaghan 1933 M.D. Cullen 1933 C.H. Smith 1933 M. Muller 1934 P.L. Dixon 1934/35/36 B.D. Oxlade 1936/7/8/9 W.N. Douglas 1937 R.H. Bentley 1937 C.R. Hockings 1937 W.J. Ide 1938/39 G.A. Denman 1938 S.C. Jones 1938 W.M. McLean 1939/40/41/46/47/52 D.L. Boyd 1940 J.H. Irwin 1941/47 A. Ware 1945/6/7/8/9 R. Fay 1945 T.J. Ryan 1945/6/8/9 K.C.Winning 1945-47/50-53 J.L. Kirk 1946/47 J.R. McLean 1941/46/47 R.W. Proctor 1946/8 E.G. Broad DFC

1947/8/9 P.D.Thompson 1948/9/50 D.I. McMillan 1949/50/1/2 I. Nicol 1950 A. Dalzell 1950 R. Colbert 1950/51 P. Robinson 1950/51/55 G.G. Jones 1951/2/3/4/5/6 J. Raff 1951 G. Marles 1951/52 B. Menkens 1952 B.R. Mills 1952/3 G.R. Horsley 1952/3/4/5 R. Freudenberg 1953 J.N. Greene 1953 B.A. Wright 1954-56/59-61 G. Newton 1955 F.M. Thompson 1955/56 K.G.T. Waller 1955/6/7 R.M. Shaw 1956/57 K. Brasch 1956/57 J. Paskins 1956/57 J. R. Harris 1957 R. Swan 1957/58 J. Gilbert 1957 R.B. Smith 1958 A.F. Mc Boyd 1958/9/60 B.W. Boyd 1959 D.D. Rylance 1960 T. Carew 1960/1/2/3/4/5/6 J. Carson 1961 O.F.Edwards 1961/2/3/67 D.J.A. Clark 1961-64/66-69/71 G.D. Hughes 1961 P.Perrin 1961/2 B. Egan 1962 W.H. Gunn 1963/64 J.A. Dalgleish 1960/63/65 R.J. Duff 1963 G.G. Golding 1963/64 D.A. Latter 1964/65 G.G. Whittle 1964 D.A. Taylor 1964 W. Reilly 1964 B.J. Munro 1964 E.A. Kann 1966/7/8 M.L. Nutt 1967 A. White 1969 P.J. McBaron 1970 L.J. Graham 1970/1/2/3/4 I.D. Clark 1971/2/3/4/80 D.S. Rathie 1971/2/7 D.W. Withers 1971/2/3 M. Jack 1972/3 C.K. Smith 1972 P. Bissett 1973 G.G. Shambrook 1974/5/6/7

A.F.M. Boyd 1958

O. F. Edwards 1961

#### Queensland Representatives Continued

D.W. Hillhouse 1975/6/7/8/83

G.J. Brand 1975/6/7/8/9/80 J. Johanssen 1975 D. Regeling 1975/6/7/8 R. Hayes 1977 A. Austin 1981 C. Carberry 1981 M.J. Arnold 1982 M. Phillips 1983/85 A. Dick 1984 D. Codey 1983/4/5/6/7 A.G. Herbert 1986-D.A. Phillips 1986-87 D. Reidy 1987 I. Siganiyavi 1989-90 D.J. Herbert 1993-M. Murray 1993-2000 M. Ware 1994 R. Constable 1994/5/6 J. Reilly 1994/5 B. Tune 1995-2003, 2005-2007 C. Knapp 1995/6/7/8 M.J. Cockbain 1995-2003

M. Flanagan 1996

A. Coombe 1996

T. McVerry 2000-07

D. Heenan 2000-05

A. Mathison 2001/2/3/4/5/6 P. Warwick 2001-02 B. Wakely 2002-03 M. Tabrett 2002-03 A. Farley 2002 G. Ingram 2003 TP Atkinson 2003-06 J. Pelesasa 2004-05 A. Scott 2004 B. James 2005 W. Genia 2006-07 G. Warren 2006-07 P. Hynes 2008-10 R. Davies 2009 L Tomiki 2010

#### Super Rugby Representatives ACT Brumbies

T.P Atkinson 2002

D Heenan 2006 WA Force B James 2006-07 A Scott 2006-07 P O'Connor 2006-09

J Pelesesa 2006-09 **NSW Waratahs** P Hewat 2006-07

#### Women's Queensland W Coe 2000

**500 Club Games** R.J. Thomson (723)

#### 200 First Grade Games D.J.A. Clark 1966

E.A. Kann 1970 I.D. Clark 1975 R.J. Thomson 1975 R. Nerichow 1977

#### 200 Club Games

I.R. Colquhoun
D.J. R. Park
R.A. Mortimer
T. Jesser
D. Stevenson
J. Garde
L.G. Jones
R.S. Roberts
L.J. Graham
M.J. Arnold
K. Bolton
P. Biddulph 2005
A. Porteous 2009
T Bennet 2010

#### 100 First Grade Games T. Carew 1964

O.F. Edwards 1966

J.A. Dalgleish 1967

D.A. Latter 1969

P.J. McBaron 1973 G.J. Brand 1979 A. Austin 1982 K. Bolton 1985 D. Phillips 1989 L. Tuqiri 1989 J. Taylor 1992 M. Jensen 1993 A.G. Herbert 1994 J. Reilly 1996 J. Moss 2001 T. Heenan 2006 T.P Atkinson 2007

B.J. Sexton 2009

D. Slade 2009 A. Miller 2009 G. Ingram 2009 T. Heenan 2009

## **GPS Club Captains**

R.J. Duff 1964 G.G. Whittle 1965-66 D.J.A.. Clark 1967-69 E.A Kann 1970-73 L.J. Graham 1974-75 R.J. Thomson 1976 G.G. Shambrook 1977 D. Burrows 1978 R. Nerichow 1979-80 B. Barnhill 1981 M. Oberhardt 1982 R.J. Thomson 1983 M. Phillips 1984 K. Bolton 1985-86 D. Phillips 1987 M. Frisby 1988 L. DiClemente 1989 A.G. Herbert 1990-92 G. Harris 1993-94 J. Reilly 1995-96 M. Murray 1997-98 T Forno 1999 J. Steel 2000 P. Farmer 2001 A. Smith 2002 J. Moss 2003 C. Wright 2004-05 T. Heenan 2006 S. Arnold 2007-8 B. Frostick 2008-9 L. Ferguson, M.

Donaldson, J.

Jefferis 2010

Life Members: R.J Willcocks decd, J.A. Bell decd, R. Stephenson decd, J.O. East decd, H.C. Lavery decd, Dr. K.B. Fraser later Sir Kenneth Fraser decd, Dr. B. Mc. Beith decd, J.W. McMaster DFC decd, J.L. Williams decd, Humphry Bere decd, J.A. McIntyre decd, C.I.R Kaus 1950, R.A. Nicol decd, Dr. B.W. Biggs decd, T. Simson decd, K. Percy decd, M.R. Williams decd, G.C. Jones 1961 decd, G.R. Horsley 1965, W.H. Boyd 1967 decd, H.F. Edwards 1968 decd, I.R. Colquhoun 1970, D. Lacey-Jones 1973 decd, R.J. Park 1976 decd, A.H. Flynn 1976, R.S. Roberts 1977, D.J.A. Clark 1980, R.J. Thomson 1980, L.S. Dodwell 1981 decd, B. B. Loel 1981, N.A. Burrows 1982 decd, R. W. Bligh 1987, G. W. Bickerstaff 1993, R.P.D Torkington 1994, A.R. Taylor 1997, S.J. Meehan 2002, G.D. Rylance 2003, W.H. James 2004, L.J. Graham 2005, D.J.R. Park 2005, M.J. Arnold 2005, M.Thies 2006, T. Jesser 2006, E.A. Kann 2006, D.J. Boucher 2007, L.G. Jones 2009.

**Ground Life Members:** G. Walker, I.H. Fraser, R.A. Duus, D.D. Rylance, R.J. Thomson, B.B. Loel, A.R. Roberts, R.W. Bligh, K.G. Aaron, R. Farquhar, L.G. Jones, I. Robertson, Dr K. Woodhead, B. Coombes, D. O'Reilly, D. Stevenson, R.A. Anderson, P.J. Short, R.S. Roberts, J. Madden, G.G. Shambrook, D. Withers, D.J. Boucher, G.D. Rylance, R.A. Bernays, Dr C.J. Osborne R.A. Mortimer, E.A. Kann, D. Squires, A. Carew, G. Ferguson, B. Sakzewski, O.J. Maynes, I.D. Clark, C. Carberry, L.J. Graham, D. Dick, M.J. Arnold

#### 2010 OFFICE BEARERS

Patron: **Dudley Dick** David Park President: **Honorary Treasurer: Brian Sully** 

**Honorary Secretary:** Scott Oakhill (resigned to take up a position with QRU), Sean Poole-Warren **Management Committee:** President, Treasurer, Secretary, Martin Silec, Dan Nugent, Andy Russell,

> Terry Donovan, Anthony Herbert. Rod Torkington

**General Manager:** 

Chairman, Rugby

Committee

**Club Coaches:** 

Terry Donovan **Open Grades** 

1st Premier Grade: Matt Pini, Steve Phillpotts, John Hollamby (M) Michelle

Bennie (M)

2<sup>nd</sup> Brisbane 1<sup>st</sup> Grade: Nick Fogarty, Scott McMullen, Rohan Fuller (M) 3<sup>rd</sup> Brisbane 2<sup>nd</sup> Grade: Rob Mills, Stephen Smith, Mania leti 4<sup>th</sup> Brisbane 3<sup>rd</sup> Grade: David Lea, Damon Tuka, Claton Barry(M) 5<sup>th</sup> Brisbane 4<sup>th</sup> Grade: Andrew Taylor, Kallan Carthew, Luke Sexton(M)

6<sup>th</sup> Scotney Cup: James Thomson 7<sup>th</sup> Normanby Cup: Jono Downing, Mick Downing (M) 8<sup>th</sup> Wyatt Cup: Kel Cronin

Colts Coaching Programme:

I Premier Colts: Shane Arnold, Alan Mills, Brendan Stanley, Ryan Webster (M)

II Brisbane Colts 1: Tony Rogers, Adam Heather, Steve Taylor(M) III Brisbane Colts 2: Alex Corley, Liam Wiltshire, Patrick Leyden (M)

**Club Conditioner:** Jake Winwood Video Analyst Mike Madden High Performance Coach Greg Layton **Physiotherapist** Madonna Mathies Pauline Smith **Club Doctor** 

**Club Captains:** Liam Ferguson, Mark Donaldson, Julian Jefferis

**Colts Captain** Rhys Jones

**QRU Office Bearers:** QRU Judiciary; Wren Bligh

Delegates: Wren Bligh, David Park

**Auditor:** J. Amos (Eric. C. Butler)

#### **2010 SPONSORS**

This year we are delighted to welcome back our long standing sponsors as well as some brand new organisations! The GPS rugby community would like to acknowledge the following people and companies for their backing in 2009:

#### **Principal Sponsor:**



#### **Major Sponsors:**





#### **Supplier Sponsors:**





























#### **President's Report**

It is my privilege to present for your consideration the 2010 season Annual Report of the GPS Old Boys Rugby Club.

On the 1<sup>st</sup> January 1973, "The Gallopers Gazette" which was at that time the Jeeps Club magazine reported, "the 1972 season will be long remembered as probably the most successful the GPS Club has ever had." These words can now be applied to the 2010 season which saw out of eleven teams five ( 2<sup>nd</sup> Grade, 4<sup>th</sup> Grade, Wyatt Cup, Premier Colts) win Premierships, two finish as Runners Up ( 1<sup>st</sup> Grade, Colts 1 Colts 2), two play in the finals series( 3<sup>rd</sup> Grade, Scotney Cup) and only two teams unplaced (Premier Grade, Normanby Cup). A truly magnificent achievement.

In 1972 four teams made the Grand Finals with 1<sup>st</sup> Grade and 4<sup>th</sup> Grade winning Premierships and 2<sup>nd</sup> Grade and 3<sup>rd</sup> Grade taking the Runners Up flags whilst both the Under 19 and Under 18 sides made the Finals. It has taken Jeeps a long time to better that performance, which it could be argued was perhaps not as good as the 2008 results which saw one premiership from six Grand Final appearances but it not arguable that there is a new found maturity amongst the playing ranks and the way our players have approached their football in 2010. This attitudinal change has resulted in teams winning games which previously would have been lost. Our players, nearly all of whom would have played at some stage in teams that ultimately won premierships, have brought great credit to themselves and the Club and I congratulate them on their season performances as I do their coaches, managers and support staff whose unselfish and generous donation of time and effort contributed in no small way to the season's success.

I made reference to the 1972 season for a particular reason. Whilst it is of passing interest to consider the results of that year it is important to reflect where we are as a Club all these years later. We have facilities at Ashgrove that are second to none in Brisbane club football, we have enough players to support an eleven team season campaign, we have players of quality who took us to a level of unprecedented success but what we still don't have as we didn't in 1973 is the level of financial security and independence which is necessary for economic survival. Notwithstanding all the work that is put in by your Committee, particularly Marty Silec and Danny Nugent and their "Dawnbusters", and others to make home games and supporting fund raising activities, including the GPS Ball which was the first held for many years and should be a must on the calendar, enjoyable and financially successful we continue to struggle financially. Even though the Club takes every opportunity to raise funds during the season, Jeeps like every other Club is still dependent on the Premier funding which makes its way from the ARU through the QRU to the Club. It was reduced by the QRU in 2010 and the reduced level will be maintained in 2011. It was bad timing for Jeeps as there was and still is an outstanding liability for the cost of the grounds refurbishment which had been undertaken with our Ashgrove partners Ashgrove GPS and Valleys Cricket Club.

We all need to support Jeeps financially in any way we can. It is no longer good enough to say you are a Jeeps man, a Jeeps member or a Jeeps supporter if you are not a financial member of or a donor to the Club you call your own. Rob Melloy has worked extremely hard since volunteering his services to update and upgrade the Club's database to the point where we are now able to communicate often and quickly with our members and supporters. Rob has been responsible for raising our paid membership and the number of donors to unprecedented levels. He is also primarily responsible for formatting and compiling our Annual Reports and his contribution in this area and his assistance to me has allowed and continues to allow the Club to present its members and supporters with a truly informative and now significant historical document which is also available online. I extend my gratitude to him for his valuable and ongoing work. He has worked tirelessly in tandem with Rod Torkington who continues to provide unfailing support to both your Committee and I. Jeeps has been and is lucky to have his services and hopefully he will continue to offer them for a little while longer yet.

A significant change was made to the way the canteen operated in 2010. A joint Venture operation was conducted with Ashgrove GPS and whilst there remains a little fine tuning to be done the initiative can be hailed as an unqualified success and is a further example of what can be achieved when two Clubs combine their resources and work together. My Committee and I extend our thanks to Col White, the President of Ashgrove GPS and his Committee who continue to foster the spirit of co-operation.

The thanks of the whole of the membership of Jeeps is offered to Lorraine Gorman, her family and willing band of helpers. Lorraine has announced he r retirement but has guaranteed that there will be no problems with succession with Donna to take over from her next year. Thank you Lorraine we could not have done without you. Special thanks also to Dr Pauline Smith who retired at the end of 2009, but didn't really and to Madonna Mathies and her team who make up what can only be regarded as the most complete medical team in Brisbane club football. It is comforting to know that as a Club our players have the services of a highly qualified and skilled medical team looking after their welfare and well being.

The Club's congratulations are extended to the following representative players.

Peter Hynes: Australia and Queensland

Lee Tomeki: Queensland

Chris Nasiganiyavi, Josh Tuquri: Fiji Under 20 (World Cup)

Jono Ellis, Joao Caldeira- Santos: - Brisbane City,

Brisbane Under 19: Matt Garland, Chris Nasiganiyavi, Pat Smith, Nick Frisby, Todd Winkley

Queensland Colt of the Year: Nick Frisby

I invite you all to return in 2011. Jeeps has taken giant strides in the last few years both on and off the field but there is more work to be done. The main prize continues to elude us but not through lack of effort on the part of coach Matt Pini who returns in 2011. Steve Phillpotts retires this year but we all hope he maintains his contact with us. Thank you for your efforts Steve. They have been much appreciated. The contributions made by your Executive in 2010 have been a vital part of the Club's success. I extend my thanks to Brian Sully, the Club Treasurer whose help and assistance in more ways than one have been vital this year and to Sean Poole-Warren, Secretary, Marty Silec, Danny Nugent, Andy Russell, Terry Donovan and Scott Oakhill who retired as Secretary part way through the year to take up an appointment with the QRU.

Last but not least I would like to thank our sponsors for their contributions. Without the ongoing support of these companies the Club would find it very difficult to provide facilities of an appropriate standard for our young men to play and enjoy the game of Rugby. Please support the sponsors who support GPS. Principal Sponsor: Witches Falls Winery. Major Sponsors: The jubilee Hotel, Toowong Mitsubishi. Supplier Sponsors: Kooga, Ithica Iceworks, Rapid Copy, Barter Card, Secutor Security, Bluewire Media. Gold Sponsors: AFA Financial Services, Apex Smash Repairs, Stower Electrical, Channel 7.

I trust that in the future we can continue to field Jeeps teams in the professional, enjoyable and social environment that we have learned to regard as a normal part of our Club. Thank you for allowing me to serve.

2<sup>nd</sup> –Runners Up

The records will show that our teams finished in their respective grades in the following order:

1<sup>st</sup> Grade (Qld Premier Grade Competition) 2<sup>nd</sup> Grade (Brisbane 1<sup>st</sup> Grade Competition) 3<sup>rd</sup> Grade (Brisbane 2<sup>nd</sup> Grade Competition) 4<sup>th</sup> - Runners Up 2<sup>nd</sup> - Semi Finalists 4<sup>th</sup> Grade (Brisbane 3<sup>rd</sup> Grade Competition) 3<sup>rd</sup> – Semi Finalists 5<sup>th</sup> Grade (Brisbane 4<sup>th</sup> Grade Competition) 1<sup>st</sup> - Minor Premiers - Premiers 6<sup>th</sup> Grade (Suburban Scotney Cup) 4<sup>th</sup> - Semi Finalists 8<sup>th</sup> 7<sup>th</sup> Grade (Suburban Normanby Cup) 2<sup>nd</sup> – Premiers 8<sup>th</sup> Grade (Suburban Wyatt Cup) 2<sup>nd</sup> – Premiers Colts 1 (Queensland Premier Colts Competition) 1<sup>st</sup> - Minor Premiers - Premiers Colts 2 (Brisbane Colts 1 Competition)

Tonga Sam Satui

Colts 3 (Brisbane Colts 2B Competition)

Peter Hynes

Thank you for a good year. It has been a pleasure to have been involved with you all.

David J.R. Park President

Queensland

#### **Team Reports**

#### **Premier Grade**

Coaches: Matt Pini, Steve Phillpotts, John Hollamby (M) Michelle Bennie (M)

#### **Queensland Premier Rugby Competition**

After a promising start to the home and away rounds, in which good wins were achieved over last year's grand finalists, Souths and Brothers, in rounds one and two, injuries and some poor performances resulted in only 3 wins and 6 losses by the half way mark in season 2010. Tellingly, there were 32 players who started in one or more of the 9 rounds to this stage of the season. In total, 37 players started in one or more rounds of the full season and a further 9 players made appearances off the reserves bench. Mathew Garland was the only player to start in all 18 rounds.

The second half of the season saw more stability in the starting line-up and enabled us to demonstrate the talent and skills that were foreshadowed in 2009. However, as a group, we again failed to reach our significant potential in 2010.

With 6 wins and 3 losses in the second half of the season, we finished with a 9 and 9 win/loss record for 2010. We scored 467 points but conceded 501. There were 24 individual points' scorers throughout the season. Leading point scorer was Mathew Garland, with 119 points from 8 tries, 35 conversions and 3 penalty goals. Leading try scorer was Sam Satui, with 9, closely followed by Mathew's 8 and Joao Caldeira-Santos and Chris Nasiganiyavi, each scoring 7.

It is worth mentioning that Chris' 7 tries came from only 6 starts and 2 stints as a reserve. This was due to his absence from round 3 until round 11, inclusive, preparing for and representing Fiji in the Under 20's Rugby World Cup. He also missed one round through injury. It should also be pointed out that both Mathew and Chris were eligible to play Colts this year and Mathew celebrated his 18<sup>th</sup> birthday during the season. Augurs pretty well for the future of our great club!

As would be expected, it wasn't all doom and gloom. Highlights were the two wins over Premiers Brothers, particularly the gutsy away win (21-15) that kick started our resurgence in the second half of the season. Home wins over Sunnybank(24-22) and Gold Coast (52-13) and the away win against Easts (39-23), all in the second half of the season, were also very satisfying. These wins underlined what might have been if we hadn't left our run until the second half of the season.

Although we were still an outside chance of making the finals when we ran out against Sunshine Coast in the final round at home, unfortunately, our opponents had more desire than we did on the day and we couldn't secure the bonus point win that we were chasing. As it turned out, even if we had won that match, we wouldn't have qualified as other games didn't go the way we needed.

Jono Ellis was the season's Best & Fairest player. He was a model of consistency and will be a stalwart at Jeeps for many years to come. Josh Logan was most improved and best back. He plays well above his weight and his versatility was outstanding. Congratulations to both!

It would be remiss of me not to pay tribute to several players who have retired or possibly played their last game for Jeeps. Steve Miller, Donovan Slade, Elia Tuqiri, Ryan McDonald and Geoff Ingram have all given long and meritorious service to our Club and we sincerely thank them and wish them well for the future.

Finally, thank you to my fellow coaching and management staff, to the many players who ran out for Premier Grade and to all who helped or supported the Premier Grade group in any way during 2010.

Matt Pini Coach

Queensland Pemier Competition Rounds Position – Seventh Played 18 Won 9 Lost 9 Draw 0 Bonus Points 11 Points for 467 Points against 501



BACK ROW: Donovan Slade, Curtis Franks, Visesio Kite, Christopher Nasiganiyavi, Daniel Gorman, Geoff Ingram, Mathew Garland, Elia Tuqiri,

Tegh Porter, Liam Ferguson. MIDDLE ROW: Michele Bennie (Manager), Jake Winwood (Strength & Conditioning), Mark Donaldson, Joshua Pszczonka, Toby Chalmers, Jonathan Ellis, Ryan McDonald, Nicholas Zangari, Joao Caldeira-Santos, John Hollamby (Manager), Stephen Philipotts (Forwards Coach). FRONT ROW: Sione Kite, Nicholas Dangerfield, Raymond Stowers, Steven Miller (C), Matt Pini (Coach), Cameron King, Joshua Logan, Samiuela Satui.

INSETS: Byron Roberts, Pat Rynders, Peter Hynes.

#### GPS Premier Grade, Full Results Queensland Premier Rugby Competition

Round 1 - 10/04/2010	Souths	26	٧	GPS	29
Round 2 - 17/04/2010	GPS	38	v	Brothers	29
Round 3 - 24/04/2010	Norths-QUT	37	v	GPS	31
Round 4 - 1/05/2010	GPS	14	٧	University of Qld	37
Round 5 - 8/05/2010	Sunnybank	46	v	GPS	21
Round 6 - 15/05/2010	GPS	5	v	Easts	22
Round 7 - 22/05/2010	Rugby Gold Coast	34	v	GPS	15
Round 8 - 29/05/2010	GPS	40	٧	Wests	20
Round 9 - 5/06/2010	Sunshine Coast	27	٧	GPS	12
Round 10 - 19/06/2010	GPS	10	v	Souths	27
Round 11 - 26/06/2010	Brothers	15	v	GPS	21
Round 12 - 3/07/2010	GPS	33	v	Norths-QUT	10
Round 13 - 10/07/2010	University of Qld	55	v	GPS	32
Round 14 - 17/07/2010	GPS	24	v	Sunnybank	22
Round 15 - 24/07/2010	Easts	23	v	GPS	39
Round 16 - 31/07/2010	GPS	52	٧	Rugby Gold Coast	13
Round 17 - 7/08/2010	Wests	27	٧	GPS	39
Round 18 - 14/08/2010	GPS	12	v	Sunshine Coast	31

#### **Reserve Grade**

Coaches: Nick Fogarty, Scott McMullen, Rohan Fuller (M)

#### **Brisbane First Grade Competition**

While the disappointment of our Grand Final loss is still quite raw, season 2010 was one of mixed fortune. After the end of round 1 reserve grade was sitting in third spot with 6 wins from 9 starts. The side while having solid wins against Brothers and Uni also had extremely disappointing losses against Sunnybank-three minutes after full time and Redlands at Redland by 3 points.

The second round saw losses to Souths by 6, Brothers by 3 and a real hammering by Uni by 18. The loss against Uni was a turning point for the side and as a result of some poor form Reserves crashed out of the top 4 for the first time in over three years and was languishing in 7th spot.

Changes were made to key positions namely Nick Zangari to 5/8, Ed Milner to No. 8 and Luke Campbell to the wing and these changes saw improvements almost straight away. The side needed to win the last 5 games all with a bonus point to have any chance of making the finals and our first test would be against Sunnybank at home who were sitting in outright 3rd spot. This game set the scene for the rest of our season. Not only did we win the game and secure the bonus point but some wonderful defence in the last ten minutes of the match denied Sunnybank of any points at all. Strong wins against Easts 34-5, Redlands 27-12, Wests 49-0 and Logan 34-12 saw Jeeps finish in outright fourth spot with the second best differential and best defensive record for the season.

The first final was against Brothers a side we had not defeated for some time in finals football. In an outstand display the side ran out winners 14-8 and booked a clash with Uni in the preliminary final. A solid second half ensured a 18-17 victory with two excellent individual tries scored by Zangari and Wiery. The side had now recorded seven consecutive victories and were coming home with a wet sail with Souths the final hurdle to the premiership. The Grand Final was an epic affair with the lead changing several times. We lost both our 9 & 10 in the opening 15 minutes but still managed to go into half time leading 9-7. With two minutes remaining and trailing by one points Mitch Geraghty kicked a long range penalty to put the side into the lead, however a knock on at the restart saw Souths gain position and kick a penalty after fulltime to steal the win 13-12.

The leadership of Andrew Poulton was not short of exceptional and the commitment, courage and dedication shown by the lads was simply inspirational. Congratulations to all premiership winning sides on an outstanding effort this season. I would also like to take this opportunity to thank, Torko, Parky and the rugby committee, Matt and Pottsy, Michelle Bennie, All Sports Physio, Rowan Fuller our team manager and a big thank you to Scoot who was instrumental in the side going so deep into the finals.

Nick Fogarty

Final Result – Runners Up Competition Rounds Position – Fourth Played 18 Won12 Lost 6 Bonus Points 10 Points for 406 Points against 257

# G.P.S. OLD BOYS RUGBY UNION FOOTBALL CLUB (SECOND GRADE) **BRISBANE FIRST GRADE - 2010 - RUNNERS UP**

FRONT ROW: Isaac Weier, Dean Cunningham, Tegh Porter, Nick Fogarty (Coach) Andrew Poulton (Captain) Scott McMulien (Forwards Coach),
Cam King, Michael Atkinson, Shane Cutmore.

MIDDLE ROW: Dave Jordan, Sam Hill, Matt Winkley, Joel Potter, Rhys Jones, Ses Slade, Nick Dangerfield, Rohan Fuller (Manager).
BACK ROW: Apisai Vacala, Nick Zangari, Ed Milner, Sam Tewson, Mark Donaldson, Visesio Kite, Liam Ferguson.
INSETS (L to R): Brendan Sexton, Josh Logan, Pat Rynders, Miltch Geraghty, Richie Lee, Luke Campbell, Rhys Moore.

**GPS Reserve Grade Full Results Brisbane First Grade Competition** 

	results Dilisbuile				
Round 1 - 10/04/2010	Souths	29	٧	GPS	17
Round 2 - 17/04/2010	GPS	20	٧	Brothers	7
Round 3 - 24/04/2010	Norths-QUT	12	v	GPS	19
Round 4 - 1/05/2010	GPS	32	v	University of Qld	21
Round 5 - 8/05/2010	Sunnybank	17	v	GPS	15
Round 6 - 15/05/2010	GPS	26	٧	Easts	16
Round 7 - 22/05/2010	Redlands	19	٧	GPS	13
Round 8 - 29/05/2010	GPS	15	v	Wests	11
Round 9 - 5/06/2010	Logan City	13	v	GPS	24
Round 10 - 19/06/2010	GPS	11	v	Souths	17
Round 11 - 26/06/2010	Brothers	16	٧	GPS	13
Round 12 - 3/07/2010	GPS	16	v	Norths-QUT	5
Round 13 - 10/07/2010	University of Qld	32	v	GPS	12
Round 14 - 17/07/2010	GPS	29	v	Sunnybank	21
Round 15 - 24/07/2010	Easts	7	v	GPS	34
Round 16 - 31/07/2010	GPS	24	٧	Redlands	0
Round 17 - 7/08/2010	Wests	0	٧	GPS	45
Round 18 - 14/08/2010	GPS	41	٧	Logan City	14
Semi- Final - 22/08/2010	Brothers	8	٧	GPS	14
Preliminary Final - 29/08/2010	University of Qld	17	٧	GPS	18
Grand Final - 5/09/2010	Souths	13	v	GPS	12

#### **Third Grade**

Coaches: Rob Mills(C&M), Stephen Smith, Mania leti

#### **Brisbane Second Grade Competition**

At the beginning of the year, we asked the team what they themselves wanted to achieve this year and how they wanted to play; in other words, we asked them to build a team culture. The milestones below were underpinned by other points relating to acceptable team standards concerning attendance, respect, intensity and behaviour.

- 1. Make Yoku Rd our fortress by being undefeated at home we only had one very narrow loss
- 2. Win at least 13 round games we won 15
- 3. Make the semi-finals we made the Major Semi
- 4. Win the Div 1 2<sup>nd</sup> Grade Premiership we won 16-13 against Brothers

These young men realised that they would have to work to achieve the results they were after, and work they did! Pleasingly, it paid dividends not only for our team as a whole, but also for many individuals, with 25 players who started the year in 2nd Grade or below, playing in Reserve Grade at stages throughout 2010 and a further 6 going on to achieve Premier Grade honours.

Our team had little player stability; throughout the season we never fielded the same line-up in consecutive games. That shows the depth of talent throughout the grades. We have seen the future of GPS this year; with players such as Toby Chalmers, Tim Wrigley, Luke Johnston and Ben Laurie; they are all such "youngsters", but all with plenty of potential. When you also see the talent to come out of the Colts Program, I am sure you will see a bright future for Jeeps Rugby. The player we selected as "The Best Emerging Talent" for 2010 in 2<sup>nd</sup> Grade was Ben Laurie, let's hope he continues to progress, learn and build upon what he did this year, he has come a long way having started off the year in 5<sup>th</sup> Grade.

We had some very impressive individual performances this season and Sam Hill was voted by a combination of player and coach votes to be "Best and Fairest" for 2010. He led from the front, and Captained us home in the Grand Final. However, in order to succeed you must have a shared workload and we certainly had players ready to put their hands up; with 30 players receiving "Best and Fairest" votes over the course of the season. Some special mentions must go to Brad Houlihan, Craig Rogerson, Joel Potter, Sam Hill, Sam Litster, Sam Tewson, and Scott Armstrong; each having lead the side at times throughout the year with distinction and honour.

The Grand Final resembled many of our games this year; a tight, come from behind win. This team knew from the first round what it took to win tight games and continued to fight for victory for the full 70 minutes. In fact; of the 17 victories this season; 10 were within 7 points. The Grand Final result was made even more pleasing because everyone of the players had a part in planning this victory and seeing it come to life as we progressed through the season. Brothers are always hard to beat, and they were the benchmark for us all year. We kept working on our "incremental improvement" and achieved some very good standards of play culminating in our last play of the day which saw Michael Atkinson skip away from the defence at our 22m mark. He had the choice between Ryan Strelow and Rhys Jones when he drew the Brothers Fullback; Ryan then ran the last 50m to seal a memorable win!

A Grand Final victory never comes easy and is never achieved without help from many sources and I thank Steve Smith, my co-coach for his efforts, support and counsel; his forwards laid the platform for us all year. In fact, more than one of our opposition coaches had said that our pack was the hardest in the competition. Also, to Michael Dalby; our Manager, Manny leti; our technical assistant as well as Torko, Dave Park, Ryan Webster, Terry Donovan and all of the volunteers who help Jeeps be what it is, for all of their work behind the scenes. A special mention to Alex Pope; for his words before the Grand Final, as well as helping us early in the year with some talent identification.

And finally, I would like to thank each and every one of the players who helped us along the way, from the Grand Final starting XV, the bench players and to all of you who came on for us and performed at stages throughout the year, this victory would not have been achieved without you. You are as much a part of the season as the game day 23.

Rob Mills

Final Result – Premiers Competition Rounds Position – Second Played 18 Won15 Lost 3 Bonus Points 11 Points for 466 Points against 239



BACK ROW: Ed Milner, Brad Houlihan, Rey Slade, Sam Tewson, Jake Crank, Sam Litster, Joel Potter, Conor Reynolds.

MIDDLE ROW: Steve Smith (Coach), Ryan Strelow, Dave Jordan, Michael Atkinson, Rhys Jones, Toby Chalmers, Matt Winkley,
Rob Mills (Coach).

FRONT ROW: Adam Conway, Luke Schaefer, Hunter Lang, Craig Rogerson (Co-Captain), Sam Hill (Co-Captain), Scott Armstrong, Tim Wrigley, Dean Cunningham.

ABSENT: Michael Daiby (Manager), Mania leti (Assist Coach), Josh Bruce, Joey Webb. INSETS: (LtoR) Tom Rynders, Luke Johnston, Lionel Skipwith.

#### **GPS Third Grade Full Results Brisbane Second Grade Competition**

	1				
Round 1 - 10/04/2010	Souths	22	V	GPS	24
Round 2 - 17/04/2010	GPS	22	v	Brothers	21
Round 3 - 24/04/2010	Norths-QUT	23	v	GPS	26
Round 4 - 1/05/2010	GPS	15	v	University of Qld	12
Round 5 - 8/05/2010	Sunnybank	0	v	GPS	27
Round 6 - 15/05/2010	GPS	11	v	Easts	16
Round 7 - 22/05/2010	Redlands	0	v	GPS	48
Round 8 - 29/05/2010	GPS	12	v	Wests	5
Round 9 - 5/06/2010	Logan City	18	v	GPS	12
Round 10 - 19/06/2010	GPS	31	v	Souths	24
Round 11 - 26/06/2010	Brothers	36	v	GPS	7
Round 12 - 3/07/2010	GPS	20	v	Norths-QUT	6
Round 13 - 10/07/2010	University of Qld	14	v	GPS	15
Round 14 - 17/07/2010	GPS	27	v	Sunnybank	26
Round 15 - 24/07/2010	Easts	6	v	GPS	36
Round 16 - 31/07/2010	GPS	92	v	Redlands	0
Round 17 - 7/08/2010	Wests	0	٧	GPS	17
Round 18 - 14/08/2010	GPS	24	v	Logan City	10
Semi Final - 22/08/2010	Brothers	27	v	GPS	11
Preliminary Final - 29/08/2010	GPS	24	v	Souths	17
Grand Final - 5/09/2010	Brothers	13	٧	GPS	16

#### **Fourth Grade**

Coaches: David Lea, Daymon Tuka, Clayton Barry (M)

#### **Brisbane Third Grade Competition**

The 2010 season could be best described as the one that got away. In the minor Semi final against East's it was a try scored on the bell from inside the opposition's in goal that brought our season to an end. Sadly for us it was a game that we had dominated for the best part but couldn't deliver that final blow to put them away due to excellent East's defence. We learnt a harsh lesson that day that no one involved will forget; the need to play to the bell and that you need to take your opportunities when they are available will be remembered for a long time. That is the kind of result that will be in all our thoughts till we get the chance next season to make amends.

However tuff that finals result was a season is more than one game and our season in general was one of great achievements and highlights. We finished the 1<sup>st</sup> round with only one loss and were along with South's the bench mark of the competition. We were the only side to beat South's (Premiers) during the season and pushed them all the way in our 2<sup>nd</sup> encounter with a narrow loss where poor refereeing costing us badly. We averaged 29.4 points for per game and only conceded 14.5 against, making us 2<sup>nd</sup> in both for and against behind South's and can boast one of the best attack/defence records in the club. In round one of the competition we chalked up a rare century against Redlands, sadly Redlands were removed from the competition at the end of the 1<sup>st</sup> round and we were stripped of the for and against points for that fixture. Brad Houlihan scored 35 individual points in that Redlands game which would have made him not only the season highest point scorer but also given him the most points in a match but a fair margin. Apart from the hiding dished out to Redlands a 59 to 5 win over East's was probably the most satisfying win of the season, East's are a class opposition and we played to our full potential on that day embarrassing one of the previous year's finalists.

Once again it has been an absolute pleasure coaching the GPS 3<sup>rd</sup> grade side and being part of such a successful club in one it's most successful years. The premierships won have been testament to the hard work put in not only by the teams that collected the awards but by the entire playing group and club support staff, next season cannot come fast enough to continue the dominance that has been enjoyed all year long.

I Would like to thank Daymon Tuka our Forwards coach and Clayton Barry our manager for another enjoyable season as well as the 87 or so players that represented in 3<sup>rd</sup> grade during the season, Tuk's and I hope you guys got as much out of the experience as we did. A thank you also needs to go to Rod Torkington, Dave Park, Terry Donavan and all the coaches and managers from the other grades for all your support this year and making this season what it was.

Some of 2010's statistics.

Biggest winning margin: 59 to 5 v East's and unofficially(100 to 12 v Redlands)

Highest Point scorer: Cameron Harm (56)
Most tries: Luke Campbell (6)
Captain: Matt Blinkhoff

Vice Captains: Tim Sheppard, Anthony Graham, Tim Heenan, Dougal Blennerhassett

Semi Final East's 23 d GPS 18

Hopefully we will see everyone again in the New Year to do it all over.

David Lea

Finals Result – Semi-Finalists Competition rounds position – Third Played 16 won 11 lost 5 Bonus Points 11 Points for 471 against 232



BACK ROW: Paul McManaway, Ed Milner, Kelevi Tulcolo, Brad Houlihan, Julian Jefferis, Matt Kelly, Joel Potter, Richard Lee.

MIDDLE ROW: Clayton Barry (Manager), Dave Lea (Backs Coach), Luke Schaefer, Andrew Conroy, Tim Sheppard, Andrew Pope, Stephen Gaggin,
Angus Parteaus, Daymon Tuke (Forwards Coach)

Angus Porteous, Daymon Tuka (Forwards Coach).

FRONT ROW: James Park, Reid Thornton, Scott Armstrong, Anthony Graham, Matt Blinkhoff (c), Hunter Lang, Chris Brockhurst, Luke Campbell.

INSETS (LtoR): Trent Benett, Dougal Blennerhassett, Cameron Harm, Brad Jarro, Mogi Wei, Tim Wrigley, Mark Bennedick.

**GPS Fourth Grade Full Results Brisbane Third Grade Competition** 

GIST out the Grade 1	uli Kesults Di Isbali	C 1111	Iu	Tauc Competition	
Round 1 - 10/04/2010	Souths	19	٧	GPS	21
Round 2 - 17/04/2010	GPS	24	v	Brothers	12
Round 3 - 24/04/2010	Norths-QUT	10	v	GPS	46
Round 4 - 1/05/2010	GPS	22	٧	University of Qld	7
Round 5 - 8/05/2010	Sunnybank	41	v	GPS	17
Round 6 - 15/05/2010	GPS	59	v	Easts	5
Round 8 - 29/05/2010	GPS	25	٧	Wests	12
Round 9 - 5/06/2010	Logan City	6	v	GPS	29
Round 10 - 19/06/2010	GPS	5	v	Souths	14
Round 11 - 26/06/2010	Brothers	18	v	GPS	14
Round 12 - 3/07/2010	GPS	55	v	Norths-QUT	5
Round 13 - 10/07/2010	University of Qld	19	v	GPS	21
Round 14 - 17/07/2010	GPS	20	v	Sunnybank	24
Round 15 - 24/07/2010	Easts	23	٧	GPS	20
Round 17 - 7/08/2010	Wests	17	٧	GPS	48
Round 18 - 14/08/2010	GPS	45	٧	Logan City	0
Semi Finals - 21/08/2010	GPS	18	٧	Easts	23

#### Fifth Grade

Coaches: Andrew Taylor, Kallan Carthew, Luke Sexton(M)

#### **Brisbane Fourth Grade Competition as GPS**

2010 was our year in 4th Grade. - In a snap shot of the year, not only were we undefeated for 16 Rounds, we won a bonus point for each game, won the Minor Premiership and took out the Grand Final with a convincing win over 2009's winners, University, 19-8. Fantastic effort.

As a team we had some players from the year before in 4th grade and additions of some young and exciting talent, that hopefully can stay fit and healthy and serve GPS for many years to come. 4th grade didn't have a backs coach in the preseason, but from nowhere Kallan Carthew arrived. The players and the other coaches found Kal an enthusiastic and approachable coach, wanting to bring his own style of play but also willing to embracing what the players had to offer.

The most pleasing part of the season wasn't the four tries in each game and wasn't winning every game although great, it was the 129 points scored against us during the regular season. A big commit was placed on even if we are beating team convincingly to have pride in our defensive line.

The forwards stayed as a relatively stable group though the year, with Ben Armstrong, Brett Frostick, Stan Satui, Alex Grace and Ben Keane making up the front row for the major part of the season. Jules Jefferis, Adam Stone, Frasier Brown and Tomas Kent made up the second row and Phil Mayze, Nathan Shaw, Steve Gaggin, Jack Fairweather, Ryan Nugent and Eddie Nanai made up the back row. Unfortuntly Stani, Jules, T.K, Nugget missed the finals due to injury. A big thank must be made James "buff/mustard" Thomson who came back to fourth grade in the finals and played one of his best games in the grand final that I have seen him play at GPS.

What a year we had in the backs!! . While I was finding my 'Grades legs', I had a lot of talent to work with. First of all a big thank you to Andrew "Squiz' Taylor for allowing me to work with him and the guys this season, you are a legend mate!

And to the backs. It was a pleasure to coach and work with such a talented group of footballers. Each one of the players has earned an honourable mention for the class they have shown this season: Rico, Sammy, Andy C, Reidy, Macca, Sammy Smith, Longy, Kimmy Jones, Fev, Shawrie, Boydos, Bob, Alex Wallace, Huevy, Andy J, Olli J. I hope to see you all again next year, and hopefully playing in higher grades, as you deserve it.


A big thank you to Luke Sexton, the team's manager. He was not seen very much during the year except on game days when his voice echoes around the grounds, spraying refs and players. His water management system was flawless and envied by managers all over Brisbane, and hopefully seen again next year.

To all the players thank you very much for all of your hard work and commitment to myself and Kal, I hope to see everyone again next year pushing the players in teams above to work harder in training and games to keep their positions, this in turn making GPS an even stronger club

Thanks for a great season Squizzy

Andrew (Squizzy) Taylor

Finals Result Premiers
Competition Rounds Position – First
Played 16 Won 16 Lost 0 Bonus Points 16
Points for 658 Points against 129



BACK ROW: Thomas Kent, Nathan Shaw, Elliett O'Shea, Ben Armstrong, Julian Jefferis, Adam Stone, Stephen Gaggin, Alex Grace. MIDDLE ROW: Luke Sexton (Manager), Kailan Carthew (Assistant Coach), Ryan Nugent, Ben Keane, Fraser brown, Will Phillips, Alex Wallace, Oliver Jones, Andrew Taylor (Coach), Jack Fairweather.

FRONT ROW: James Park, Sam Smith, Andrew Jones, Reid Thornton, Brett Frostick (c), Sam Rogers, Phil Mayze, Jack Van Den Heuvel.
INSETS (Lto R): Stan Satul, Matt Richards, Bobby Shallcross,
ABSENT: Eddie Nanai, David Irvine, Kim Jones, James Long.

**GPS Fifth Grade Full Results Brisbane Fourth Grade Competition** 

Round 1 - 10/04/2010	Souths	8	٧	GPS	53
Round 2 - 17/04/2010	GPS	52	٧	Brothers	0
Round 3 - 24/04/2010	Brisbane Irish	5	v	GPS	67
Round 4 - 1/05/2010	GPS	24	٧	University of Qld	17
Round 5 - 8/05/2010	Sunnybank	20	٧	GPS	27
Round 6 - 15/05/2010	GPS	24	٧	Easts	5
Round 7 - 22/05/2010	GPS	0	٧	Вуе	0
Round 8 - 29/05/2010	GPS	35	٧	Wests	0
Round 9 - 5/06/2010	Logan City	5	٧	GPS	31
Round 10 - 19/06/2010	GPS	27	v	Souths	19
Round 11 - 26/06/2010	Brothers	0	٧	GPS	45
Round 12 - 3/07/2010	GPS	86	v	Brisbane Irish	0
Round 13 - 10/07/2010	University of Qld	19	٧	GPS	29
Round 14 - 17/07/2010	GPS	55	٧	Sunnybank	14
Round 15 - 24/07/2010	Easts	12	v	GPS	22
Round 16 - 31/07/2010	GPS	0	٧	Вуе	0
Round 17 - 7/08/2010	Wests	5	٧	GPS	48
Round 18 - 14/08/2010	GPS	33	٧	Logan City	0
Semi Finals - 21/08/2010	GPS	23	v	University of Qld	29
Preliminary Finals - 28/08/2010	GPS	31	v	Easts	8
Grand Final - 4/09/2010	GPS	19	v	University of Qld	8

#### Sixth Grade

Coaches: James Thomson

#### Queensland Suburban Rugby Union, Scotney Cup Competition

The Scotney Cup embodies everything that grass roots club rugby is all about that is playing with your mates and playing for the love of the game. Players this year who played Scotney were asked to travel to the far corners of the Brisbane suburban competition to play teams many of us have never heard of before.

Scotney represented the 6<sup>th</sup> team to play on Saturday and as such became a place to develop many young players who would later on through the year go into higher teams were many made a significant difference. In total Scotney used 63 players, for many it was their first year in grades football and each one applied themselves to their fullest through the season against hardened opposition.

The final result in the semi final and the 5-5 win/lose ratio really does not represent the positives that came from this season that cannot be put into simple numbers. The experience that these young players gained over the season from the size of the opposition to the travel they had to do will make them much better in the coming seasons.

Many thanks must go to Darryl Lindsey, Chris Booth, Chris Fullerton and "Manny" for their efforts over the year in the coaching and management department when no one else would lend a hand. Also many thanks to Rod Torkington and the management committee for their help and guidance throughout the season.

Congratulations must also go to Kim Jones and Dugald "Junior" Park on winning best and fairest and best forward respectively, and to Ben Laurie for his award in second grade.

While we could not bring the Scotney Cup home this year, we can be proud of our efforts as a team and also a club given many players who started in Scotney this year went on to play integral roles in the premierships won by second and fourth grade this year.

In closing I want to thank the players who made this season one of the most enjoyable and challenging experiences in rugby I have ever had. To see the team bond and develop the way you did into a legitimate threat to win no matter who or how many players you had on the field showed the resilience, skill and heart that GPS rugby football is all about. Thank you again and best of luck in your rugby future.

Cheers,

James "Buff" Thomson

Competition Rounds Position – Fourth Played 11 Won 5 Lost 6 (inc. 1 forfeit) Bonus Points 4 Points for 192 Points against 201

#### No Photo available

GPS Sixth Grade Full Results QSRU Scotney Cup Competition

Round 2 - 17/04/2010	GPS	36	v	Ipswich	5
Round 3 - 24/04/2010	Southern Bay	7	٧	GPS	15
Round 4 - 1/05/2010	GPS	5	٧	Sunnybank (1)	7
Round 5 - 8/05/2010	GPS	0	v	Вуе	0
Round 6 - 15/05/2010	GPS	0	v	Вуе	0
Round 7 - 22/05/2010	GPS	36	v	Southern Bay	19
Round 8 - 29/05/2010	University of Qld (1)	27	٧	GPS	5
Round 9 - 5/06/2010	GPS	21	v	University of Qld (2)	5
Round 10 - 19/06/2010	GPS	0	v	Вуе	0
Round 11 - 26/06/2010	GPS	38	v	Sunnybank (2)	19
Round 13 - 10/07/2010	GPS	0	v	University of Qld (1)	41
Round 12A - 14/07/2010	GPS	17	v	Sunnybank (1)	27
Round 14 - 17/07/2010	University of Qld (2)	29	v	GPS	19
Round 15 - 24/07/2010	Ipswich	WOF	٧	GPS	0
Semi Final - 31/07/2010	Southern Bay	19	٧	GPS	14

#### Seventh Grade

Coach: Jono Downing, Mick Downing (M)

#### Queensland Suburban Rugby Union, Normanby Cup Competition

This year 35 footballers donned the blue and green jersey to form the GPS Normanby Cup Squad. They banded together in all weather conditions to play rugby on Friday nights under lights. The squad consisted of those players who were unable to commit to regular training, Saturday fixtures or who simply were not happy with 1 game of rugby a week.

The squad had an international flavour. Australia, New Guinea, New Zealand, South Africa, Samoa, Italy, and England were all represented. The squad was valiantly co captain / coached by Jono Downing and Shane Warren.

The Normanby Cup competition consisted of eight teams, each team playing each other twice in a total of 14 pool games plus finals. It was apparent that the squad had the potential to go deep into the competition. The individual skill levels available were awesome. However that inconsistent attendance at training and the transient nature of players in the squad caused a lack of team cohesion. This transferred to the pitch and led to frustrating losses in the early fixtures.

As the season progressed injuries and absences reduced the squad to 17 core players. However the stability in the squad led to combinations and game plans emerging, with spectators being treated to an entertaining brand of rugby. The team finally hit its straps and began to fire! The team won 3 of the second round games, and would have won more but finally the lack of available players took its toll. The team was forced to forfeit twice and subsequently suffer a premature exit from the finals.

To mention individual performances would be an injustice to the squad. All the guys that wore the GPS jersey gave of their all and never left anything in the tank. There were excellent contributions week in and week out. Whilst some were obviously more noticeable in games than others, all were just as valuable.

Team awards are:
Best and Fairest – Pat Trubshaw
Best Back – Ryan Nugent
Managers Award – Eamon Lindsay

Great effort guys, see you all next season. Just run it.

Congratulations to 2010 Premiers Norths QUT and grand finalists Logan on their performances.

Mick Downing Manager

Competition Rounds Position – 8th Played 14 Won 4 Lost 10 (inc. 2 Forfeit) Bonus Points 5 Points for 197 against 326

#### No Photo Available

GPS Seventh Grade Full Results QSRU Normanby Cup Competition

GI D Deventin GI	auc Fun Kesmis QSK	CITOTIII	<u>шил</u> ,	Cup Compenies	
Round 1 - 9/04/2010	Norths-QUT	33	٧	GPS	5
Round 2 - 16/04/2010	Easts	22	v	GPS	14
Round 3 - 23/04/2010	Logan City	27	v	GPS	20
Round 4 - 30/04/2010	GPS	19	v	Souths	15
Round 5 - 14/05/2010	GPS	10	v	Brothers	30
Round 6 - 21/05/2010	Easts Longhorns	29	٧	GPS	5
Round 7 - 28/05/2010	GPS	14	v	Sunnybank	23
Round 8 - 4/06/2010	GPS	7	v	Norths-QUT	19
Round 9 - 18/06/2010	GPS	43	v	Easts	12
Round 10 - 25/06/2010	GPS	12	v	Logan City	17
Round 11 - 2/07/2010	Souths	45	v	GPS	0
Round 12 - 9/07/2010	Brothers	15	٧	GPS	31
Round 13 - 16/07/2010	GPS	17	٧	Easts Longhorns	7
Round 14 - 23/07/2010	Sunnybank	WOF	٧	GPS	0

#### **Eighth Grade**

Coach: Kel Cronin

#### **Queensland Suburban Rugby Union, Wyatt Cup Competition**

2010 was another successful year for GPS in the Wyatt Cup. With only 4 players remaining from last year's premiership winning team, it was unsure how the new crop of players would perform.

Throughout the season the team used well over 30 players which show the enthusiasm for players to represent GPS. With a mix of players fresh out of the colts ranks and club stalwarts, it was a recipe for exciting rugby.

The team won 9 matches and lost 4 during the regular season. Two of the losses were to East Longhorns, the team GPS would eventually defeat in the grand final.

GPS finished  $2^{nd}$  in the regular season to set up a major semi final against East Longhorns which GPS lost 21-5. There was however, a quiet confidence amongst the playing group that if they could get the chance to play East Longhorns again the result would be different.

The following week GPS beat Med XV 17 - 8 in a dominant forwards display which set the tone for the Grand Final in one week's time.

The Grand Final rematch started similar to the previous year with GPS dominating East Longhorns. The GPS forward pack did not take a backward step taking the game to their larger opponents. GPS were leading 22 - 7 at halftime with the scores at fulltime 29 - 25 with East Longhorns scoring a try in the final seconds to make the score more respectable.

Man of the match for the Grand Final was five-eight Brett Gilding. Other awards presented to individual players were Harry Elliot (Best and Fairest) and Brett Gilding (Best Back).

Kel Cronin Coach

Competition Rounds Position – Second Played 14 (inc. 1 forfeit) Won 9 Lost 4 Draw 1 Bonus Points 7 Points for 262 against 224



#### WYATT CUP - 2010 - PREMIERS

BACK ROW: John Lutwyche, Robert Harvey, Marcus Chisholm, Simon Blanch, Tom Elliot, Richard Graham, Sam Thompson, Michael D'arcy, Sam Maynard, Harry Elliot.

MIDDLE ROW: Matthew Beacroft, Tom Cannon, Alex Farquhar, Brendan Ketter, Brandon Akerstrom, James Perriss, Matthew Geck, Angus Porteous, Luke Howland (Manager).
FRONT ROW: Michael Scanlan, Nick Manfield, Anton Blow, Rowan Sedgwick (vc), Kell Cronin (c), Steven Langeveld, Josh Dibella, Brett Gliding.

ABSENT: Giles Chisholm, Cameron Locke, Bryan Lightford.

**GPS Eighth Grade Full Results Brisbane Wyatt Cup Competition** 

Round 1 - 9/04/2010	Brisbane Irish	24	٧	GPS	24
Round 2 - 16/04/2010	Ag Vet	5	٧	GPS	18
Round 3 - 23/04/2010	St Leo's Old Boys	29	٧	GPS	36
Round 4 - 30/04/2010	GPS	10	٧	Wests	24
Round 5 - 14/05/2010	GPS	24	٧	Med XV	12
Round 6 - 21/05/2010	Easts Longhorns	13	٧	GPS	8
Round 7 - 28/05/2010	GPS	7	٧	TC Beirne School of Law	18
Round 8 - 4/06/2010	GPS	26	٧	Brisbane Irish	17
Round 9 - 18/06/2010	GPS	22	٧	Ag Vet	10
Round 10 - 25/06/2010	GPS	10	٧	St Leo's Old Boys	0
Round 11 - 2/07/2010	Wests	18	v	GPS	20
Round 12 - 9/07/2010	Med XV	5	v	GPS	20
Round 13 - 16/07/2010	GPS	12	v	Easts Longhorns	27
Round 14 - 23/07/2010	TC Beirne School of Law	22	v	GPS	25
Semi Final - 30/07/2010	Easts Longhorns	21	٧	GPS	5
Preliminary Final - 6/08/2010	GPS	17	٧	Med XV	8
Grand Final - 13/08/2010	Easts Longhorns	24	v	GPS	29

#### **GPS Colts**

Season 2010 came upon us with a new coaching group, our own dedicated fitness guru and plenty of new blood to mould into the GPS way. Alan Mills and Shane Arnold were appointed as Premier Colts coaches, Tony Rogers and Adam Heather (later joined by Tom Gardiner) had charge of Colts 1 and Alex Corley and Liam Wiltshire were the lucky winners of the Colts 2 prize.

The coaching and management group met early to plan the season ahead and it was decided that the aim of the group should be three Colts premierships. Many people thought that was being a little arrogant and getting somewhat ahead of ourselves. The good news is we almost pulled it off. Premier Colts and Colts 1 won their premierships and Colts 2 were runners up after scoring three tries to two in a gripping Grand Final.

Premier Colts lost four of the first five games and there were many people calling from the rooftops that the coaches were out of their depth and needed some assistance. Within the group, however, there was no panic and the team lost only one of its remaining thirteen fixtures, and that by one point, before succumbing to Gold Coast by two points in the semi final. A comfortable victory over University in the Preliminary Final meant another meeting with the Breakers on Grand Final day. A beautifully structured game plan gave GPS a 25-10 victory and its first Premier Colts premiership since 2000. A special word of thanks to Premier Grade regulars Chris Nasiganiyavi and Mat Garland for the way they seamlessly joined the Premier Colts group at the end of the year. I think both the team and the two young men gained much from the, ultimately successful, interaction.

Colts 1 were undefeated through the first round but injuries coupled with a bit of "victory fatigue" saw them lose some form in the latter half of the season. The coaches and manager Steve Taylor pulled things together when it was needed and it resulted in them scoring fifty points to destroy University in the major semi final. A week's break was well earned and when called on to face the giant Sunnybank juggernaut in the Grand Final, these boys were up to the mark. A hard won 17-14 win was just reward for a great season.

The Colts 2 competition commenced with twelve teams and it was decided that, after all teams had played each other once, the competition would be split into two pools of six to maintain interest until the end of the season. With a number of clubs having their only Colts team in this grade, it became difficult for some of the clubs fielding multiple Colts teams to compete. This was the case with GPS and after the first round of fixtures we were in 9<sup>th</sup> place and hence consigned to Pool B. A great victory over Ipswich and a serious mauling of University (2) pushed this side to 8<sup>th</sup> and a meeting with Logan City in the Pool B major semi final. A great win by the lads, some of whom were playing at Ballymore for the first time, propelled them into a Grand Final. Logan won through for a rematch and, alas, the dream was snuffed out with a 24-27 loss.

Thank you, on behalf of the Colts Management Group, to all the players, parents and supporters who proved time and again that, despite mumblings to the contrary, GPS is the best club in Brisbane. Winning is very important but enjoying the game you love, playing with mates new and old and celebrating a win or, not too often, a loss at Yoku Road, is still way up there with ways to spend a Saturday.

Thank you to the coaching and support staff mentioned earlier for your dedication and drive to make our young men better players and better people and for your ultimate success in winning two (almost three) premierships. A massive thank you to Ryan Webster, Steve Taylor and Pat Leydon, our team managers, for the wonderful job you did, and the countless hours of effort you put in, to keep the whole process ticking along smoothly.

To Matt Winkley, Dave Calvisi and our terrific band of physios, thank you for getting the boys fit and keeping them fit so they could achieve the successes they did. And thank you for often having the wisdom and strength to tell the players what they had to know and not necessarily what they wanted to know.

To Dr. Pauline Smith, Dr. Phil Manfield and Dr. Greg Smith, a big thank you from all the players, coaches and managers for your outstanding skills and selfless dedication. To the Committee of our great club, thank you for your support and guidance over this and previous years. I hope the Colts teams made you proud.

And finally, to our General Manager, Rod Torkington, for his ability to get things done and for his wise counsel about all things rugby.

Terry Donovan Colts Director

#### **Premier Colts**

Coaches: Shane Arnold, Alan Mills, Ben Silec (M), Ryan Webster (M) David Calvisi (Physio) Matthew Winkley (Trainer)

#### **Queensland Premier Colts Competition**

A new coaching and management team was formed at the start of the season as a result of the previous members moving on after a lengthy period with the boys. Shane Arnold, Alan Mills, Ryan Webster and others came on board to take on the group at the start of this year. Off the field the season started early with many of the boys that would make up the Premier Colts squad joining their new Strength and Conditioning coach Matt Winkley in pre-pre season training in the later stages of last year. At the beginning of the official pre season the numbers continued to grow as the boys competed to be named the King of Strength and Conditioning for the colts programs.

On the field it was a slow start in with the first 3 games not going our way by margins of less then 3 points, some may have been excused for thinking this was going to be a long season. After a less the convincing win over the last place Norths and a one sided score line against Sunnybank the week later the boys and coaches were forced to take stock off a season that saw them with only one win from five games. The Sunnybank game also highlighted a problem when Shane Arnold was concussed in his earlier game and couldn't remember he actually was the coach.

To the credit of all those involved the boys turned the season around in dramatic fashion only loosing another two games and drawing one on the road to winning the premiership. The team built the recovery around a growing belief in each other and a much improved defensive record that ended up as the best in the competition.

Every member of the final 25 man squad that took the field against the Gold Coast in the Grand Final had developed strongly throughout the year. It is hard to single out players from the team but Nick Frisby, Tim Southwood, Jack Marshall, Jack Bremner, James Herbert, Todd Winkley and Pat Smith were just a few standouts.


The season was also built from the support of the Colts 1 and Colts 2 players that took to the bench for the games and also the four boys who suffered season ending injuries of the last 20 or so week. A special mention to Pat Selwood, Rory Callaghan and Tim Rogers who were constants on the sideline and at training to help in any way they can. As in all years we also benefited from the support of the staff of All Sports with David Calvisi in particular making a massive difference to the boys.

Top points scorer was flyhalf Pat Smith with 125 while winger Todd Winkley topped the clubs list of try scorers with 17. GPS scored 476 points for and only conceded 309.

Ryan Webster Premier Colts Manager

Competition Rounds Position – Second Played 18 Won 12 Lost 5 Drawn 1 Bonus Points 14

Points For: 309 Against:167



BACK ROW: Pompy Toolis, Rory Callaghan, Alex Toolis, Jack Bremner, Josh Whiting.

MIDDLE ROW: Ryan Webster (Manager), Shane Arnold (Coach), Tim Rogers, Michael Shalicross, Pat Smith, Tim Southwood, Jack Marshall,

Terry Donovan (Colts Director), Pat Selwood.

FRONT ROW: Kurt Gelsomino, Michael Saunders, James Crook, Nick Frisby (Captain), James Herbert, Dylan Lindsay, Tim Richards.
INSETS: Todd Winkley, Alan Mills (Coach), Casey Brealy.

GPS PremierColts Full Results Queensland Premier Colts Competition

Round 1 - 10/04/2010	Souths	31	٧	GPS	29
Round 2 - 17/04/2010	GPS	17	v	Brothers	20
Round 3 - 24/04/2010	Norths-QUT	12	v	GPS	17
Round 4 - 1/05/2010	GPS	27	v	University of Qld	32
Round 5 - 8/05/2010	Sunnybank	33	v	GPS	8
Round 6 - 15/05/2010	GPS	29	٧	Easts	26
Round 7 - 22/05/2010	Rugby Gold Coast	19	v	GPS	22
Round 8 - 29/05/2010	GPS	38	٧	Wests	11
Round 9 - 5/06/2010	Sunshine	17	v	GPS	25
Round 10 - 19/06/2010	GPS	31	٧	Souths	0
Round 11 - 26/06/2010	Brothers	23	٧	GPS	22
Round 12 - 3/07/2010	GPS	64	v	Norths-QUT	0
Round 13 - 10/07/2010	University of Qld	5	٧	GPS	19
Round 14 - 17/07/2010	GPS	24	٧	Sunnybank	24
Round 15 - 24/07/2010	Easts	15	v	GPS	25
Round 16 - 31/07/2010	GPS	31	v	Rugby Gold Coast	26
Round 17 - 7/08/2010	Wests	0	v	GPS	29
Round 18 - 14/08/2010	GPS	19	v	Sunshine Coast	15
Semi Final - 22/08/2010	Rugby Gold Coast	30	v	GPS	28
Preliminary Final - 29/08/2010	GPS	50	v	University of Qld	33
Grand Final - 5/09/2010	Rugby Gold Coast	10	v	GPS	25

#### **Colts Two**

Coaches: Tony Rogers, Adam Heather, Steve Taylor(M)

#### **Brisbane Colts 1 Competition**

In what can be described as a year for tearing that 'monkey off the back' the Colts 1 side in their 3<sup>rd</sup> successive grand final left Ballymore with the cup – PREMIERS.

The season started well, undefeated at the halfway point. The first round was the round of scorching backs with James Bell, James Dever, Cesar Brenot, Pat Costello and Casey Brealy all prominent on the score card plus James Crooks contributing with the boot. The goal was to be in the top 2 at the end of the competition round and we were well on the way.

As with Colts, the second round proved tougher and the injury toll hit hard in the backs. Rory Tims and our own Mr Consistency, Jack Keys held the back line together. Many thanks to the colt 2 guys Xander Cook, Joel Norris, James and Nick Dean and Pat Tancred who spent a lot of time with the squad this round. With the backs down, it was the forwards turn to stand up and that they did, lead well by Sam Houlihan we had Sam Champtaloup, Keiran Johnston, Angus Kenny, Josh McKinnon, Jack Heather, Sam Heinke, Andrew Bassett, and Josh Tuqiri all leading the way. So much was forward dominance that Michael Shallcross took over as leading try scorer, backed up with Tonga Maafu's strength and our Mr Minute Man in Tom Notting whose knees were buckling but he put in where required. Again support was required from Colts 2 and Matt Baker, Mark Toohey, Eamon Tierney and Alex Champtaloup supported. With a bye in the last game, a nervous wait and point's differential gave us the minor premiership over University for the competition.

Then the finals, we had Crooky and Cairan McWhirter back from Prem colts and injury, a half fit Dever but he was not going to miss out and the injured Casey Brealy as the team mascot. The backs and forwards came together; well lead again by Houli with McWhirter as the backline general, all the guys were exceptional, focused and played right down the line of the game plan.


This could not have come together without Tony and Adam as coaches, a very analytical approach and instruction on how to perfect the game plan, it was well executed and the boys learned a lot, especially about smart rugby. Tom Gardner was an assistant backs coach and the team support of David Lynch, Richie McKinnon, and Peter Silversmith in running water and messages each week was well received.

#### Regards

Steve Taylor Manager Colts 1

(PS the coaches, support staff and players would like to thank Steve for his professional approach to keeping us all organised and out of trouble and his invaluable insight into the game. We would not have achieved what we did this year without him. – Tony and Adam)

Competition Position Minor Premiers and Premiers Played 12 Won 9 Lost 2 Draw 1 Bonus Points 6 Points for 342 Against 153



BACK ROW: Andrew Bassett, Michael Shalicross, Sam Heinke, Kieren Johnston, Alex Champtaloup, Tom Notting, Sam Champtaloup.
MIDDLE ROW: Tony Rogers (Coach), Tom Gardiner (Coach), Joel Norris, Jack Heather, James Bell, Cesar Brenot, Angus Kenny,
Adam Heather (Coach), Steve Taylor (Manager).

FRONT ROW: Rory Tims, Josh Tuqiri, Alexander Cook, Sam Houlihan, James Dever (Captain), Josh McKinnon, Jack Keys, Nick Deans.
ABSENT: Lachian Amerena.
INSETS: (Lto R) Claran McWhirter, Patrick Costello, Casey Brealy.

**GPS Colts Two, Full Results Brisbane Colts 1 Competition** 

Round 1 - 10/04/2010	Souths	5	v	GPS	48
Round 2 - 17/04/2010	GPS	55	٧	Brothers	5
Round 4 - 1/05/2010	GPS	22	v	University of Qld	17
Round 5 - 8/05/2010	Sunnybank	12	v	GPS	13
Round 6 - 15/05/2010	GPS	21	v	Easts	19
Round 7 - 22/05/2010	GPS	0	v	Вуе	0
Round 8 - 29/05/2010	GPS	48	v	Wests	7
Round 9 - 5/06/2010	GPS	0	v	Вуе	0
Round 10 - 19/06/2010	GPS	14	v	Souths	14
Round 11 - 26/06/2010	Brothers	0	v	GPS	17
Round 13 - 10/07/2010	University of Qld	29	v	GPS	19
Round 14 - 17/07/2010	GPS	27	v	Sunnybank	22
Round 15 - 24/07/2010	Easts	23	v	GPS	18
Round 16 - 31/07/2010	GPS	0	v	Вуе	0
Round 17 - 7/08/2010	Wests	0	v	GPS	40
Round 18 - 14/08/2010	GPS	0	v	Вуе	0
Semi Final - 21/08/2010	GPS	52	v	University of Qld	25
Grand Final - 4/09/2010	GPS	17	٧	Sunnybank	14

#### **Colts Three**

Coaches: Alex Corley, Liam Wiltshire, Patrick Leyden (M)

#### **Brisbane Colts 1 Competition (Pool B)**

Season 2010 was a successful year for the Colts 2 team. Although losing the Grand Final by the slimmest of margins, the team successfully introduced a number of first year colts into the Brisbane Club Rugby scene. At the start of the season, Colts 2 had the difficult task of fitting 32 players into one team with the aim of everyone getting a run, and by the end of the season we had used all 32 players in our march to the Grand Final.


The team played 12 tough games throughout the season. The boys started slowly with losses to Wynnum, Redcliffe and Sunnybank however the last 6 weeks of the season were truly inspirational with fantastic wins over Uni, Ipswich and Logan. Special mention should be made to Henry Hall our best and fairest player for 2010 and Alex Champtaloup our Best Forward for 2010. During these last 6 weeks Liam Beatty and Patty Leyden showed the way by forging a close friendship, which allowed everyone to witness and follow.

Our finals campaign began with a tough 20 to 14 win over Logan. This put the boys through to the Grand Final against Logan again in the Grand Final. Unfortunately the team couldn't repeat their earlier performance and went down by 3 points. You should all be very proud of your efforts and the club will grow stronger with the friendships made and talent, which was on display.

A big thank you to Liam Wiltshire who turned our forwards into a dominate pack, especially during the finals and Pat Leyden for managing the players and making sure we were prepared each week. A special thank you to Charlie Begg and Alex Pope who worked closely with all the players over the last few weeks and Terry Donovan who is the heart and soul of GPS colts rugby.

Alex Corley Coach

Competition Rounds Position – Runners-Up Pool B Played 12 Won 2 Lost 9 Drew 1 Bonus Points 5 Points For 193 Against 282



BACK ROW: Patrick Rostron, Patrick Tancred, Tim Nugent, Alex Champtaloup, Nick Tregenza, Matt Baker.

MIDDLE ROW: Liam Wiltshire (Coach), Stuart Donnelly, Lewis Cassano, Raymond Neill, Eamonn Tiernan, Isaac McConnell,
Pat Leydon (Manager).

Pat Leydon (Manager).
FRONT ROW: Gerry Streek, Alexander Cook, Patrick Schmidt, Joel Norris, Henry Hall (Captain), Liam Beatty, Nick Deans, Gene Lifu.
ABSENT: James Deans, Lachlan Amerena, Ashley Cassano, Mark Toohey, Sam Lyons, Sam Creedon, Angus Jones, Sam Andrews.
INSET: Alex Corley (Coach), Lachlan Hastings, Kyle Lovi, Isaac Scheer\, Sam Andrews.

#### GPS Colts Three, Full Results Brisbane Colts 2 Competition

Round 1 - 10/04/2010	GPS	19	٧	University of Qld (2)	19
Round 3 - 24/04/2010	Ipswich	15	٧	GPS	7
Round 4 - 1/05/2010	GPS	0	٧	Вуе	0
Round 5 - 8/05/2010	GPS	7	v	Easts	38
Round 6 - 15/05/2010	GPS	3	٧	Wynnum	40
Round 8 - 29/05/2010	GPS	7	٧	University of Qld (1)	15
Round 9 - 5/06/2010	Logan City	17	٧	GPS	15
Round 10 - 12/06/2010	Redcliffe	43	٧	GPS	20
Round 12 - 26/06/2010	Brothers	15	٧	GPS	12
Round 13 - 3/07/2010	Sunnybank	48	٧	GPS	10
Round 14 - 17/07/2010	GPS	26	٧	Logan City	32
Round 15 - 24/07/2010	University of Qld (2)	0	٧	GPS	45
Round 16 - 31/07/2010	GPS	22	٧	lpswich	0
Semi Final - 21/08/2010	Logan City	14	٧	GPS	20
Grand Final - 4/09/2010	Logan City	27	٧	GPS	24

Note: after round 13 the Brisbane Colts 2 competition was split into Pool A and Pool B. GPS was placed in Pool B

#### Player Representative Honours 2010

Peter Hynes Australia

Top Try Scorer

Queensland Lei Tomeki, Peter Hynes **Brisbane City** Jono Ellis, Joao Caldeira-Santos

Chris Nasiganiyavi And Josh Tugiri (Fiji Under 20) Internationals

Representatives Nick Frisby, Mat Garland, Chris Nasiganiyavi, Pat Smith And

Todd Winkley (City Under 19 Squad)

**QRU** Award (Queensland Rugby Premier Colt Of The Year) Nick Frisby

#### **GPS Trophies 2010**

**Trophy** Awarded To

100 Points for Season Pat Smith (125); Matt Garland (124);

Reid Thornton (107); Bradley Houlihan

(105)

Todd Winkley (17)

Best & Fairest (Premier Grade) Jono Ellis Most Improved (Premier Grade) Josh Logan Best & Fairest (Reserve Grade) Mark Donaldson Best Back (Reserve Grade) Nick Zangari Best & Fairest (Third Grade) Sam Hill Best Emerging Talent (Third Grade) Ben Laurie Best & Fairest (Fourth Grade) Anthony Graham

Best Forward (Fourth Grade) Mogi Wei Best & Fairest (Fifth Grade A) Phil Mayze

Matthew Richards Best Back (Fifth Grade A)

Best & Fairest (Sixth Grade) Kim Jones Best Forward (Sixth Grade) **Dugald Park** Best & Fairest (Seventh Grade) Pat Trubshaw Best Back (Seventh Grade) Ryan Nugent Best & Fairest (Premier Colts) Nick Frisby Tim Southwood Best Forward (Premier Colts) Sam Houlihan Best & Fairest (Colts 1)

Best Back (Colts 1) Rory Tims Best & Fairest (Colts 2) Henry Hall Best Forward (Colts 2) Alex Champtaloup Best Junior Clubman Steve Taylor

**Best & Fairest Colt** Nick Frisby Spirit of the Colts Award Jack Keys Spirit of Club Rugby Martin Silec

Andrew Taylor & Kal Carthew Outstanding Achievement in Coaching - Patron's Trophy

Best Club Man Daymon Tuka John Harris Memorial Steve Miller Ben Tune Cup Chris Nasiganiyavi

**Humphrey Bere Memorial** Liam Ferguson; Mark Donaldson; Julian

> Jefferis Rob Melloy

In Appreciation

#### **GPS Player Statistics 2010**

																l	l	l		
		е	ge	de	ale															Ī
		Brisbane 1st Grade	Brisbane 2nd Grade	Brisbane 3rd Grade	Brisbane 4th Grade	d	Cup		S	ts 1	ts 2									م، ا
		1st	2nc	3rd	e 4th	Scotne20 Cup	Normanb20 Cup	Jup	Premier Colts	Brisbane Colts 1	Brisbane Colts 2		rem	q		ons	٠.	als		Career Points
	Premier	ane	bane	bane	bane	tne2	man	W20att Cup	mier	bane	bane	_	Career Prem	Career Club		Conversions	Penalties	Field Goals	ts	er P
Name	Prei	Brisk	Bris	Bris	Bris	Sco	Nori	W2(	Prei	Bris	Bris	Total	Care	Care	Tries	Con	Peni	Field	Points	- Care
Brandon AKERSTROM								8				8	0	8						
Dominic AMERENA	5	4		3								12	5	50						10
Lachlan AMERENA									2	3	6	11	0	11	2				10	10
Sam ANDREWS											10	10	0	10						
Benjamin ARMSTRONG					17	1						18	0	54	4				20	25
Scott ARMSTRONG		1	13	7	3							24	0	107	2				10	39
Shane ARNOLD		1		10				1				12	29	117	3	3	2		27	421
Michael ATKINSON		9	9	1								19	0	56	9	4	1		56	111
Matthew BAKER										7	11	18	0	35	1				5	25
Nathan BAKES							1					1	0	43						
Daniel BARTLETT					3	2						5	0	5	2				10	10
Andrew BASSETT									9	8		17	0	35						5
Matthew BEACROFT						1		12				13	0	46	5				25	35
Denis BEATTIE						4	10					14	0	80	3				15	25
Liam BEATTY											9	9	0	9						
Nicholas BEESLEY										1	7	8	0	14	1				5	5
James BELL									7	9		16	0	28	8	1			42	82
Trent BENETT				13	2							15	0	210	2				10	25
Mark BENNEDICK		1		4		2						7	76	102	6	6	1		45	247
Dale BEST		1										1	0	1						
Paul BEUTEL					1	7						8	0	22	1				5	5
Simon BLANCH							3	13				16	0	32						35
Dougal BLENNERHASSETT			3	5								8	14	45						30
Matt BLINKHOFF			1	13								14	1	152	1				5	55
Anton BLOW								8				8	0	124	1				5	293
Joel BOOGERS					1							1	54	86	1				5	220
Casey BREALY									9	6		15	0	29	3				15	35
Jack BREMNER									20	3		23	0	39	4				20	20
Cesar BRENOT										13		13	0	13	4				20	20
Christopher BROCKHURST				7								7	0	69	1	1			7	131
Fraser BROWN				2	13	6						21	0	21	2	3			16	16
Josh BRUCE		3	6									9	0	13						
Joao CALDEIRA-SANTOS	18											18	35	105	7				35	115
Rory CALLAGHAN									9	3		12	0	12	2				10	10
Davide CAMMARANO							2					2	0	2						
Andrew CAMPBELL							13					13	0	13	4				20	20
Luke CAMPBELL		7		11	3							21	0	113	15				75	301
Thomas CANNON								13				13	0	38						5
Seanan CARBRY					1	11	2					14	0	31	4				20	20
Tiernan CARBRY						3				1		4	0	17						25
Nicholas CARRIGAN							11					11	0	51	1				5	40
Paul CARSON							6					6	0	6						
Ashley CASSANO											9	9	0	9						
Lewis CASSANO											2	2	0	2						
Tobias CHALMERS	7	2	9	1								19	7	19	4				20	20
Alexander CHAMPTALOUP										6	12	18	0	18	1				5	5
Samuel CHAMPTALOUP									11	11		22	0	41	3				15	20
Giles CHISHOLM							3	8				11	0	11						
Marcus CHISHOLM							1	13				14	0	14	1				5	5
Jonathan CLARK			1									1	0	1						
Andrew CONROY			1	2	13	1						17	0	17	9				45	45

	1																			
		Ф	ф	Je	le															
		Brisbane 1st Grade	Brisbane 2nd Grade	Brisbane 3rd Grade	Brisbane 4th Grade	d	dno			ls 1	ts 2									
		1st (	2nd	3rd	4th	Scotne20 Cup	Normanb20 Cup	dn	Premier Colts	Brisbane Colts 1	Brisbane Colts 2		me.	qn		suc		lS		Career Points
	nier	ane	ane	ane	ane	ne2(	nank	W20att Cup	nier	ane	ane		Career Prem	Career Club		Conversions	Penalties	ield Goals	S	er P
Name	Premier	3risb	Brist	Brist	Brist	Scot	Norn	W20	Pren	Brisk	Brist	Total	Sare	are	Tries	Conv	ena	ield	Points	are
Adam CONWAY		ш	12	7	2				_	_		21	0	36	10	)			50	82
Alexander COOK					_					8	10	18	0	18						
Lewis COOK						5						5	0	24						20
Patrick COSTELLO						Ü				12		12	0	25	4				20	45
Tim CRAMP						1						1	0	1						
Jake CRANK		2	21									23	0	65	1				5	25
Samuel CREEDON										1	5	6	0	6	3	1			17	17
Kell CRONIN				2		2		12				16	1	131	4	9	2		44	440
James CROOK									9	6		15	0	15	2	30	8		94	94
Dean CUNNINGHAM		5	12	2								19	0	19	2	- 00			10	10
Shane CUTMORE		13	3	3								19	0	50	6				30	110
Nicholas DANGERFIELD	12	16										28	14	136	6	2	4		46	259
Michael D'ARCY							1	12				13	0	13	,	_	Ė			
James DEANS										5	9	14	0	14	1	8	2		27	27
Nicholas DEANS										5	8	13	0	13	2	Ť			10	10
James DEVER									4	8	Ŭ	12	0	29	8	4			48	118
Josh DIBELLA								14				14	0	14	2				10	10
Mark DIEZMANN							11					11	0	25						10
Jaydon DIXON							8					8	0	8						
Luke DOLLMAN				2								2	0	43						15
Mark DONALDSON	8	15										23	33	138	2				10	130
Stuart DONNELLY											9	9	0	9	1				5	5
Jonathan DOWNING							11					11	0	64	2				10	145
Harry ELLIOTT								11				11	0	11	7				35	35
Thomas ELLIOTT								13				13	0	13	1				5	5
Jonathan ELLIS	17											17	34	73	2				10	40
Lloyd EVANS			5	7								12	0	47						
Jack FAIRWEATHER					11	7						18	0	52						5
Alexander FARQUHAR						1	2	13				16	0	46						
Benjamin FEHERVARY					5		7					12	0	42	2	17			44	123
Liam FERGUSON	12	14										26	60	149	3				15	185
Simon FLEMING						4						4	0	31						
Jarryd FON-LOWE						1	3					4	0	4						
Curtis FRANKS	15											15	15	15	4				20	20
Nicholas FRISBY	1								19			20	1	20	9				45	45
Patrick FRISBY				1	1							2	0	57						80
Brett FROSTICK			1	5	14							20	0	100	5				25	65
Stephen GAGGIN				4	12							16	0	28	1				5	10
Mathew GARLAND	18								3			21	18	21	9	35	3		124	124
Matthew GARRETT				1	2							3	0	20						
Matthew GECK						1		15				16	0	25	1				5	5
Kurt GELSOMINO									20			20	0	20	2				10	10
Mitchell GERAGHTY	1	19	2									22	10	123	7	2	2		45	307
Tim GERBANAS								1				1	0	1						
Brett GILDING								13				13	0	13	6	12	4		66	66
Blake GODDARD											10	10	0	17	1				5	15
Daniel GORMAN	15											15	25	92	1				5	35
Alexander GRACE					9	3						12	0	42						10
Anthony GRAHAM			1	15								16	0	31	4				20	40
Richard GRAHAM								13				13	0	32	1				5	10
Henry HALL									2	3	10	15	0	31	2				10	20
Cameron HARM				16	2							18	0	54	4	15	2		56	146
Rob HARVEY						2		5				7	0	52						

																	l	l	l	ı
		е	qe	ge	ge															
		Brisbane 1st Grade	Brisbane 2nd Grade	Brisbane 3rd Grade	Brisbane 4th Grade	d	Sup			ts 1	ts 2									
		1st (	2nc	3rd	4th	Scotne20 Cup	Normanb20 Cup	dn	Premier Colts	Brisbane Colts 1	Brisbane Colts 2		rem	qnı		suc		sls		Career Points
	nier	ane	oane	oane	oane	ne2	nant	W20att Cup	nier	oane	oane	_	er P	er C		Conversions	Ilties	ield Goals	S	er P
Name	Premier	3risb	Brisl	Bris	Brisl	Scol	Norr	W2C	Prer	Brisł	Brisł	Total	Career Prem	Career Club	Tries	Con	Penalties	-ield	Points	Care
Lachlan HASTINGS										1	8	9	0	9						
Jack HEATHER									3	13	1	17	0	17	1				5	5
Timothy HEENAN				12								12	116	188	2				10	10
Samuel HEINKE									7	9	1	17	0	36	1				5	5
Dylan HEMPEL							4					4	0	17	3				15	65
James HERBERT									21	1		22	0	35	4	2			24	67
Jordan HILL							11					11	0	40						5
Samuel HILL		3	17									20	0	20	4				20	20
Adam HINDS		7	1									8	4	66		5	9		37	286
Brendan HOGAN			4									4	0	8	3				15	30
Bradley HOULIHAN			17	4								21	0	84	4	29	9		105	447
Samuel HOULIHAN									5	13		18	0	42	2	1			12	17
Bruno HUGGILL						4						4	0	4	1				5	5
Matthew HUGGINS		20										20	0	39	1				5	10
Peter HYNES	2											2	4	4	1				5	10
Geoffrey INGRAM	16											16	129	174	1				5	35
David IRVINE					7	3						10	0	10	6				30	30
William JACK							6					6	0	13						5
Brad JARRO				11		1						12	35	123	4				20	252
Julian JEFFERIS				2	12	2						16	0	113	3				15	50
Samuel JEFFERIS					3	6						9	0	66						20
Kieren JOHNSTON									1	10	4	15	0	15						
Luke JOHNSTON		1	12	4		1						18	0	35	2				10	55
Andrew JONES			4	2	6	4	2	1				19	0	19	4				20	20
Angus JONES											10	10	0	10	1				5	5
Kim JONES					6	3						9	0	19	4				20	25
Lloyd JONES					1		5					6	0	68	2				10	130
Oliver JONES				2	12	2						16	0	90	1	7			19	124
Rhys JONES		3	16	1								20	0	63	11				55	329
David JORDAN	1	7	16									24	2	47	1				5	10
Ben KEANE				3	5	5						13	0	13						
Matthew KELLY			3	6	3	3						15	0	15	1				5	5
Angus KENNY										10		10	0	10						
Thomas KENT					15	1						16	0	68	4	1			22	42
Brendan KETTER						1	3	15				19	0	60	3				15	30
Jack KEYS										13	3	16	0	16	1	_	4		39	39
Cameron KING	5	16										21	34	157	3				15	120
Phillip KITE									1			1	0	1						
Sione KITE	11	10										21	11	21	1	5	1		18	18
Visesio KITE	11	10										21	11	21	2				10	10
Peter KUUN						3	11					14	0	35						5
Hunter LANG			7	8	2	1		1				19	0	56	4	1			22	37
Steven LANGEVELD							1	13				14	0	14	2				10	10
Benjamin LAURIE			7		1	6						14	0	31	1				5	15
Christopher LEE						1	2					3	0	57						5
Richard LEE		9	7	5	2							23	0	40	1				5	35
Bryan LIGHTFORD								6				6	0	6						
Dylan LINDSAY									17	1		18	0	37	7				35	55
Eamon LINDSAY						2	8					10	0	33						15
Samuel LITSTER			15	1								16	7	73	1				5	20
Cameron LOCKE						2		9				11	0	68	2				10	60
Joshua LOGAN	12	8	3									23	14	86	6				30	226
James LONG					9	8						17	0	33	4				20	35

	1																			
		le	ade	de	de															
		Brisbane 1st Grade	Brisbane 2nd Grade	Brisbane 3rd Grade	Brisbane 4th Grade	₽	Cup		S	lts 1	Its 2									
		: 1st	e 2n	e 3rc	e 4th	10 CI	b20	Cup	Colt	e Co	e Co		rem	Club		ions	S	als		oint
	Premier	bane	sban	sban	sban	Scotne20 Cup	Normanb20 Cup	W20att Cup	Premier Colts	Brisbane Colts 1	Brisbane Colts 2	al	Career Prem	Career Club	Si	Conversions	Penalties	Field Goals	nts	Career Points
Name	Pre	Bris	Bri	Bri	Bri	Sci	No	W2	Pre	Bri	Bri	Total	Car	Car	Tries	Cor	Per	Fiel	Points	
Kyle LOVI											7	7	0	7	3				15	15
Luke LUBRANO				1								1	0	1						
John LUTWYCHE								10				10	0	29						
Samuel LYONS										1	11	12	0	12	5	1			27	27
Tonga MAAFU									7	4	2	13	0	13	3				15	15
Rory MAGUIRE									1	4		5	0	5						
William MAIR							5					5	0	5	2				10	10
Nicholas MANFIELD						2		14				16	0	52	3	1	2		23	55
Jack MARSHALL									20			20	0	20	5				25	25
Ross MARSHALL				1	1							2	1	89						5
Kris MARTINICK	2											2	2	2						
Samuel MAYNARD								9				9	0	45						5
Phillip MAYZE				1	19	1						21	0	81	2				10	15
Chris MCCLEAN		3	2									5	0	5	1				5	5
Isaac MCCONNELL											7	7	0	7						
Ryan MCDONALD	13	5			2							20	91	116						33
Joshua MCKINNON										13	2	15	0	15	2				10	10
Paul MCMANAWAY				10								10	0	10	2				10	10
Ciaran MCWHIRTER									7	7		14	0	14	6				30	30
Liam MCWHIRTER	4	1	2									7	19	87						65
Anthony MIAN							1					1	0	1						
Steven MILLER	16											16	151	156	3				15	115
Alan MILLS								1				1	0	22						10
Edward MILNER	1	11	6	6								24	1	26	2				10	10
Rhys MOORE		6		1		2						9	0	19	1				5	10
Eddie NANAI		3	5	4	9							21	0	21	16				80	80
Christopher NASIGANIYAVI	8								3			11	8	11	10				50	50
Brett NAYLOR	2											2	22	22						15
Raymond NEILL											9	9	0	9	1				5	5
Timothy NORRIS										7	8	15	0	15	2				10	10
Tom NOTTING										11		11	0	24						
Ryan NUGENT				1	4	2	11					18	0	77	6	1			32	82
Timothy NUGENT											11	11	0	18	1				5	10
Pat O'CONNOR	3	1										4	19	29						
Elliott O'SHEA			1	3	2							6	0	50	2	4			18	40
Dugald PARK						9						9	0	45	1				5	15
James PARK				5	7							12	1	147	1				5	75
James PERRISS								11				11	0	25	2				10	15
Giorgio PHILLIPS									2			2	0	2	1				5	5
William PHILLIPS					7							7	0	64	3				15	90
Simon POOLE	4	1										5	4	23	2				10	70
Andrew POPE			7	11								18	0	75	1				5	137
Angus PORTEOUS			1	9	1			12				23	18	226	3				15	219
Tegh PORTER	8		1	1		2						12	19	52						5
Joel POTTER	1	5	10	1								17	1	94	1				5	55
Andrew POULTON	3	19										22	6	55						5
Joshua PSZCZONKA	8	8					1					17	31	90	3				15	75
David PUGSLEY	1					2	12					14	0	36						
Conor REYNOLDS	1	2	9	4								15	0	45	4				20	65
Matthew RICHARDS				3	15							18	0	75	7	8			51	211
Timothy RICHARDS									21			21	0	43	10				50	95
Byron ROBERTS	11	12										23	108	149	7				35	307
Samuel ROGERS				1	12	2						15	0	101	3				15	90

	1															1	1	1		
		4)	de	e	е															
		3risbane 1st Grade	Brisbane 2nd Grade	Brisbane 3rd Grade	Brisbane 4th Grade		dn			5 1	s 2									
		st G	2nd	3rd (	4th (	Cup	20 C	dr	olts	Colts	Colts		E.	q		SL		S		nts
	er	ne 1	ane.	ane	ane	e20	anb,	II Ci	ier C	ane	ane		r Pre	ر ا		rsio	ies	soal		r Po
	Premier	isba	risba	risba	risba	Scotne20 Cup	Normanb20 Cup	W20att Cup	Premier Colts	Brisbane Colts 1	Brisbane Colts	Total	Career Prem	Career Club	Tries	Conversions	Penalties	Field Goals	Points	Career Points
Name	Д	Br	В	В	В	S	Z	>	Ь		В			_			Ь	Ę.		
Timothy ROGERS	-	- 1	40							4		4	0	23	1	1	_		7	27
Craig ROGERSON	-	1	10									11	0	36	5	17	3		68	207
Patrick ROSTRON	-	10									3	3	7	3	1				_	10
Patrick RYNDERS	5	13	0	- 1								18		56	1				5	10
Thomas RYNDERS	2 17	9	9	1								21 17	44	101 48	9	1	3		21 45	529
Samiuela SATUI	17	2		3	11								0		10				50	140
Stan SATUI Michael SAUNDERS				3	11				15	1		16 16	0	34 20	3				15	80
Michael SCANLAN						2		12	10	-		14	0	25	1				5	20 10
Luke SCHAEFER			9	3		1		12				13	0	13	2				10	10
Isaac SCHEER			7	J						2	5	7	0	22					10	15
Patrick SCHMIDT											9	9	0	9	3				15	15
Rowan SEDGWICK						2		13			7	15	0	167	5				25	108
Patrick SELWOOD								13	1			1	0	18	3				20	25
Benjamin SEXTON				9	2		1	10	-			22	0	107	2	1			12	128
Brendan SEXTON	1	6		7			- '	10				7	117	178	3				15	153
Michael SHALLCROSS	<u> </u>	0							11	12		23	0	23	8				40	40
Robert SHALLCROSS	1			1	5					12		6	0	75	2				10	82
Nathan SHAW	1		1	2	15	1						19	0	58	6				30	75
Timothy SHEPPARD	1	2	2	5	15							9	7	173	2				10	365
Lionel SKIPWITH			13	2								15	0	15	3				15	15
Donovan SLADE	15		1									16	145	195	6	3	2		42	766
Roy SLADE	10		10	3	2							15	0	50	6	9	_		48	121
Sesole SLADE	2	14	2									18	2	86	4				20	147
Patrick SMITH									21			21	1	40	2	38	13		125	209
Sam SMITH				1	9	3						13	0	13	3				15	15
Thomas SMITHERS							4					4	0	37	1				5	30
Timothy SOUTHWOOD									20			20	0	33	2				10	10
Adam STONE					12	4						16	0	16	3				15	15
Raymond STOWERS	14	1										15	14	15	3				15	15
Gerald STREEK											12	12	0	25	1	9	2		29	61
Ryan STRELOW			6		2							8	11	74	7	4	1		46	543
Hugo STRUSS						6	5					11	0	25	1				5	5
Mark SULLIVAN							1					1	0	34						5
James SULLY					6							6	0	55	2	12	1		37	147
Patrick TANCRED										2	12	14	0	14	2				10	10
Taufao TAUFAO						2						2	0	2						
Ryan TAYLOR											1	1	0	15						10
Peter TEWSON		11	12	1								24	0	49	6				30	30
Samuel THOMPSON								9				9	0	37						
James THOMSON			5	4	2	6						17	0	131	2				10	30
Reid THORNTON			6	5	13							24	0	83	8	29	3		107	213
Martin THYGESEN						3						3	0	3						
Eamonn TIERNAN										3	7	10	0	10	1	2	2		15	15
Rory TIMS									2	13	1	16	0	16	5	1			27	27
Lei TOMIKI	5											5	5	5	2				10	10
Mark TOOHEY											11	11	0	11		1			2	2
Alexander TOOLIS									15	4		19	0	19	1				5	5
Danstan TOOLIS									21			21	0	21	8				40	40
Samuel TOOLIS								1				1	0	30						25
Nicholas TREGENZA										1	10	11	0	11	2	1			12	12
Patrick TRUBSHAW				5		7	12					24	0	61	7	9			53	68
Kelevi TUICOLO			2	15								17	0	125	1				5	45

Name	Premier	3risbane 1st Grade	Brisbane 2nd Grade	Brisbane 3rd Grade	Brisbane 4th Grade	Scotne20 Cup	Normanb20 Cup	W20att Cup	Premier Colts	Brisbane Colts 1	Brisbane Colts 2	Total	Sareer Prem	Career Club	Tries	Conversions	Penalties	Field Goals	Points	Career Points
Vilaseri TUICOLO						2						2	0	14						
Elia TUQIRI	8	1										9	24	58		2	3	1	16	147
Joshua TUQIRI									5	8	2	15	0	15						
Uili UILI								1				1	0	1						
Hamilton VAALEPU	2											2	2	2						
Apisai VACALA		2	3	4								9	0	9						
Jack VAN DEN HEUVEL					7	7						14	0	45	1	1			7	23
Alexander WALLACE				2	5	5						12	0	12	6	3	1		39	39
Luca WARFIELD											1	1	0	4						
Shane WARREN						1	8					9	3	100	4	1			22	142
Joey WEBB		5	13	1								19	0	27	2	1			12	36
Ryan WEBSTER								1				1	0	83						5
Mogi WEI		4	10	10	2							26	5	115	9				45	185
Isaac WEIER	4	10										14	4	48	3				15	125
Samuel WEIER			1	2	1							4	9	90	4				20	85
Steven WEST								1				1	0	1						
Joshua WHITING									20			20	0	35	2				10	25
Aaron WIGGAN						3	11					14	0	14	3				15	15
Andrew WILKIE								8				8	0	49						9
Iain WILKIE								5				5	0	49	1				5	19
Matthew WINKLEY		5	16	1								22	1	61	6	2	1		37	156
Todd WINKLEY	1								19			20	1	36	17				85	110
Timothy WRIGLEY		3	12	7	1							23	0	88						40
Cameron YOUNG							2	4				6	0	22		2			4	34
Nicholas ZANGARI	8	15										23	14	81	2	18	6		64	339

#### **Treasurer's Report**

Despite the Club's significant on field successes, 2010 proved to be financially challenging. The year began with a significant working capital shortfall due to overruns from the now complete ground redevelopment project. Medium term funding has been secured to cover that liquidity shortfall. However, our cash-flow problems were exacerbated when the QRU announced that Premier Club grants would be reduced from \$80,000 p.a. to \$50,000 p.a. with immediate effect.

The 2010 financial year produced a **trading loss** of \$ 33,472 (including the non-cash depreciation expense of \$ 43,954).

An overview of club operations indicates that we need to increase player subscriptions. There is now a significant shortfall in revenue generated from player fees and QRU Premier Club grants which we combine to finance those costs which are directly related to putting teams on the field. The out-going committee has recommended increased 2011 subscription fees and it is likely a similar increase in subscriptions will be necessary in 2012. An alternative could be to introduce a more specific user – pays system for various aspects of rugby playing, but the Committee is not attracted to that option for a number of reasons, both practical and philosophical.

Despite the work of many, we have struggled to produce a worthy return from our major functions. Whilst it's difficult to record precise outcomes due to allocation of sponsor product and related arrangements, the combined yield from sponsorship and major functions shows a declining trend that we will need to arrest to remain financially viable. A notable exception has been field marquee hire which proved popular in 2010. Similarly, the rejuvenated golf day and trivia night produced useful returns.

Also on the plus side, a pre-season agreement with Ashgrove GPS Juniors to share Canteen operations significantly streamlined canteen administration for our hard-working personnel. Preliminary figures suggest the concept has been worthwhile, and over time we hope to build on this closer working relationship with the junior club.

We are of course, significantly indebted to all our sponsors without whom the Club could not function in its current format.

Past players and club members increased their financial support during 2010 and we both appreciated and needed all of the \$14,492 raised in 2010 from member subscriptions and donations.

We are conscious of the broader ramifications of the QRU's financial position , but your committee is hopeful that Premier Club funding can at least be maintained at 2010 levels. The grant reduction in 2010 proved challenging . Any further reduction in grant funding would represent a major set-back , particularly as the planned later start to the 2011 grade season will delay receipt of player subscriptions and match day revenue. The period up to April 2011 will again be very tight. Early remittance of player and member subscriptions would assist greatly .

Ironically, the ground redevelopment project has contributed to significantly increased ground maintenance obligations including field aeration and power costs. Our co-tenants share that burden with us but the extra costs add to the revenue base that must be secured each year simply to stay in the game.

The club has been fortunate to possess a broad and loyal supporter base who have been willing to participate in club initiatives as evidenced by the financial support from members this year. Our updated ground facilities also mean we can offer contemporary standard playing conditions to our player base..Our coaching and management team were successful in 2010. Hopefully our network of people and our facilities will stand us in good stead to meet future challenges.

Brian Sully - Treasurer.

# GPS OLD BOYS RUGBY CLUB INC FINANCIAL STATEMENTS FOR THE YEAR ENDED 30 SEPTEMBER 2010

# **TABLE OF CONTENTS**

Profit & Loss

**Balance Sheet** 

Notes to financial Statements

**Members Declaration** 

Independent Audit Report

# GPS OLD BOYS RUGBY UNION CLUB INC. INCOME AND EXPENDITURE STATEMENT FOR THE YEAR ENDED 30 SEPTEMBER 2010

	2010	2009
RETAIL SALES	\$	\$
Bar	239,375.39	128,187.96
Food	45.45	120,107.00
Merchandise	40.40	3,183.65
TOTAL RETAIL SALES	239,420.84	131,371.61
LESS: COST OF GOODS SOLD		
Opening Stock		
Bar	6,705.00	
Merchandise		
Purchases		
Bar	102,702.03	79,391.95
Food	43,627.94	411.82
Merchandise	60.00	30,861.10
Bar Staff & Canteen Management	7,500.00	7,770.00
GPS Juniros - Share of costs	30,000.00	
Game Day - Trading Costs	17,470.94	
Closing Stock		
Bar	(3,420.00)	(6,705.00)
Merchandise		
TOTAL COST OF GOODS SOLD	204,645.91	111,729.87
GROSS PROFIT FROM RETAIL SALES	\$ 34,774.93	\$ 19,641.74

# GPS OLD BOYS RUGBY UNION CLUB INC. INCOME AND EXPENDITURE STATEMENT FOR THE YEAR ENDED 30 SEPTEMBER 2010

	2010	2009
OTHER INCOME	\$	\$
Rugby Revenue		
Subscriptions		
Player	66,296.74	73,235.67
Members	5,727.22	4,581.74
Golden Gallopers	1,272.73	1,309.09
Sponsorship		
Bartercard	18,181.82	23,181.82
Others	47,935.54	63,981.81
Grants		
QRU	50,000.00	92,000.00
Others	6,399.19	138,072.73
Sundry		
Prize Money		227.27
Functions & Fundraising		
Annual Dinner	4,109.10	6,698.76
Auction Proceeds	3,700.00	
Corporate Functions	28,054.59	41,362.24
Donations Received	3,833.23	5,492.00
Game Day Events & Functions	936.36	105.79
Golf Days	5,303.26	4,988.21
Minor Functions	2,139.10	
Raffle Proceeds	3,474.49	4,204.54
Ticket Sales - Rugby Tests, etc		
Team & Club Contributions		
GPS's Juniors	33,310.69	36,224.72
Valleys District Cricket Club	7,629.71	2
Miscellaneous Income		
Facility Hire	17,534.54	1.0
Parking & Admission		
Sundry Income	5,032.07	252.25
Interest Received		56.88
Profit/(Loss) on Sale of Non Current Assets	(186.35)	
Rent Received	10,825.00	11,755.00
TOTAL OTHER INCOME	321,509.03	507,730.52
TOTAL INCOME	\$ 356,283.96	\$ 527,372.26

# GPS OLD BOYS RUGBY UNION CLUB INC. INCOME AND EXPENDITURE STATEMENT FOR THE YEAR ENDED 30 SEPTEMBER 2010

EXPENDITURE   Rugby Expenses   Rugby Expenses   Rugby Expenses   Rugby Expenses   Rugby Expenses   Rugby R		2010	2009
Rughby Expenses	EYPENDITURE	\$	\$
Advertishing			
Affinations Fees - ORU Bad Debts - Player Subs Coaching Expenses	+ · ·	150.00	298.40
Bad Debts - Player Subs   2,498.84		100100	
Coaching Expenses         1,506,62         5,498,64           Equipment & Ground Hire         3,531,07           Fees & Permits         422,73         114,55           Insurance - Players         19,399,79         19,399,79           Justing Pages         5,379,09         5,600,18           Match Day Expenses         11,005,41         29,290,72           Membership Cardis & Assoc Costs         15,005,41         29,290,72           Membership Cardis & Assoc Costs         Medical Supplies         13,005,00         16,207,03           Photographs & Videos         980,00         810,00         810,00           Physiopherapists Fees         18,434,92         17,317,33           Premier Comp Functions         2,995,18         4,500,00           Recruitment Costs         2,995,18         4,500,00           Referements & Sausage Sizzles         915,31         1,638,77         22,124,36           Rent Player Accommodation         16,838,77         22,124,36         3,375,00         8,550,00         4,500,00         4,500,00         4,500,00         4,500,00         4,500,00         4,500,00         4,500,00         4,500,00         5,500,00         4,500,00         4,500,00         4,500,00         4,500,00         5,500,00         4,500,00			
Equipment & Ground Hire   3,531.07   Fees & Permits   3,531.07   Gits   42,273   144.55   1		1.506.82	
Fees & Permits	- ·		
Insurance - Players   18,339.79   19,399.79   19,399.79   Jerseys & Football Clothing   39,103.73   33,032.32   Laundry Expenses   5,379.99   5,600.18   Match Day Expenses   11,905.41   29,290.72   Match Day Expenses   11,905.41   29,290.72   Memberships Cards & Assoc Costs   11,905.41   29,290.72   Memberships K Videos   980.00   810.00   Physiotherapists Fees   18,434.92   17,317.33   Premier Comp Functions   2,095.18   Referee Payments & 2,000.00   Refereshments & 2,000.00   Refereshment for Functions & 2,000.00   Refereshment & 2,000.00	Fees & Permits		
Insurance - Players	Gifts	422.73	
Laundry Expenses 5,379.09 5,600.16 Match Day Expenses 11,905.41 29,290.72 Membership Cards & Assoc Costs 11,905.41 29,290.72 Membership Cards & Assoc Costs 5,705.00 16,927.03 18,000.00 810.00 Physiotherapists Fees 18,434.92 17,317.33 Photiographs & Videos 980.00 810.00 Physiotherapists Fees 18,434.92 17,317.33 Premier Comp Functions Recruitment Costs 2,095.18 (505.00 4,950.00 Refreshments & Sausage Sizzles 915.31 Rent - Player Accommodation 16,638.77 22,124.36 Salaries - Rugby Management Subcontractors 5,705.00 18,550.00 8,550.00 Superannuation - Rugby Management Subcontractors 19,375.00 8,550.00 Superannuation - Rugby Management 19,550.00 8,550.00 8,550.00 Coaches 2,538.01 1,650.82 21,402.50 Superannuation - Rugby Management 2,198.54 1,752.79 Admin & Fund Ralsing Costs 2,198.54 1,752.79 Admin & Fund Ralsing Res 3,353.39 Bark Charges 2,210.39 1,772.06 Bark Charges 2,210.39 1,772.06 Bark Charges 2,210.39 1,772.06 Bark Charges 3,259.00 2,250.00	Insurance - Players	18,339.79	19,399.79
Match Day Expenses         11,905.41         29,290.72           Membership Cards & Assoc Costs         13,705.00         16,927.03           Medical Supplies         13,705.00         810,00           Photographs & Videos         980.00         810,00           Physiotherapists Fees         18,434.92         17,317.33           Premier Comp Functions         2,095.18         -           Recruitment Costs         2,095.18         -           Referee Payments         6,050.00         4,950.00           Referey Accommodation         16,638.77         22,124.36           Salaries - Rugby Management         -         9,375.00         8,500.00           Subcontractora         9,375.00         8,550.00         8,550.00           Strength & Conditioning Coach         9,375.00         8,550.00         8,550.00         18,254.32         21,402.50         2,1402.50         1,650.82         2,1702.50         1,762.79         4,500.00         8,550.00         1,650.82         1,762.79         1,762.79         4,500.00         8,550.00         1,650.82         1,762.79         1,762.79         1,762.79         1,762.79         1,762.79         1,762.79         1,762.79         1,762.79         1,772.70         1,772.70         1,772.70         1,772.70<	Jerseys & Football Clothing	39,103.13	33,032.32
Membership Cards & Assoc Costs         13,705.00         16,927.03           Medical Supplies         13,705.00         16,927.03           Pholographs & Videos         980.00         810.00           Physiotherapists Fees         18,434.92         17,317.33           Premier Comp Functions         2,095.18         -           Referee Payments         6,050.00         4,550.00           Referee Payments         6,050.00         4,550.00           Referee Payments         6,050.00         15,31           Rent - Player Accommodation         16,638.77         22,124.36           Salaries - Rugby Management         -         4,500.00           Strength & Conditioning Coach         9,375.00         8,550.00           Coaches         18,254.32         21,402.50           Superannuation - Rugby Management         17,253.20         1,550.00           Training & Equipment Costs         2,538.01         1,650.82           Trophies         2,198.54         1,752.79           Admin & Fund Raising Costs         2,198.54         1,752.79           Admin & Fund Raising Costs         947.50         978.80           Bank Charges         947.50         978.80           Bank Charges         947.50         978.80<	Laundry Expenses	5,379.09	5,600.18
Medical Supplies         13,705.00         16,927.03           Photographs & Videos         980.00         810.00           Physiotherapists Fees         18,434.92         17,317.33           Premier Comp Functions         2,095.18         -           Reference Payments         6,050.00         4,950.00           Refreshments & Sausage Sizzles         915.31           Rent - Player Accommodation         16,638.77         22,124.36           Salaries - Rugby Management         3,254.32         21,402.50           Subcontractors         4,500.00         6,550.00           Coaches         18,254.32         21,402.50           Suparannuation - Rugby Management         1,752.79         4,500.00           Cacaches         2,538.01         1,650.82           Suparannuation - Rugby Management         1,752.79         4,752.79           Admin & Fund Raising Costs         2,198.54         1,752.79           Admin & Fund Raising Costs         2,198.54         1,752.79           Admin & Fund Raising Costs         947.50         978.80           Bark Charge         947.50         978.80           Bark Charge         947.50         978.80           Bark Charge Robotism         1,279.54         8,259.88		11,905.41	29,290.72
Photographs & Videos   980.00   810.00   Physiotherapits Fees   18,434.92   17,317.33   18,500.00   18,500.00   18,500.00   18,530.00			
Physiotherapists Fees   18,434,92   17,317,33   Premier Comp Functions   2,095,18   3.00		13,705.00	16,927.03
Premier Comp Functions   Recruitment Costs   Referee Payments   6,050.00   4,950.00   8,667.00   8,665.00   4,950.00   8,666.00   8,665.00   4,950.00   8,666.00   8,650.00   8,650.00   8,666.00   8,650.00	÷ .		810.00
Recultment Costs         2,095.18         4,950.00         4,950.00         1,950.00         1,950.00         1,950.10         1,953.11         Refireshments & Sausage Sizzies         915.31         16,638.77         22,124.36         1,821.37         22,124.36         1,821.37         22,124.36         1,821.37         22,124.36         1,821.37         22,124.36         1,820.00         1,820.00         1,850.00         3,550.00         3,550.00         6,550.00         0.550.00         0.550.00         1,850.82         21,402.50         3,550.00         0.550.00 <td></td> <td>18,434.92</td> <td>17,317.33</td>		18,434.92	17,317.33
Referee Payments			
Refreshments & Sausage Sizzles Rent - Player Accommodation Rent - Player Accommodation Rent - Player Accommodation Salaries - Rubyby Management Subcontractors Football Consultant Manager Football Consultant Manager Strength & Conditioning Coach Coaches Superannuation - Rugby Management Training & Equipment Costs Trophies Requipment Costs Trophies Recurrent Accounting Fees Recurrent Accounting Fees Recurrent Advertising & Promotion Audit Fees Bank Charges B			
Rent - Player Accommodation         16,638.77         22,124.36           Salaries - Rugby Management			
Salaries - Rugby Management Subcontractors Football Consultant Manager Football Consultant Manager Strength & Conditioning Coach Strength & Conditioning Coach Coaches Superannuation - Rugby Management Training & Equipment Costs Trophies Advertising & Promotion Audit Fees Advertising & Promotion Audit Fees Bank Charges Bank Charges Bark Charges Bark Charges Bark Charges Bark Charges Bark Charges Trophies T			
Subcontractors   Football Consultant Manager   \$1,500.00		16,638.77	
Football Consultant Manager   3,500.00			
Strength & Conditioning Coach         9,375.00         8,550.00           Coaches         18,254.32         21,402.50           Superannuation - Rugby Management			4 500 00
Coaches         18,254.32         21,402.50           Superannuation - Rugby Management		0.275.00	
Superannuation - Rugby Management   Training & Equipment Costs   2,538.01   1,650.82   1,752.79   1,752.79   1,752.79   1,752.79   1,752.79   1,752.79   1,752.79   1,752.79   1,752.79   1,752.79   1,752.79   1,752.79   1,752.79   1,752.79   1,752.79   1,752.79   1,752.79   1,752.70   1,752.79   1,752.70			
Training & Equipment Costs         2,538.01         1,650.82           Trophies         2,198.54         1,752.79           Admin & Fund Raising Costs			
Trophles         2,198.54         1,752.79           Admin & Fund Raising Costs         -         -           Accounting Fees         -         -           Advertising & Promotion         -         -           Audit Fees         947.50         978.80           Bank Charges         2,210.39         1,772.08           Bartecrard Fees         1,878.58         3,538.39           Borrowing Costs Written Off         -         -           Cleaning & Rubbish Removal         7,209.54         8,259.88           Clubbouse Supplies         72.50         -           Computer Maintenance & Support         1,098.14         -           Depreciation         43,768.00         28,354.00           Donations         -         2,000.00           Electricity & Gas         17,499.86         12,863.92           Entertainment for Functions         -         640.00           Fees & Permits         1,233.00         585.00           Freight & Couriers         -         640.00           Freight & Couriers         -         (0.38)           Function & Events - Admin         -         (0.38)           Insurance - General Equipment         520.21         487.42 <tr< td=""><td></td><td></td><td></td></tr<>			
Admin & Fund Raising Costs			
Accounting Fees Advertising & Promotion Audit Fees		2,100.04	1,102.10
Audit Fees 947.50 978.80 Bank Charges 2,210.39 1,772.06 Bartercard Fees 1,878.58 3,538.39 Borrowing Costs Written Off			
Bank Charges         2,210,39         1,772.06           Bartercard Fees         1,878.58         3,538.39           Borrowing Costs Written Off	Advertising & Promotion	-	
Bartercard Fees 1,878.58 3,538.39 Borrowing Costs Written Off Cleaning & Rubbish Removal 7,209.54 8,259.88 Clubhouse Supplies 72.50	Audit Fees	947.50	978.80
Bartercard Fees   1,878.58   3,538.39     Borrowing Costs Written Off	Bank Charges		
Cleaning & Rubbish Removal         7,209.54         8,259.88           Clubhouse Supplies         72.50         -           Computer Maintenance & Support         -         1,098.14           Depreciation         43,768.00         28,354.00           Donations         -         2,000.00           Electricity & Gas         17,499.86         12,863.92           Entertainment for Functions         -         640.00           Fees & Permits         1,233.00         585.00           Freight & Couriers         -         -           Function & Events - Admin         -         (0.38)           Insurance - General         -         -           Interest Paid         2,714.01         -           Minor Office/General Equipment         520.21         487.42           Postage, Printing & Stationery         4,483.34         2,968.99           Professional Fees         -         -           Purchases for Functions         51,381.32         39,759.00           Rates & Taxes         4,264.55         2,960.55           Rent - Ground Lease         1,558.05         1,528.54           Repairs & Maintenance         9,141.91         2,210.68           Salaries - Administration <td< td=""><td>Bartercard Fees</td><td>1,878.58</td><td></td></td<>	Bartercard Fees	1,878.58	
Clubhouse Supplies         72.50           Computer Maintenance & Support         1,098.14           Depreciation         43,768.00         28,354.00           Donations         17,499.86         12,863.92           Entertainment for Functions         -         640.00           Fees & Permits         1,233.00         585.00           Freight & Couriers         -         (0.38)           Function & Events - Admin         -         (0.38)           Insurance - General         -         4,400           Interest Paid         2,714.01         -           Minor Office/General Equipment         520.21         487.42           Postage, Printing & Stationery         4,483.34         2,968.99           Professional Fees         -         1,558.05         1,528.54           Purchases for Functions         51,381.32         39,759.00         39,759.00           Rates & Taxes         4,246.45         2,960.55         2,960.55         1,528.54           Repairs & Maintenance         1,558.05         1,528.54           Repairs & Maintenance         4,976.85         3,929.37           Grounds         9,141.91         2,210.68           Salaries - Administration         39,999.96         40,09	Borrowing Costs Written Off		
Computer Maintenance & Support         1,098.14           Depreciation         43,768.00         28,354.00           Donations         2,000.00           Electricity & Gas         17,499.86         12,863.92           Entertainment for Functions         640.00           Fees & Permits         1,233.00         585.00           Freight & Couriers         -         (0.38)           Function & Events - Admin         -         (0.38)           Insurance - General         -         (0.38)           Interest Paid         2,714.01         -           Minor Office/General Equipment         520.21         487.42           Postage, Printing & Stationery         4,483.34         2,968.99           Professional Fees         -         -           Purchases for Functions         51,381.32         39,759.00           Rates & Taxes         4,246.45         2,960.55           Rent - Ground Lease         1,558.05         1,528.54           Repairs & Maintenance         1,558.05         1,528.54           Repairs & Maintenance         9,141.91         2,210.68           Salaries - Administration         39,999.96         40,097.90           Salaries - LSL Provision         667.00         667.00 <td>Cleaning &amp; Rubbish Removal</td> <td>7,209.54</td> <td>8,259.88</td>	Cleaning & Rubbish Removal	7,209.54	8,259.88
Depreciation         43,768.00         28,354.00           Donations         2,000.00           Electricity & Gas         17,499.86         12,863.92           Entertainment for Functions         -         640.00           Fees & Permits         1,233.00         585.00           Freight & Couriers         -         (0.38)           Function & Events - Admin         -         (0.38)           Insurance - General         -         (0.38)           Insurance - General Equipment         520.21         487.42           Postage, Printing & Stationery         4,483.34         2,968.99           Professional Fees         -         1,581.32         39,759.00           Rates & Taxes         4,246.45         2,960.55         2,960.55           Rent - Ground Lease         1,558.05         1,528.54           Repairs & Maintenance         -         15,802.74         12,548.61           General         9,411.91         2,210.68           Salaries - Administration         39,999.96         40,097.90           Salaries - LSL Provision         667.00         667.00		72,50	
Donations   2,000.00			1,098.14
Electricity & Gas 17,499.86 12,863.92 Entertainment for Functions Equipment Hire for Functions Fees & Permits 1,233.00 585.00 Freight & Couriers Freight & Couriers Function & Events - Admin (0.38) Insurance - General Interest Paid 2,714.01 Minor Office/General Equipment 520.21 487.42 Postage, Printing & Stationery 4,483.34 2,968.99 Professional Fees Purchases for Functions 51,381.32 39,759.00 Rates & Taxes 4,246.45 2,960.55 Rent - Ground Lease 1,558.05 1,528.54 Repairs & Maintenance Buildings 4,976.85 3,929.37 Grounds 5,941.91 2,210.68 Salaries - Administration 39,999.96 40,097.90 Salaries - LSL Provision 667.00 Security		43,768.00	28,354.00
Entertainment for Functions  Equipment Hire for Functions  Equipment Hire for Functions  Fees & Permits  1,233.00 585.00  Freight & Couriers  Function & Events - Admin Insurance - General Interest Paid  Minor Office/General Equipment  Minor Office/General Equipment  Professional Fees  Purchases for Functions  Rates & Taxes  Repairs & Maintenance  Buildings  General  Salaries - Administration  Salaries - Administration  Salaries - LSL Provision  667.00  667.00  667.00  667.00			2,000.00
Equipment Hire for Functions       640.00         Fees & Permits       1,233.00       585.00         Freight & Couriers       -       (0.38)         Function & Events - Admin       -       (0.38)         Insurance - General       -       -         Interest Paid       2,714.01       -         Minor Office/General Equipment       520.21       487.42         Postage, Printing & Stationery       4,483.34       2,968.99         Professional Fees       -       -         Purchases for Functions       51,381.32       39,759.00         Rates & Taxes       4,246.45       2,960.55         Rent - Ground Lease       1,558.05       1,528.54         Repairs & Maintenance       -       4,976.85       3,929.37         Grounds       4,976.85       3,929.37       12,548.61       3,602.74       12,548.61         General       9,141.91       2,210.68       38       53laries - Administration       39,999.96       40,097.90         Salaries - LSL Provision       667.00       667.00       667.00		17,499.86	
Fees & Permits         1,233.00         585.00           Freight & Couriers         (0.38)           Function & Events - Admin         (0.38)           Insurance - General         2,714.01           Interest Paid         2,714.01           Minor Office/General Equipment         520.21         487.42           Postage, Printing & Stationery         4,483.34         2,968.99           Professional Fees         9         2,714.01         2,960.95           Purchases for Functions         51,381.32         39,759.00         39,759.00           Rates & Taxes         4,246.45         2,960.55         2,960.55           Rent - Ground Lease         1,558.05         1,528.54           Repairs & Maintenance         15,802.74         12,548.61           General         9,741.91         2,210.68           Salaries - Administration         39,999.96         40,097.90           Salaries - LSL Provision         667.00         667.00			
Freight & Couriers			
Function & Events - Admin (0.38) Insurance - General Interest Paid 2,714.01 487.42 Postage, Printing & Stationery 4,483.34 2,968.99 Professional Fees Purchases for Functions 51,381.32 39,759.00 Rates & Taxes 4,246.45 2,960.55 Rent - Ground Lease 1,558.05 1,528.54 Repairs & Maintenance Buildings 4,976.85 3,929.37 Grounds 15,802.74 12,548.61 General 9,141.91 2,210.68 Salaries - Administration 39,999.96 40,097.90 Salaries - LSL Provision 667.00		,,,,,,,,,,,,,,,,,,,,,,,,,,,,,,,,,,,,,,,	
Insurance - General Interest Paid 2,714.01 Minor Office/General Equipment 520.21 487.42 Postage, Printing & Stationery 4,483.34 2,968.99 Professional Fees Purchases for Functions 51,381.32 39,759.00 Rates & Taxes 4,246.45 2,960.55 Rent - Ground Lease 1,558.05 1,528.54 Repairs & Maintenance Buildings 4,976.85 3,929.37 Grounds 15,802.74 12,548.61 General 9,141.91 2,210.68 Salaries - Administration 39,999.96 40,097.90 Salaries - LSL Provision 667.00 Security			
Interest Paid 2,714.01  Minor Office/General Equipment 520.21 487.42  Postage, Printing & Stationery 4,483.34 2,968.99  Professional Fees  Purchases for Functions 51,381.32 39,759.00  Rates & Taxes 4,246.45 2,960.55  Rent - Ground Lease 1,558.05 1,528.54  Repairs & Maintenance 8  Buildings 4,976.85 3,929.37  Grounds 4,976.85 3,929.37  Grounds 9,141.91 2,210.68  Salaries - Administration 39,999.96 40,097.90  Salaries - LSL Provision 667.00	The state of the s	•	4
Minor Office/General Equipment 520.21 487.42 Postage, Printing & Stationery 4,483.34 2,968.99 Professional Fees Purchases for Functions 51,381.32 39,759.00 Rates & Taxes 4,246.45 2,960.55 Rent - Ground Lease 1,558.05 1,528.54 Repairs & Maintenance Buildings 4,976.85 3,929.37 Grounds 15,802.74 12,548.61 General 9,141.91 2,210.68 Salaries - Administration 39,999.96 40,097.90 Salaries - LSL Provision 667.00		3 714 01	
Postage, Printing & Stationery         4,483.34         2,968.99           Professional Fees         39,759.00           Purchases for Functions         51,381.32         39,759.00           Rates & Taxes         4,246.45         2,960.55           Rent - Ground Lease         1,558.05         1,528.54           Repairs & Maintenance         8uildings         4,976.85         3,929.37           Grounds         15,802.74         12,548.61         9,414.91         2,210.68           Salaries - Administration         39,999.96         40,097.90         Salaries - LSL Provision         667.00         667.00           Security         50.00         667.00         667.00         667.00         667.00			487.42
Professional Fees         39,759.00           Purchases for Functions         51,381.32         39,759.00           Rates & Taxes         4,246.45         2,960.55           Rent - Ground Lease         1,558.05         1,528.54           Repairs & Maintenance         8uildings         4,976.85         3,929.37           Grounds         15,802.74         12,548.61           General         9,141.91         2,210.68           Salaries - Administration         39,999.96         40,097.90           Salaries - LSL Provision         667.00         667.00			
Rates & Taxes       4,246.45       2,960.55         Rent - Ground Lease       1,558.05       1,528.54         Repairs & Maintenance       4,976.85       3,929.37         Buildings       4,976.85       3,929.37         Grounds       15,802.74       12,548.61         General       9,141.91       2,210.68         Salaries - Administration       39,999.96       40,097.90         Salaries - LSL Provision       667.00       667.00         Security		4,100.01	2,000.00
Rates & Taxes       4,246.45       2,960.55         Rent - Ground Lease       1,558.05       1,528.54         Repairs & Maintenance       4,976.85       3,929.37         Grounds       15,802.74       12,548.61         General       9,141.91       2,210.68         Salaries - Administration       39,999.96       40,097.90         Salaries - LSL Provision       687.00       667.00         Security	Purchases for Functions	51.381.32	39.759.00
Rent - Ground Lease     1,558.05     1,528.54       Repairs & Maintenance     4,976.85     3,929.37       Buildings     15,802.74     12,548.61       General     9,141.91     2,210.68       Salaries - Administration     39,999.96     40,097.90       Salaries - LSL Provision     667.00     667.00       Security	Rates & Taxes		
Repairs & Maintenance         4,976.85         3,929.37           Buildings         4,976.85         3,929.37           Grounds         15,802.74         12,548.61           General         9,141.91         2,210.68           Salaries - Administration         39,999.96         40,097.90           Salaries - LSL Provision         667.00         667.00	Rent - Ground Lease		
Grounds         15,802,74         12,548,61           General         9,141.91         2,210.68           Salaries - Administration         39,999.96         40,097.90           Salaries - LSL Provision         667.00         667.00           Security	Repairs & Maintenance		-300000
Grounds         15,802.74         12,548.61           General         9,141.91         2,210.68           Salaries - Administration         39,999.96         40,097.90           Salaries - LSL Provision         687.00         667.00           Security	Buildings	4,976.85	3,929.37
General         9,141.91         2,210.68           Salaries - Administration         39,999.96         40,097.90           Salaries - LSL Provision         667.00         667.00           Security	Grounds		
Salaries - Administration         39,999.96         40,097.90           Salaries - LSL Provision         667.00         667.00           Security         -         -	General		
Security		39,999.96	40,097.90
Ctoff American		667.00	667.00
Staff Amenities		-	
	Staff Amenities		

The accompanying notes form part of this financial report

# GPS OLD BOYS RUGBY UNION CLUB INC. INCOME AND EXPENDITURE STATEMENT FOR THE YEAR ENDED 30 SEPTEMBER 2010

	2010 \$	2009 \$
Subscriptions	81.91	400.00
Sundry Expenses	272.73	2,275.68
Superannuation - Admin	3,599.92	3,914.42
Telephone		
Phone, Fax, Mobiles	5,594.16	4,893.27
Internet	1,029.45	1,030.53
Website Development		
WorkCover	904.32	639.40
TOTAL EXPENSES	389,756.77	379,306.89
NET PROFIT	\$ (33,472.81)	\$ 148,065.37

#### GPS OLD BOYS RUGBY UNION CLUB INC. BALANCE SHEET AS AT 30 SEPTEMBER 2010

	2010	2009
	\$	\$
ASSETS		
Current Assets Cash		
Cash at Bank - Trading A/c Bank of Qld	30,442.23	35,711.80
Casyh at Bank - Canteen A/c Bank of Qld	21,759.04	0.00
BQL Business WebSaver Account	1,118.54	1,118.54
Petty Cash	0.00	0.00
Total Cash Other Current Assets	53,319.81	36,630.34
Trade Debtors	0.00	0.00
Sundry Debtors	15,946.14	0.00
Sponsorship in Advance	0.00	0.00
Bartercard	5,693.78	14,487.53
VDCC - Cont to Ground Upgrade Ground Debtors	0.00	0.00
Electricity Deposits	740.00	0.00 740.00
Prepaid Borrowing Expenses	0.00	0.00
Inventory on Hand - Drinks	3,420.00	6,705.00
Inventory on Hand - Merchandise	0.00	0.00
Total Current Assets Non-Current Assets	79,119.73	58,762.87
Property, Plant & Equipment		
Buildings - at Cost	108,069.49	108,069.49
Building & Ground Improvements	537,484.10	536,884.19
Accumulated Depreciation	(52,828.00)	(21,219.85)
Ground Equipment - at Cost Accumulated Depreciation	123,957.10	123,955.54
Rugby Equipment - at Cost	(35,942.00) 25,318.10	(28,605.94) 25,317.95
Accumulated Depreciation	(8,082.00)	(6,607.72)
Furniture & Fittings - at Cost	39,928.10	39,474.90
Accumulated Depreciation	(4,857.00)	(3,627.59)
Computers & Software - at Cost Accumulated Depreciation	13,622.00	13,621.73
General Plant & Equipment	(7,609.00) 8,423.00	(7,065.04)
Accumulated Depreciation	(2,631.00)	8,422.73 (1,273.30)
Total Property, Plant & Equipment	744,852.89	787,347.09
Other Non-Current Assets		
Trophies - At Cost Total Other Non-Current Assets	1,034.69	1,034.69
TOTAL ASSETS	1,034.69 825,007.31	1,034.69 847,144.65
	023,007.31	047,144.03
LIABILITIES		
Current Liabilities		
Trade Creditors	0.00	0.00
Sundry Creditors	26,165.86	96,319.72
Tour Funds	27,280.00	0,00
GPS Rugby Ball	4,430.64	0.00
Income Received in Advance Superannuation Accrual	0.00 1,730.76	0.00 1,551.84
BAS Liabilities	1,130.70	1,001.04
GST Collected	22,231.50	12,587.05
GST Paid	(22,217.69)	(20,322.40)
PAYG Withholding Accrued Total Current Liabilities	1,418.12	342.23
Non-Current Liabilities	61,039.19	90,478.44
Loan - WRS Qld Pty Lld (KooGa)	0.00	0.00
Loan - QRU Interest Free	64,285.73	75,000.01
Loan - GPS Junior	0.00	(822.00)
Invested - BRS	50,000.00	0.00
Provision - Long Service Leave Total Non-Current Liabilities	8,876.54 123,162.27	8,209.54 82,387.55
Total Liabilities	184,201.46	172,865.99
NET ASSETS	\$ 640,805.85	\$ 674,278.66
MEMBERS EQUITY		
Members Funds	600.00	600.00
Retained Earnings Current Earnings	673,678.66 (33,472.81)	525,613.29 148,065.37
TOTAL MEMBERS EQUITY	\$ 640,805.85	\$ 674,278.66
	4 410/045.00	5 51-1,27 51-50

5

#### GPS OLD BOYS RUGBY UNION CLUB INC. INDEPENDENT AUDIT REPORT TO THE MEMBERS OF GPS OLD BOYS RUGBY UNION CLUB INC.

#### NOTE 1: Statement of Significant Accounting Policies

This financial report is a special purpose financial report prepared in order to satisfy the financial reporting requirements of the Associations Incorporation Act Queensland. The committee has determined that the association is not a reporting entity.

The financial report has been prepared in accordance with the requirements of the Associations Incorporation Act Queensland and the following Australian Accounting Standards:

- AAS 3 Accounting for Income Tax
- AAS 5 Materiality
  AAS 8 Events Occurring After Reporting Date
- AAS 17 Accounting for Leases

No other applicable Accounting Standards, Urgent Issues Group Consensus Views or other authoritative pronouncements of the Australian Accounting Standards Board have been applied.

The financial report is prepared, on a cash basis whereby items are brought into account as money is paid or received, from the records of the association.

The following material accounting policies, which are consistent with the previous period unless otherwise stated, have been adopted in the preparation of this financial report.

#### (a) **Fixed Assets**

Leasehold improvements and office equipment are carried at cost less, where applicable, any accumulated depreciation.

The depreciable amount of all fixed assets are depreciated over the useful lives of the assets to the association commencing from the time the asset is held ready for use. Leasehold improvements are amortised over the shorter of either the unexpired period of the lease or the estimated useful lives of the improvements.

# GPS OLD BOYS RUGBY UNION CLUB INC. INDEPENDENT AUDIT REPORT TO THE MEMBERS OF GPS OLD BOYS RUGBY UNION CLUB INC.

The committee has determined that the association is not a reporting entity and that this special purpose financial report should be prepared in accordance with the accounting policies outlined in Note 1 to the financial statements.

In the opinion of the committee the financial report as set out on pages 1 to 5:

- Presents fairly the financial position of GPS Old Boys Rugby Union Club Inc. as at 30 September 2010 and its performance for the year ended on that date.
- At the date of this statement, there are reasonable grounds to believe that GPS Old Boys Rugby Union Club Inc. will be able to pay its debts as and when they fall due.

President All President

Treasurer

Dated this 19th day of Movember 2010.

7

# GPS OLD BOYS RUGBY UNION CLUB INC. INDEPENDENT AUDIT REPORT TO THE MEMBERS OF GPS OLD BOYS RUGBY UNION CLUB INC.

#### Scope

We have audited the financial report, being a special purpose financial report, of GPS Old Boys Rugby Union Club Inc. for the year ended 30 September 2010 as set out on pages 1 to 5. The committee is responsible for the financial report and has determined that the accounting policies used and described in Note 1 to the financial statements which form part of the financial report, are appropriate to meet the requirements of the Associations Incorporation Act Queensland and are appropriate to meet the needs of the members. We have conducted an independent audit of this financial report in order to express an opinion on it to the members of GPS Old Boys Rugby Union Club Inc. No opinion is expressed as to whether the accounting policies used are appropriate to the needs of the members.

The financial report has been prepared for the purpose of fulfilling the requirements of the Associations Incorporation Act Queensland. We disclaim any assumption of responsibility for any reliance on this report or on the financial report to which it relates to any person other than the members, or for any purpose other than that for which it was prepared.

Our audit has been conducted in accordance with Australian Auditing Standards. Our procedures included examination, on a test basis, of evidence supporting the amounts and other disclosures in the financial report and the evaluation of significant accounting estimates. These procedures have been undertaken to form an opinion whether, in all material respects, the financial report is presented fairly in accordance with the accounting policies described in Note 1 so as to present a view which is consistent with our understanding of the Association's financial position, and performance as represented by the results of its operations and its cash flows. These policies do not require the application of all Accounting Standards and other mandatory professional reporting requirements in Australia.

The audit opinion expressed in this report has been formed on the above basis.

#### **Audit Opinion**

In our opinion, the financial report presents fairly subject to the following qualification in accordance with the accounting policies described in Note 1 to the financial statements, the financial position of GPS Old Boys Rugby Union Club Inc. as at 30 September 2010 and the results of its operations for the year then ended.

Due to the nature of the income of GPS Old Boys Rugby Union Club Inc. and the limited resources available to the association to implement adequate internal controls over areas such as cash income it is impracticable to verify that all funds due to the Association were received however we have no reason to believe that all monies of the Association were not received and banked.

ERIC C. BUTLER & CO.

John Amos

Chartered Accountant and Registered Auditor

19 November 2010

4/18 Kilroe Street Milton Qld 4064